

A strong bank for a sustainable world

2023 Results

Excellent performance with Balance sheet further strengthened in Q4

Well-diversified business model, ready to leverage on our leadership in Wealth Management, Protection & Advisory



February 6, 2024

Best-ever year with €7.7bn Net income

€7.7bn FY23 Net income (+76% vs FY22⁽¹⁾), the best year ever (€7.9bn when excluding the final Resolution Fund contribution)

€1.6bn Net income in Q4 (+49% vs 4Q22⁽¹⁾), the best Q4 ever, while strengthening the Balance sheet

€5.4bn cash dividends for 2023, equal to a 70% of cash payout ratio⁽²⁾ and 12% dividend yield⁽³⁾

Buyback equivalent to ~55bps of CET1 ratio intended to be launched in June 2024⁽⁴⁾

Best-ever year for Operating income (+17% vs FY22⁽¹⁾), Operating margin (+31% vs FY22⁽¹⁾) and Gross income (+65% vs FY22⁽¹⁾)

Q4 the best quarter ever for Operating income, with further growth in Net interest income (+4.8% vs 3Q23)

Lowest-ever Cost/Income ratio (45.1%)

€102bn increase in Customer financial assets in 2023, reaching €1.3 trillion

Lowest-ever NPL inflow with further increase in NPL coverage ratio

Lowest-ever NPL stock and ratio (net NPL ratio at 0.9%⁽⁵⁾) with €0.6bn gross NPL stock reduction in Q4

Fully phased-in Common Equity ratio up at 13.7% (13.2% taking into account ~55bps buyback impact⁽⁶⁾)

World-class position in Social Impact further strengthened with ~€1.5bn contribution⁽⁷⁾ (€0.3bn already deployed) and ~1,000 dedicated People

Well-diversified business model and sustainable strong value creation and distribution, ready to leverage on our leadership in Wealth Management, Protection & Advisory

(1) Restated for the adoption of IFRS 17 and IFRS 9 by the Group's insurance companies

- (2) As envisaged in the 2022-2025 Business Plan. €2.6bn paid as an interim dividend on 22.11.23
- (3) Based on ISP average share price in 2023. Subject to shareholders' approval

(4) Subject to ECB and shareholders' approvals

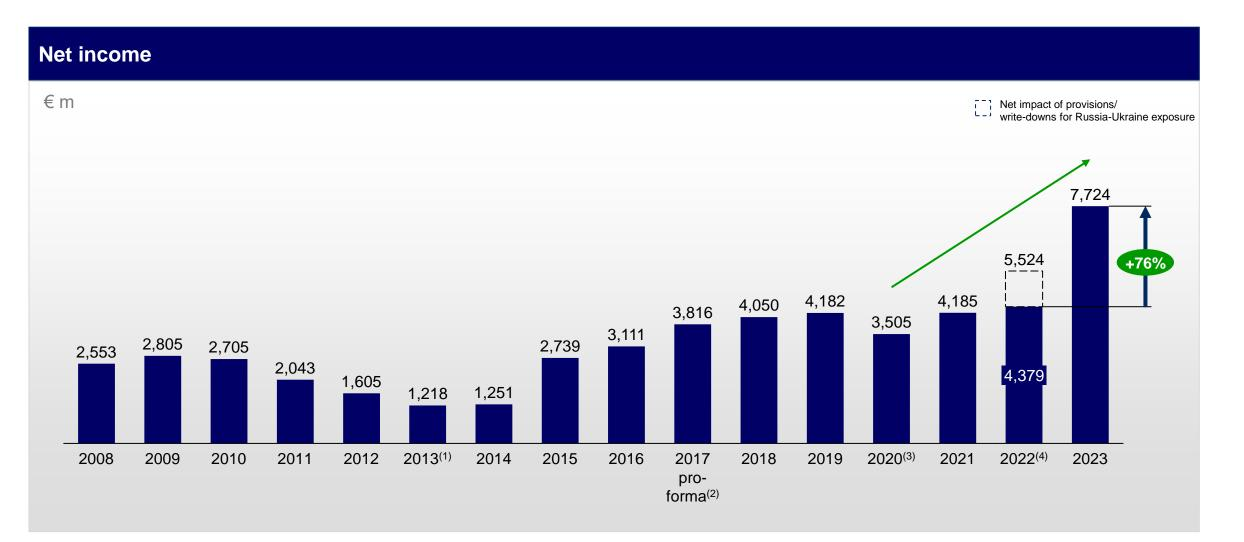
(5) According to EBA definition

(6) Intended to be launched in June 2024. Subject to ECB and shareholders' approvals

(7) Over the 2023-2027 period. Italian perimeter. As a cost for the Bank (including ~€0.5bn structure costs related to the ~1,000 People dedicated to sustain the initiatives/projects), already taken into account in the 2024-2025 guidance



The best Net income ever



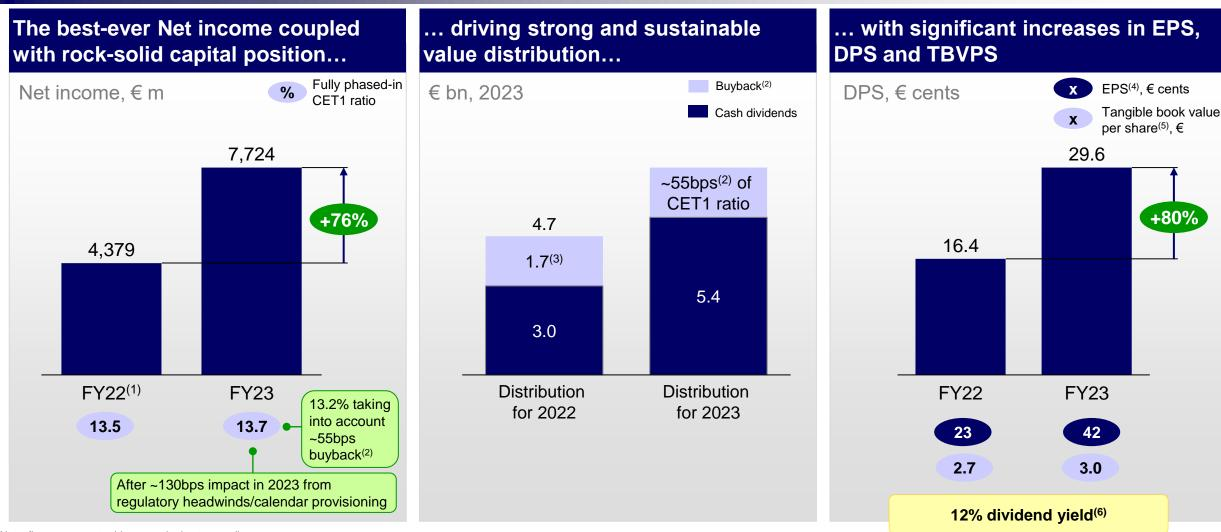
(1) Excluding goodwill and intangible assets impairment

(2) Management data including the contribution of the two former Venetian banks - excluding public cash contribution - and the Morval Group consolidation

(3) Excluding accounting effects from the combination with UBI Banca and goodwill impairment

(4) Restated for the adoption of IFRS 17 and IFRS 9 by the Group's insurance companies

Strong and sustainable value creation and distribution



Note: figures may not add up exactly due to rounding

- (1) Restated for the adoption of IFRS 17 and IFRS 9 by the Group's insurance companies
- (2) Intended to be launched in June 2024. Subject to ECB and shareholders' approvals
- (3) Tranche executed in 2023
- (4) Based on ISP average annual number of shares
- (5) Excluding AT1, TBVPS equal to €2.4 in 2022 and €2.5 in 2023

(6) Based on ISP average share price in 2023. Subject to shareholders' approval

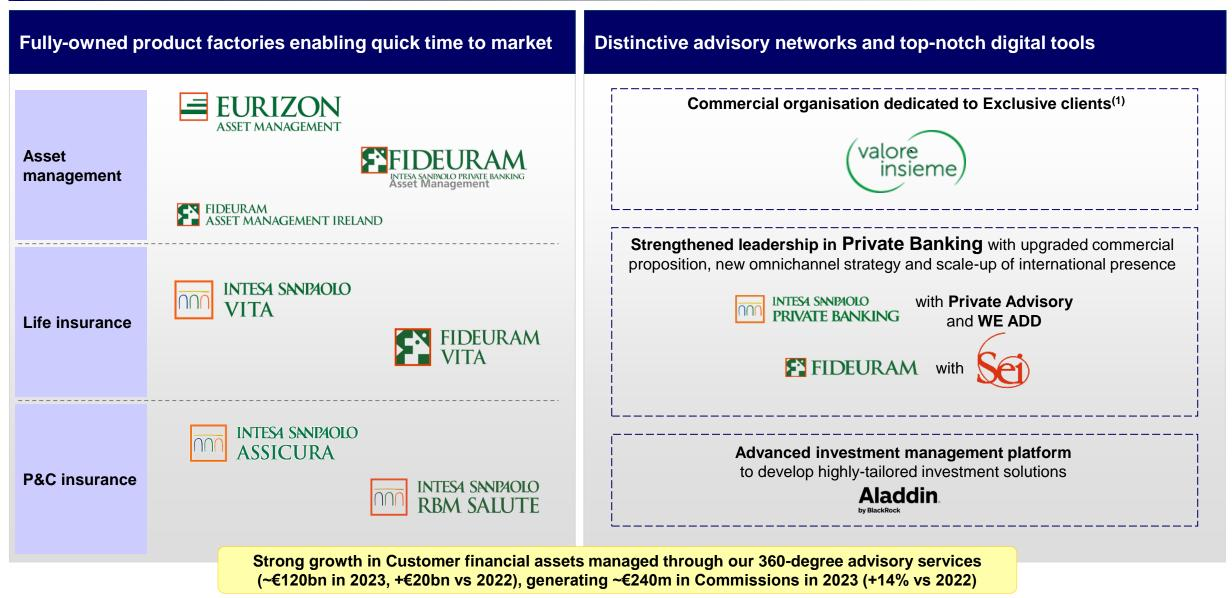
2023 results above 2022-2025 Business Plan targets

	2023 results	2022-2025 Business Plan targets	
2023 Net income	€7.7bn	€6.5bn Business Plan target for 2025	√
Cash payout ratio	70% €5.4bn cash dividends ⁽¹⁾ for 2023	70% 2022-2025	V
Buyback	~55bps buyback intended to be launched in June 2024 ⁽²⁾ on top of €3.4bn already distributed in 2022-2023. Any additional distribution to be evaluated year-by-year	€3.4bn in 2022 with any additional distribution to be evaluated year-by-year	V
	14.5% taking into account ~55bps buyback ⁽²⁾ 13.2% taking into account ~55bps buyback ⁽²⁾ 15.1% taking into account the additional benefit from DTA absorption ⁽³⁾	>12% throughout the Business Plan horizon	~
Net NPL ratio ⁽⁴⁾	0.9%	~1% throughout the Business Plan horizon	V
Cost/income ratio	45.1%	46.4% Business Plan target for 2025	V
	100% of Business Plan initiatives launched wit	th 90% progressing ahead of schedule	

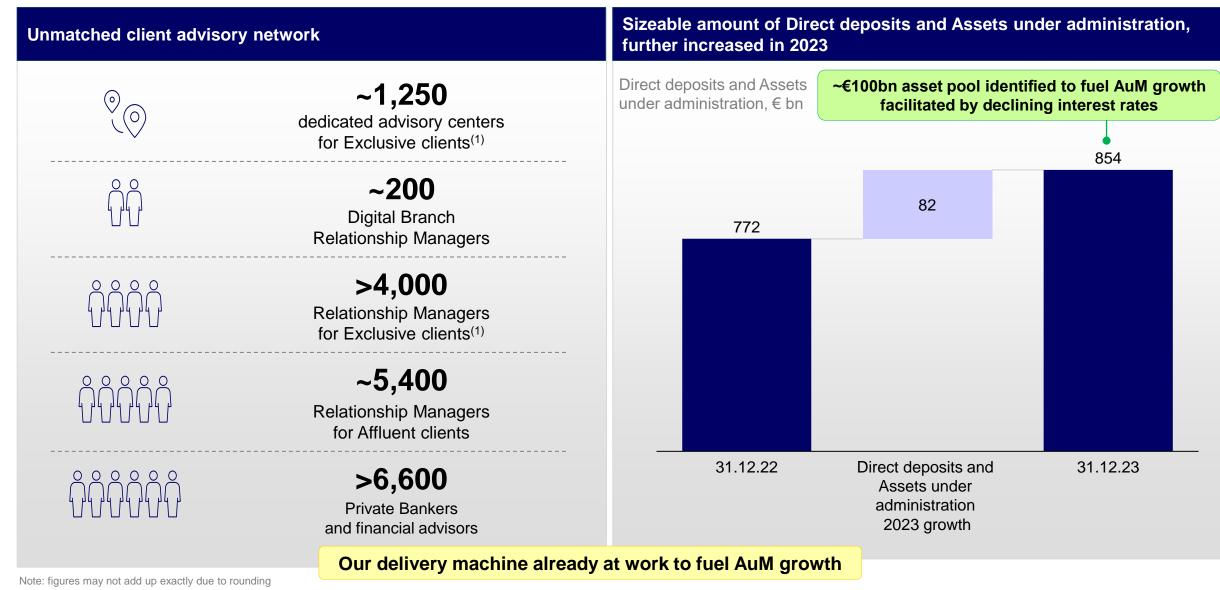
(3) And the expected distribution on FY23 Net income of insurance companies

(4) According to EBA definition

Ready to leverage on our leadership in Wealth Management, Protection & Advisory

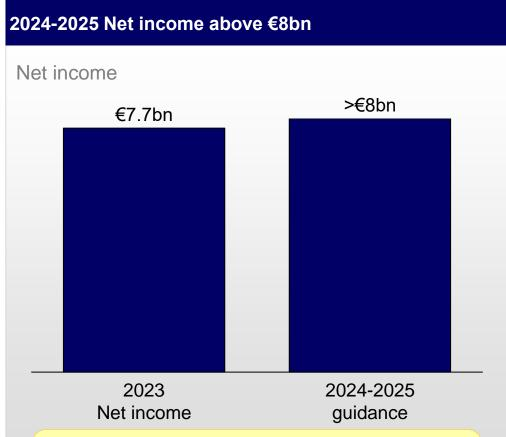


~€100bn asset pool identified to fuel AuM growth with our delivery machine already at work



(1) Clients currently served by Banca dei Territori with one of the following features: high income/spending or combinations of significant AuM/age/complex investment products

Net income above €8bn in 2024 and 2025



Well-diversified business model to succeed in any rate scenario thanks to a strong contribution from Wealth Management and Protection (averaging 56% of Gross income⁽¹⁾ over the past six years)

- Fully phased-in CET1 ratio >14% as at 31.12.25 (taking into account ~55bps buyback⁽²⁾ impact and not considering ~60bps Basel 4 impact and ~100bps benefit of DTA absorption, of which the vast majority by 2028)
- 70% cash payout ratio
- Any additional distribution for 2024 and 2025 to be evaluated year-by-year

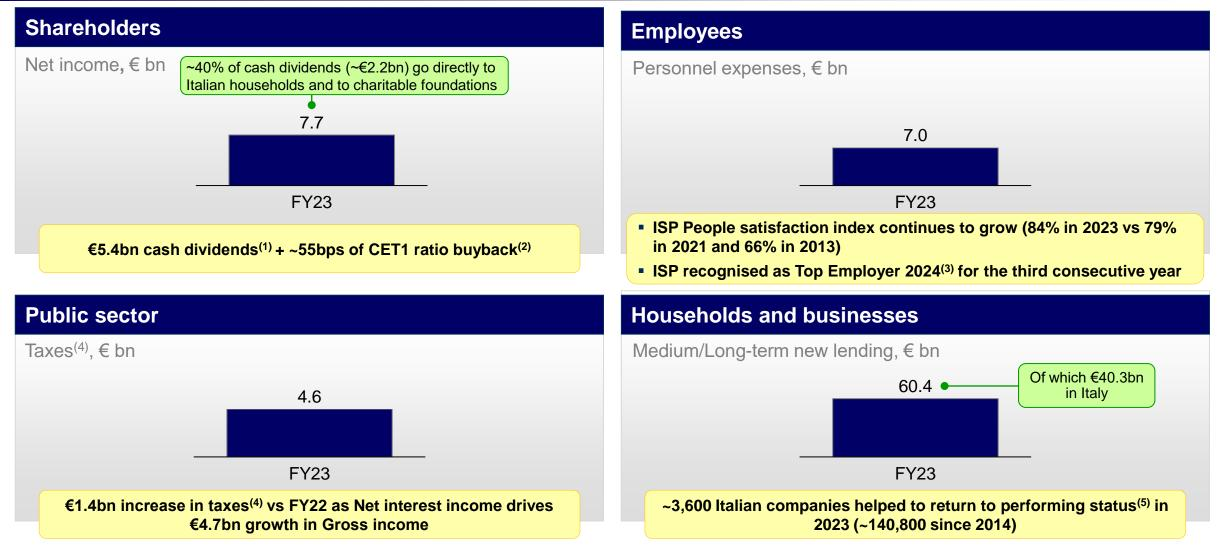
2024-2025 dividend yield⁽³⁾ 11%

⁽¹⁾ Excluding Corporate Centre

⁽²⁾ Intended to be launched in June 2024. Subject to ECB and shareholders' approvals

⁽³⁾ Based on ISP share price and number of shares as at 2.2.24, above €8bn 2024-2025 Net income guidance and 70% cash payout ratio. Subject to shareholders' approval

Our excellent performance benefits all our stakeholders...



(1) Including \in 2.6bn paid as an interim dividend on 22.11.23 (\in 14.4 cents per share) and \in 2.8bn to be paid in May 2024 (\in 15.2 cents per share), equal to \in 29.6 cents per share for 2023

(2) Intended to be launched in June 2024. Subject to ECB and shareholders' approvals

(3) By Top Employers Institute

(4) Direct and indirect. Increase vs FY22 entirely due to direct taxes

(5) Deriving from Non-performing loans outflow

... and allows us to further strengthen our world-class position in Social Impact and improve our People's quality of life

Further strengthening our world-class position ... while improving remuneration and well-being of our People in Social Impact... ~€1.5bn contribution through selected initiatives and projects in the 2023-2027 In 2022, €77m one-off contribution to mitigate the impact from inflation Unparalleled period⁽¹⁾, addressing social needs, fighting inequalities and promoting financial, social, contribution Strong promoters of the Italian national banking-sector Remuneration educational and cultural inclusion, also labour contract renewal in 2023, with an average €435 90 increase in monthly salary at run rate, benefitting ~70k ISP leveraging strategic partnerships People and their families (>200k people) 00 $\Gamma /$ A "social delivery machine" with ~1,000 People New organisational framework, further improving flexibility Dedicated dedicated to ensure sustainable growth and in terms of daily work schedule, remote working and with inclusion for communities, and financial support People the introduction of the **4-day work week** on a voluntary to the Third Sector basis, with no change in remuneration Several initiatives to foster ISP People's Well-being and well-being through a dedicated platform, digital and onsite initiatives and events, corporate gyms and Employee inclusion A new dedicated organisational unit, named Assistance Program (psychological support service) Tailored "ISP for Social Impact" and based in Brescia, to strengthen Intesa Sanpaolo's Social Impact organisation An integrated DEI⁽³⁾ approach with specific actions to strategy for local communities foster gender balance at every organisational level and initiatives for the diffusion of a culture aimed at inclusion and valuing all diversity >€0.3bn contribution⁽²⁾ already deployed in 2023 (e.g., 15.5m Our People are our most important asset interventions in the food and shelter program) As a cost for the Bank (including ~€0.5bn structure costs related to the ~1,000 People dedicated to sustain the initiatives/projects), already taken into account in the 2024-2025 guidance

2) As a cost for the Bank

(3) Diversity Equity & Inclusion

NOT EXHAUSTIVE

Strong ESG commitment...

NOT EXHAUSTIVE Result achieved vs BP target				
2022-2025 Business	Plan main ESG initiatives	Results achieved as at 31.12.23 (2022-2023)	2022-2025 Business Plan targets	
Unparalleled support to address social needs	Expanding food and shelter program for people in need	36.8m interventions	50m	74%
Strong focus on financial inclusion	New social lending ⁽¹⁾	€14.8bn	€25bn	59%
Continuous commitment to culture	Gallerie d'Italia museums	30,000sqm across 4 venues with ~1,200,000 visitors	30,000sqm	100%
Promoting innovation	Promoting innovation	€85m investments in startups MEVA SGR 405 innovation projects launched MINIOVATION CENTER	€100m 800	85% 51%

(1) New lending to support non-profit activities, vulnerable and young people and urban regeneration

... with a focus on climate

N	OT EXHAUSTIVE				× Result	achieved vs BP target
	2022-2025 Business Plan main ESG initiatives		Results achieved as at 31.12.23 (2022-2023)	2022-2025 Busin targets	ess Plan	
		circular	ding to support the green economy, economy and ecological transition n 2 NRRP ⁽¹⁾)	~€45bn ⁽⁴⁾	€76bn ⁽⁵⁾	59%
	Supporting clients through the ESG/climate transition		hich circular economy new ling ⁽²⁾	€8.7bn	€8bn	>100%
		nate New green lending to individuals	€4.3bn	€12bn	36%	
		ESG La	bs	13 opened	>12	>100%
		AuM inv AuM ⁽³⁾	vested in ESG products in % of total	74%	60%	>100%
	Accelerating on commitment to Net-Zero	Energy	acquired from renewable sources	~90% • 100% in Italy	100% ⁽⁶⁾	~90%
	1		Financed emissions reduction ⁽⁷⁾ :			
(2)	 (1) National Recovery and Resilience Plan (2) Including green and circular criteria (3) Eurizon perimeter – funds and AM products pursuant 					
()	to art.8 and 9 SFDR 2019/2088 (4) 2021-2023 (5) In the 2021-2026 period (6) At Group level in 2030 (7) New reporting on financed emissions to be presented (7) New reporting on financed emissions to be presented					
(6)						
(1)	within the 2023 TCFD/Climate Report (March 2024) 11			11		INTESA M SANPAOLO

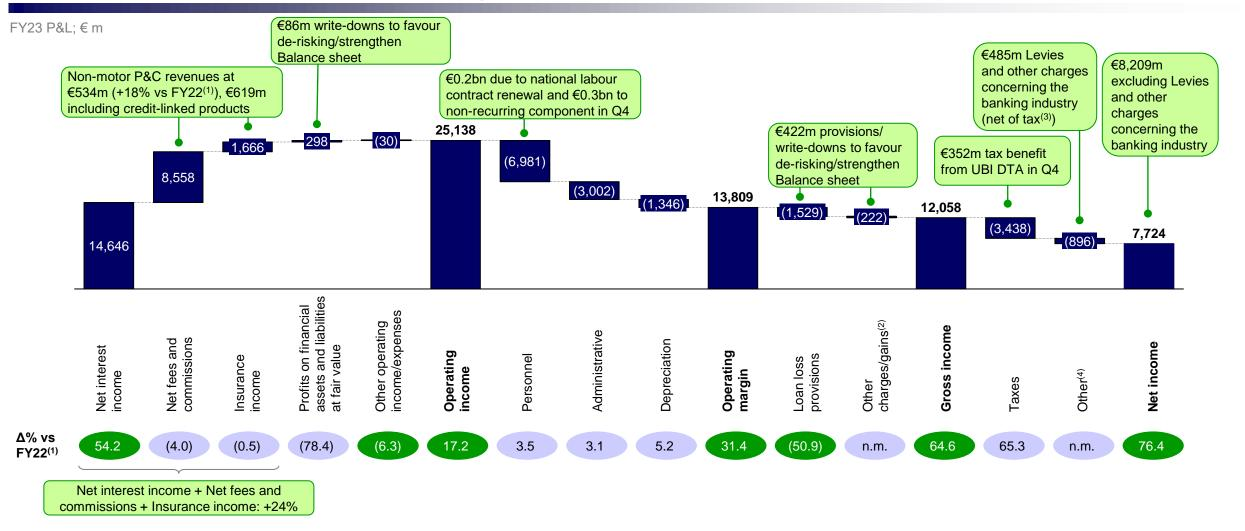
Contents

FY23: the best year ever

ISP is fully equipped for further success

Appendix: 2022-2025 Business Plan proceeding at full speed

2023: €7.7bn Net income, the best year ever



Note: figures may not add up exactly due to rounding

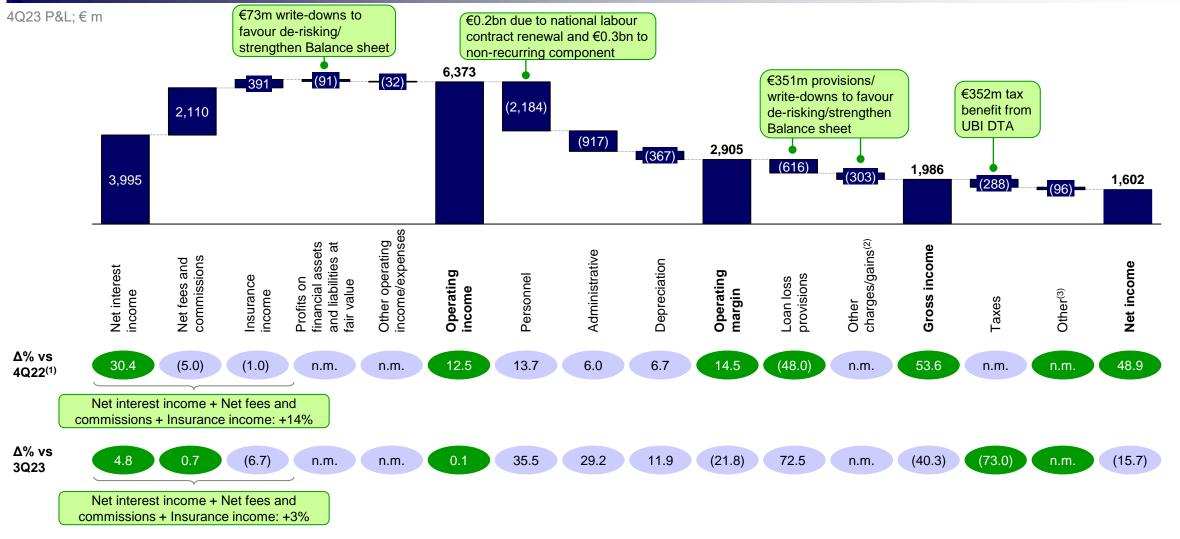
(1) Restated for the adoption of IFRS 17 and IFRS 9 by the Group's insurance companies

(2) Net provisions and net impairment losses on other assets, Other income (expenses), Income (Loss) from discontinued operations

(3) Including the final contribution to the Resolution Fund and charges for the Deposit guarantee scheme: respectively €323m pre-tax (€221m net of tax) and €373m pre-tax (€253m net of tax)

(4) Charges (net of tax) for integration and exit incentives, Effect of purchase price allocation (net of tax), Levies and other charges concerning the banking industry (net of tax), Impairment (net of tax) of goodwill and other intangible assets, Minority interests

Q4: €1.6bn Net income, the best Q4 ever with conservative provisions and Balance sheet further strengthened to succeed in the coming years



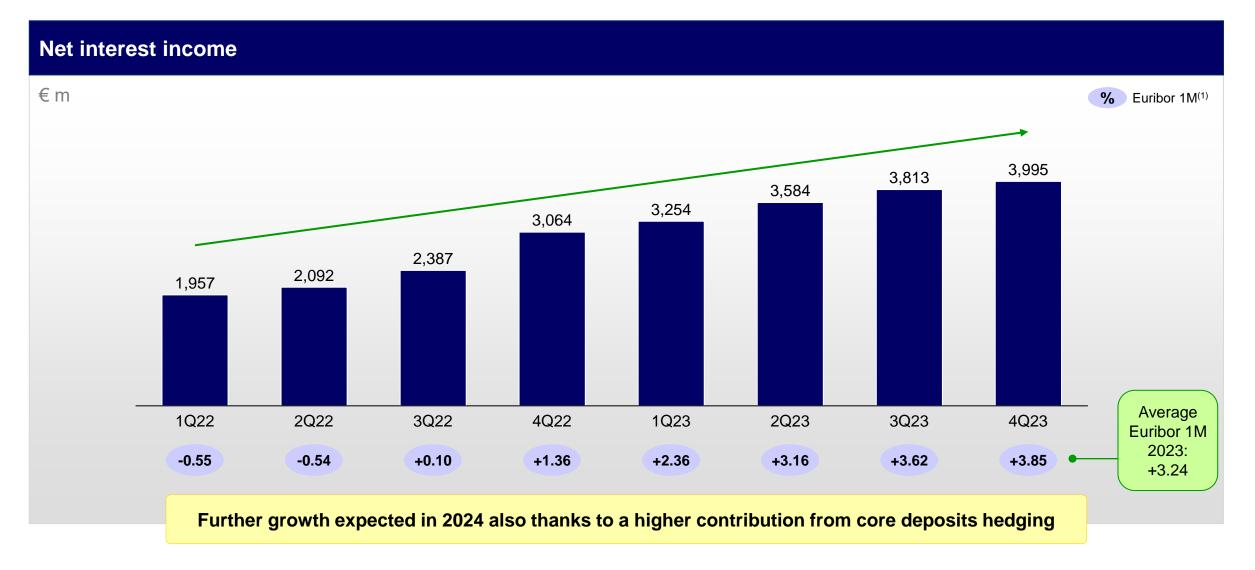
Note: figures may not add up exactly due to rounding

(1) Restated for the adoption of IFRS 17 and IFRS 9 by the Group's insurance companies

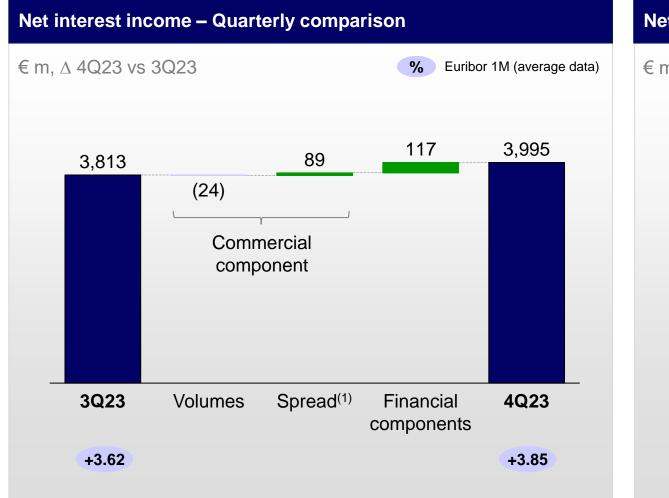
(2) Net provisions and net impairment losses on other assets, Other income (expenses), Income (Loss) from discontinued operations

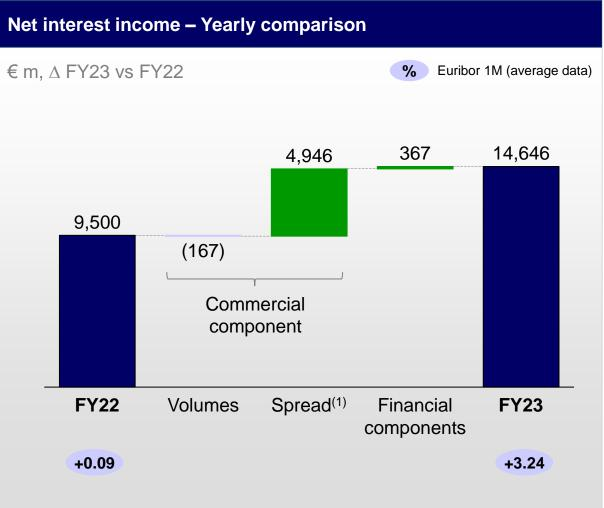
(3) Charges (net of tax) for integration and exit incentives, Effect of purchase price allocation (net of tax), Levies and other charges concerning the banking industry (net of tax), Impairment (net of tax) of goodwill and other intangible assets, Minority interests

Further growth in Net interest income in Q4...



... thanks to the commercial component

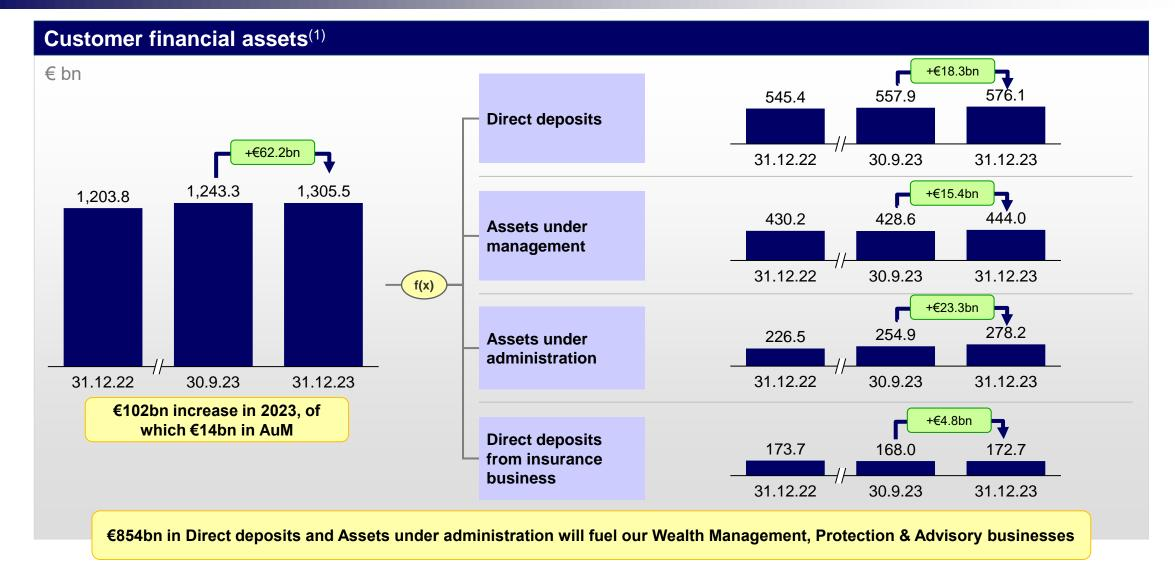




Note: figures may not add up exactly due to rounding

(1) Including hedging on core deposits (as at 31.12.23: ~€160bn core deposits hedged, 4-year duration, ~90bps yield, ~€2.4bn monthly maturities)

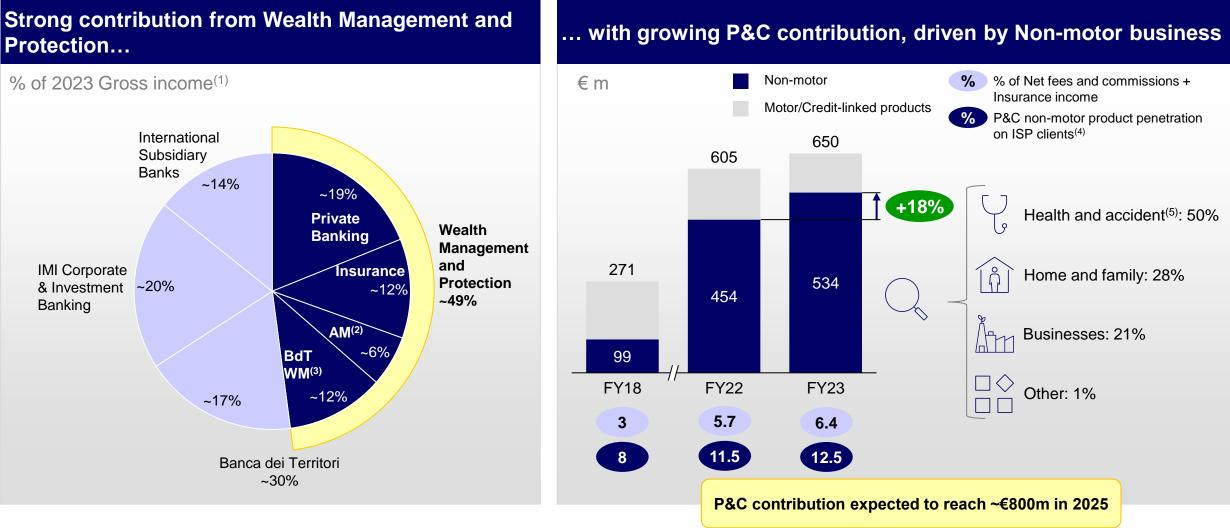
€1.3 trillion in Customer financial assets, ready to leverage on our leadership in Wealth Management, Protection & Advisory...



Note: figures may not add up exactly due to rounding. The amount for Indirect customer deposits as at 31.12.22 has been restated, for the Assets under administration and in custody component, as a result of the delisting of shares, which, as they are no longer listed, are included at nominal value

(1) Net of duplications between Direct deposits and Indirect customer deposits

Well-diversified business model to succeed in any rate scenario thanks to a strong contribution from Wealth Management and Protection



Note: figures may not add up exactly due to rounding

(1) Excluding Corporate Centre

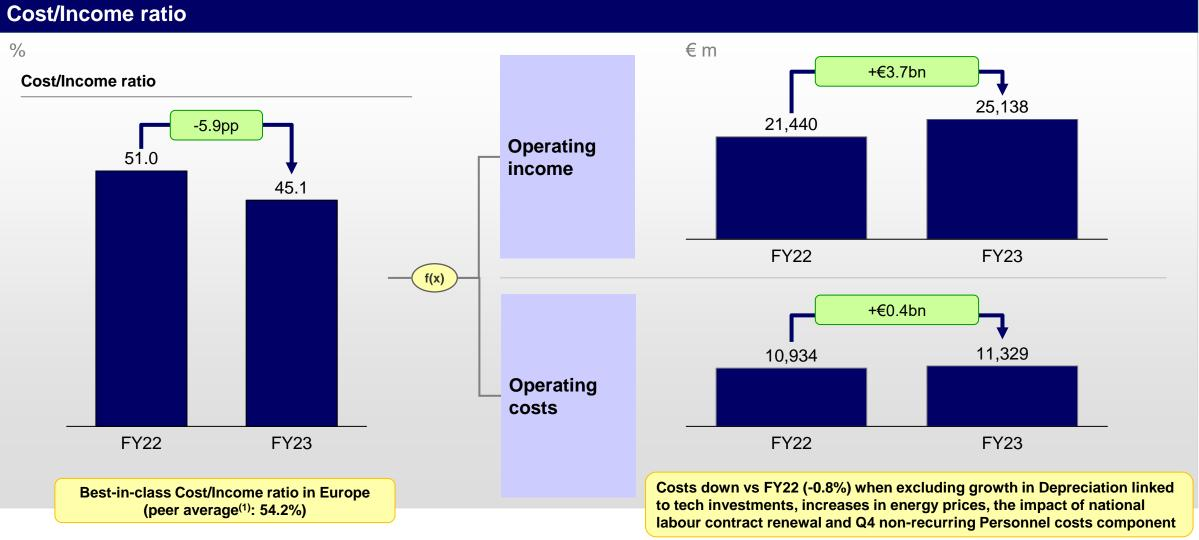
(2) AM = Asset Management

(3) BdT WM = Banca dei Territori Wealth Management

(4) Individuals. Not including Credit Protection Insurance. Banca dei Territori division perimeter

(5) Including collective policies

Strong growth in revenues and effective Cost management driving the lowest Cost/Income ratio ever



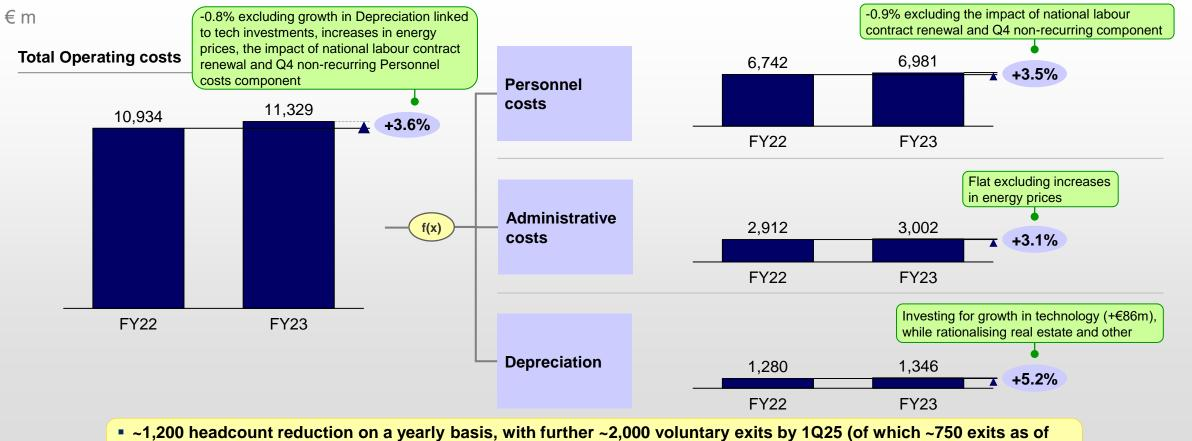
Note: figures may not add up exactly due to rounding

(1) Sample: BBVA, BNP Paribas, Deutsche Bank, ING Group, Nordea, Santander and UniCredit (31.12.23 data); Barclays, Commerzbank, Crédit Agricole S.A., HSBC, Lloyds Banking Group, Société Générale, Standard Chartered and UBS (30.9.23 data);

INTESA M SANPAOLO


Costs increase driven by strong investments in tech and to trigger growth

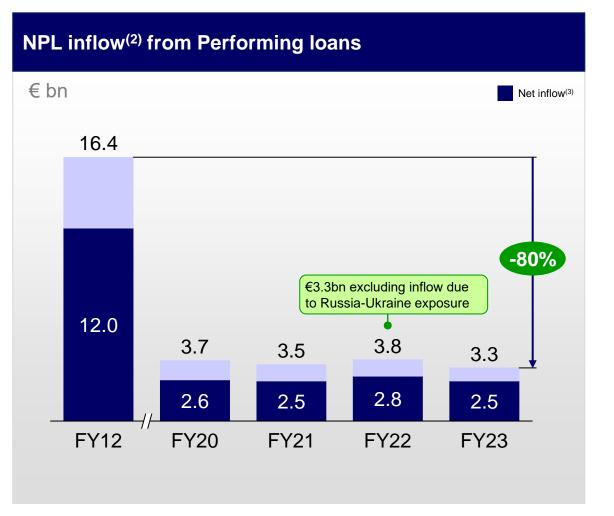
Operating costs



- 1.1.24 and ~650 to exit by the end of the year), already agreed with Labour Unions and fully provisioned
- ~3,000 hires in 2021-2022-2023 and an additional ~1,600 hires of young people by 2025

Zero-NPL Bank status and NPL inflow at historical low...



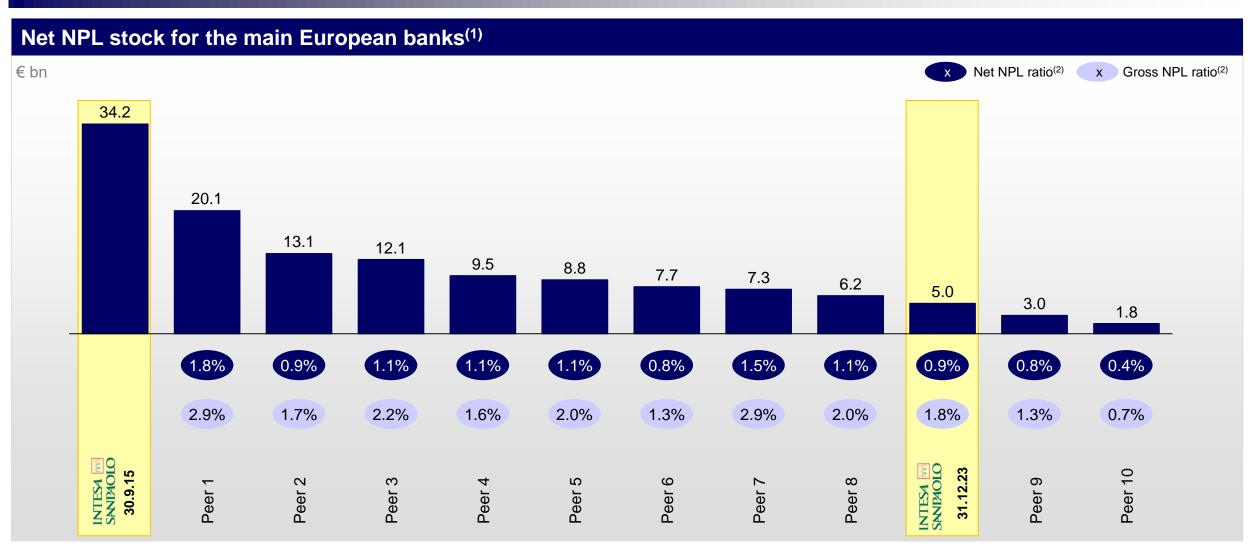


(1) According to EBA definition

(2) Inflow to NPL (Bad loans, Unlikely to pay and Past due) from Performing loans

(3) Inflow to NPL (Bad loans, Unlikely to pay and Past due) from Performing loans minus outflow from NPL into Performing loans

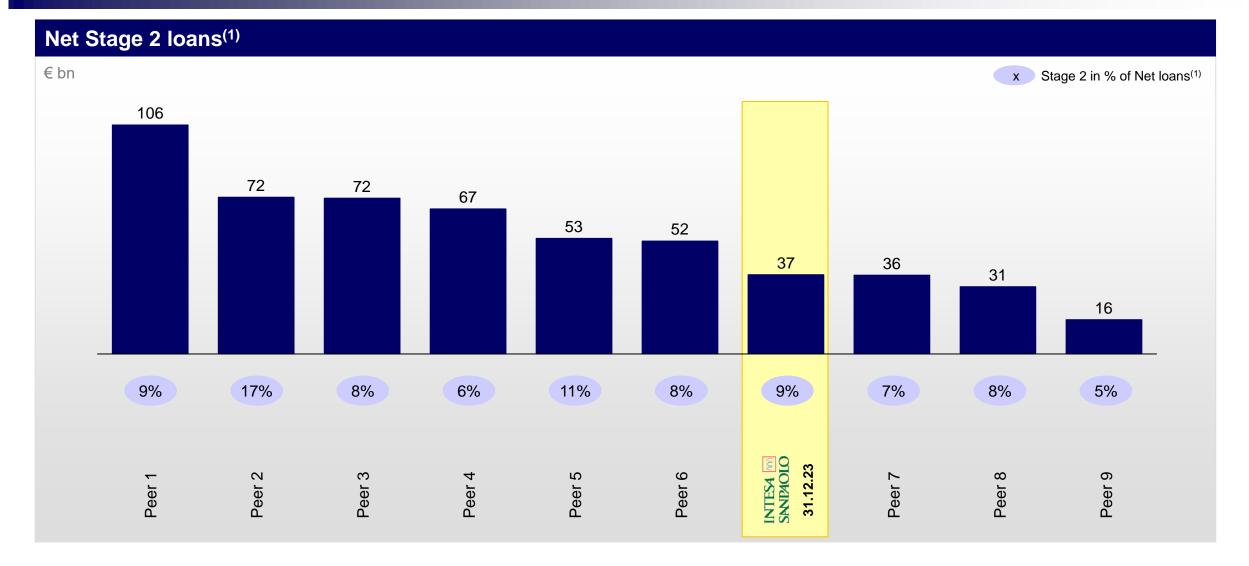
... with ISP among the best in Europe for NPL stock and ratios...



(1) Including only banks in the EBA Transparency Exercise. Sample: BBVA, BNP Paribas, Deutsche Bank, ING Group, Nordea, Santander and UniCredit as at 31.12.23; Commerzbank, Crédit Agricole Group and Société Générale as at 30.9.23
 (2) According to EBA definition. Data as at 30.6.23

Source: EBA Transparency Exercise, Investor presentations, press releases, conference calls and financial statements

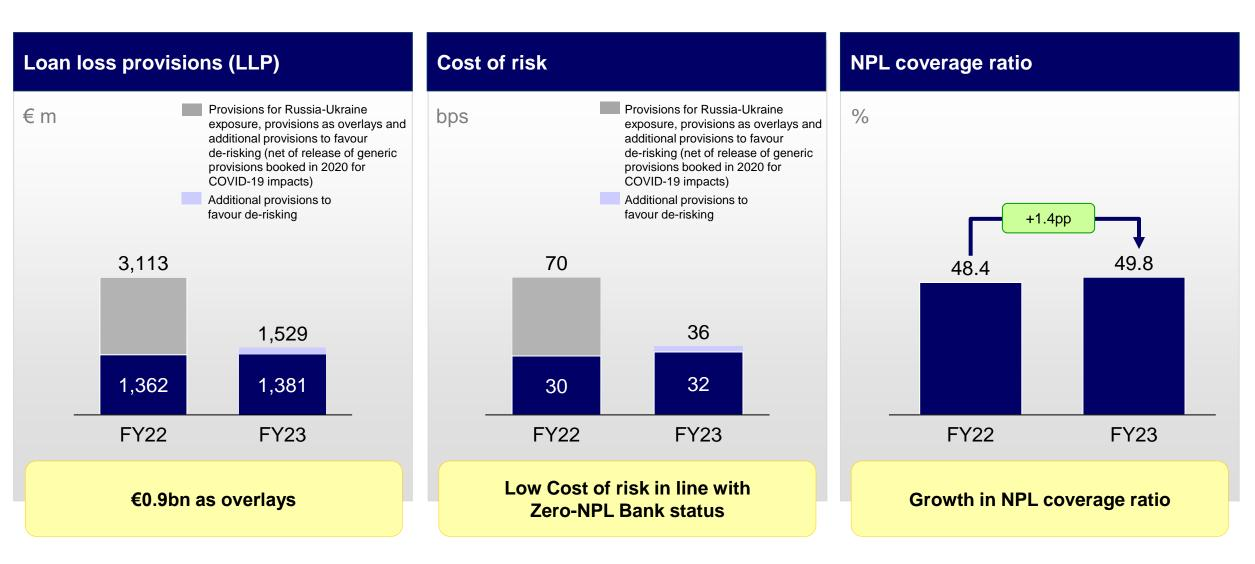
... as well as for Stage 2 loans...



(1) Including only banks in the EBA Transparency Exercise. Sample: BNP Paribas, Deutsche Bank, Nordea and UniCredit as at 31.12.23; BBVA and Société Générale as at 30.9.23; Crédit Agricole Group and Santander as at 30.6.23; ING Group as at 31.12.22

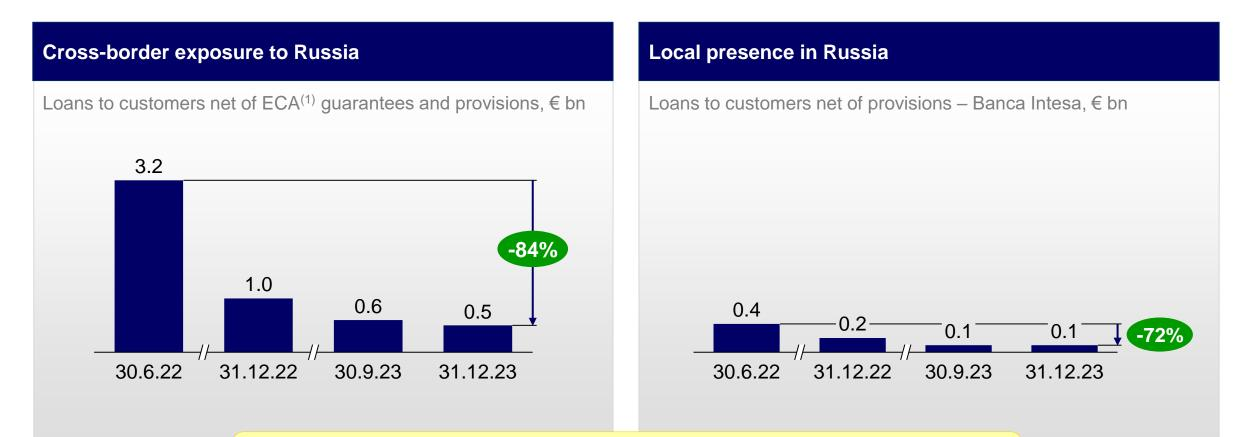
Source: Investor presentations, press releases, conference calls and financial statements

... driving Cost of risk to historical low with coverage increasing further



Note: figures may not add up exactly due to rounding

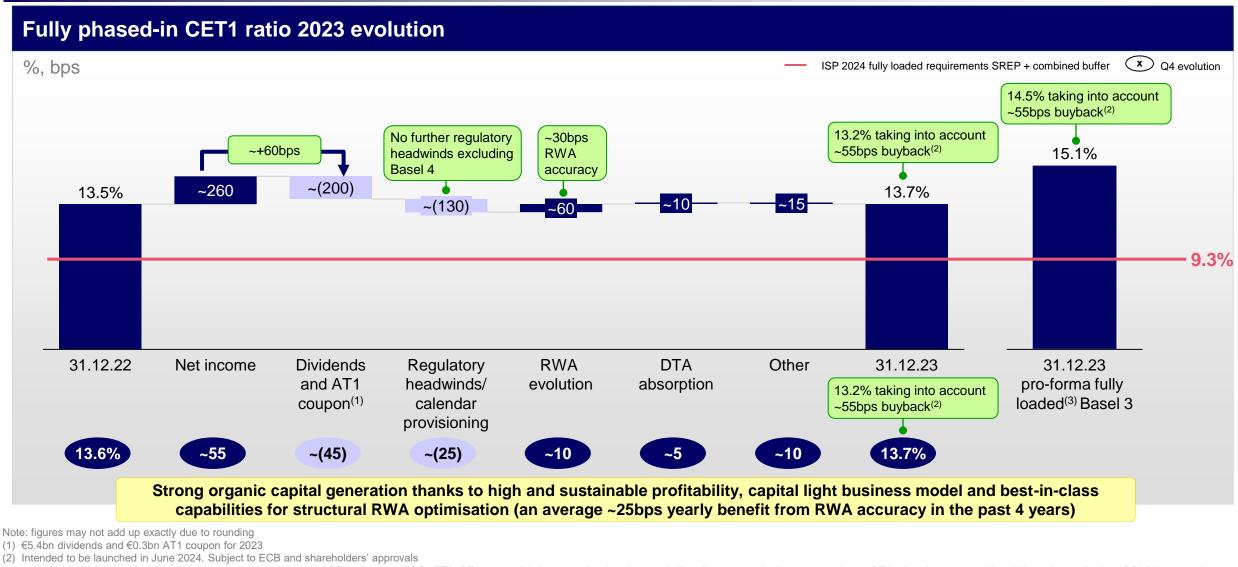
Russia exposure reduced to 0.1% of Group customer loans



- No new financing/investment since the beginning of the conflict
- Over two-thirds of cross-border exposure to Russia refers to top-notch industrial groups with:
 - Long-established commercial relationships with customers part of major international value chains
 - Significant portion of client income deriving from commodity exports

Note: figures may not add up exactly due to rounding (1) Export Credit Agencies

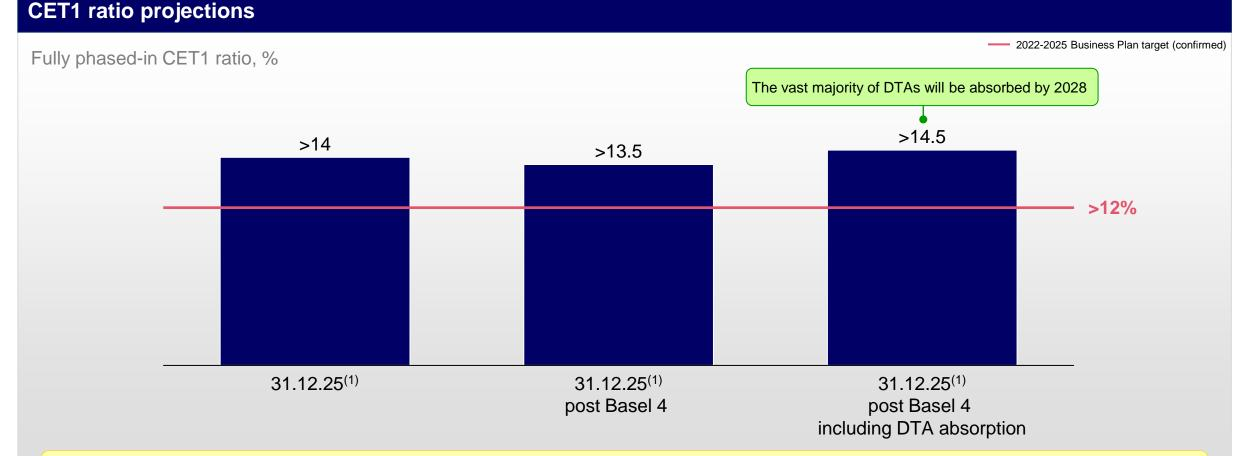
Rock-solid and increased capital base thanks to strong organic capital generation, despite all regulatory headwinds



(3) 31.12.23 financial statements considering the total absorption of DTA related to IFRS9 FTA, DTA convertible in tax credit related to goodwill realignment and adjustments to loans, DTA related to non-taxable public cash contribution of €1,285m covering the integration and rationalisation charges relating to the acquisition of operations of the two former Venetian banks, as well as the expected absorption of DTA related to the combination with UBI Banca and to the new agreement with trade unions signed on 16.11.21 and DTA on losses carried forward, and the expected distribution on FY23 Net income of insurance companies

INTESA M SANPAOLO

Capital will increase in the coming years, allowing flexibility for additional distributions



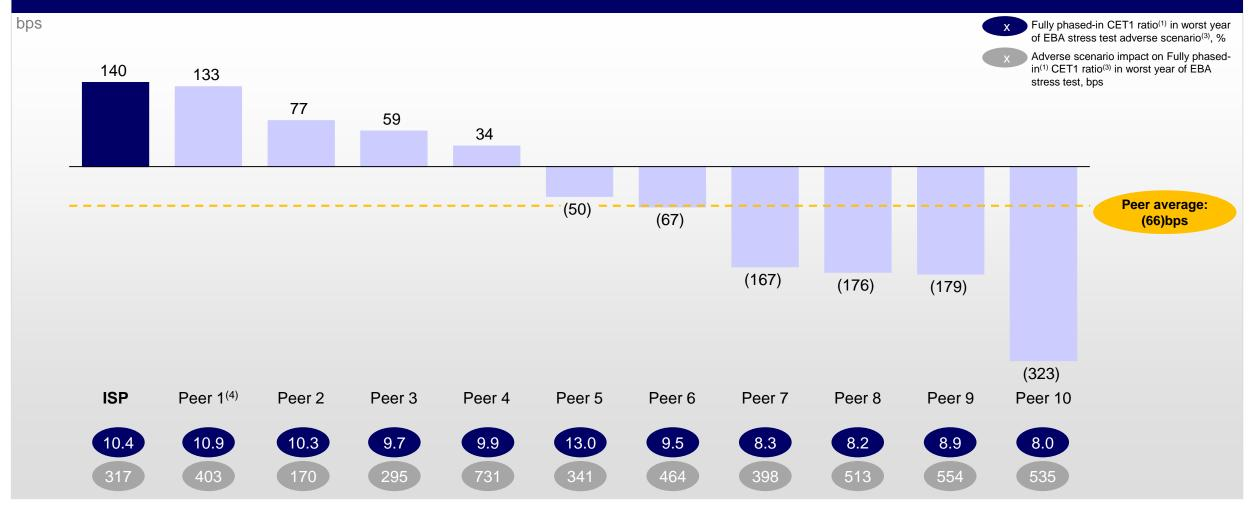
- No further regulatory headwinds, excluding Basel 4 impact (~60bps, offset by DTA absorption)
- ~125bps additional benefit from DTA absorption (of which ~25bps in the 2024-2025 period) not included in fully phased-in CET1 ratio
- Taking into account 70% cash payout ratio and not considering any additional distribution for 2024-2025 to be evaluated year-by-year

Note: figures may not add up exactly due to rounding

(1) Including the impact of ~55bps buyback intended to be launched in June 2024. Subject to ECB and shareholders' approvals

Our well-diversified model reduces impact from the EBA adverse scenario, positioning ISP as one of the clear winners of the stress test





(1) Fully loaded CET1 ratio according to EBA definition

(2) Considering all announced changes to macroprudential capital buffers as at 31.7.23 and estimating the Countercyclical Capital Buffer

(3) Sample: BBVA, BNP Paribas, Commerzbank, Crédit Agricole Group, Deutsche Bank, ING Group, Nordea, Santander, Société Générale and UniCredit

(4) Taking into account 2022 share buyback impact (103bps)

Best-in-class MREL ratios and a very manageable 2024 wholesale funding plan



Note: figures may not add up exactly due to rounding

(1) Preliminary management data

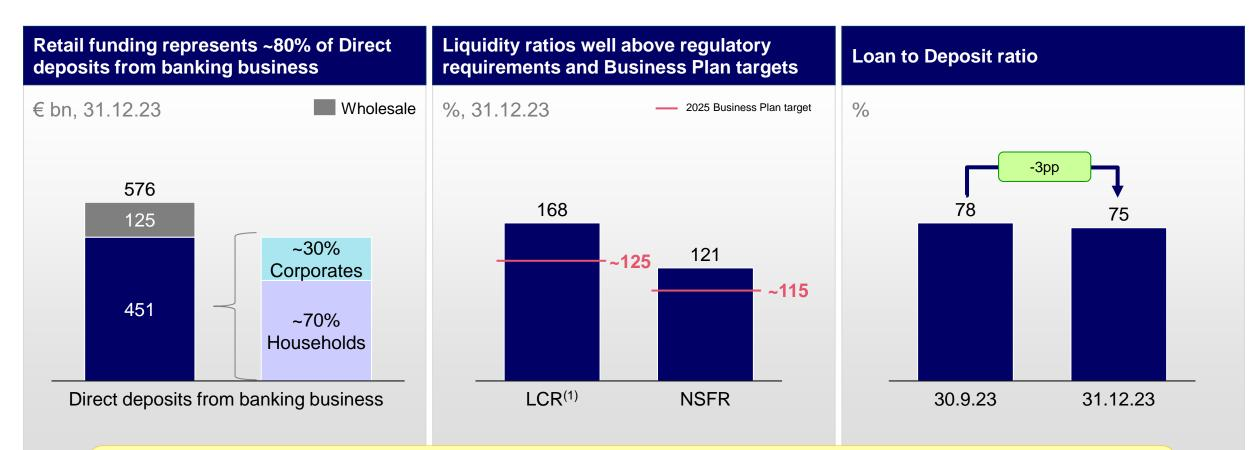
(2) Intended to be launched in June 2024. Subject to ECB and shareholders' approvals

(3) Combined Buffer Requirement

(4) Not considering the impact of ~55bps buyback intended to be launched in June 2024. Subject to ECB and shareholders' approvals

(5) Funding mix and size could change according to market conditions and asset growth. Not considering any 2025 pre-funding

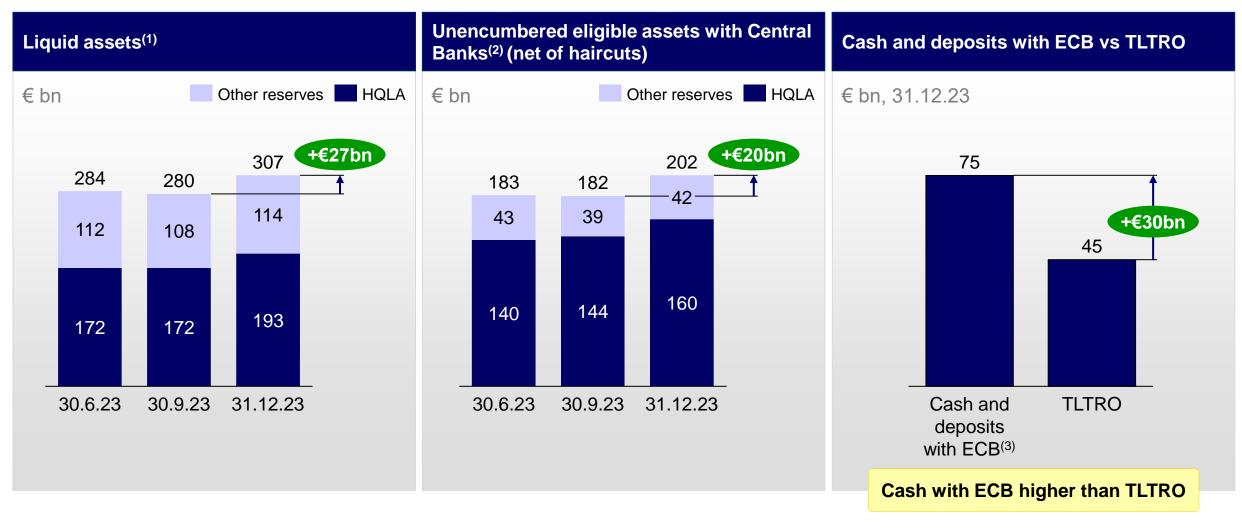
Sound liquidity position with LCR and NSFR well above regulatory requirements and Business Plan targets



84% of Household deposits are guaranteed by the Deposit Guarantee Scheme (62% including Corporates)

- Very granular deposit base: average deposits €12k for Households (~19m clients) and €65k for Corporates (~1.8m clients)
- Broad access to international wholesale-funding markets across all geographies

High and increased liquidity reserves



Note: figures may not add up exactly due to rounding

(1) Stock of own-account eligible assets (including assets used as collateral and excluding eligible assets received as collateral) and cash and deposits with Central Banks

(2) Eligible assets freely available (excluding assets used as collateral and including eligible assets received as collateral) and cash and deposits with Central Banks

(3) Excluding the Reserve Requirement

FY23: the best year ever

ISP is fully equipped for further success

Appendix: 2022-2025 Business Plan proceeding at full speed

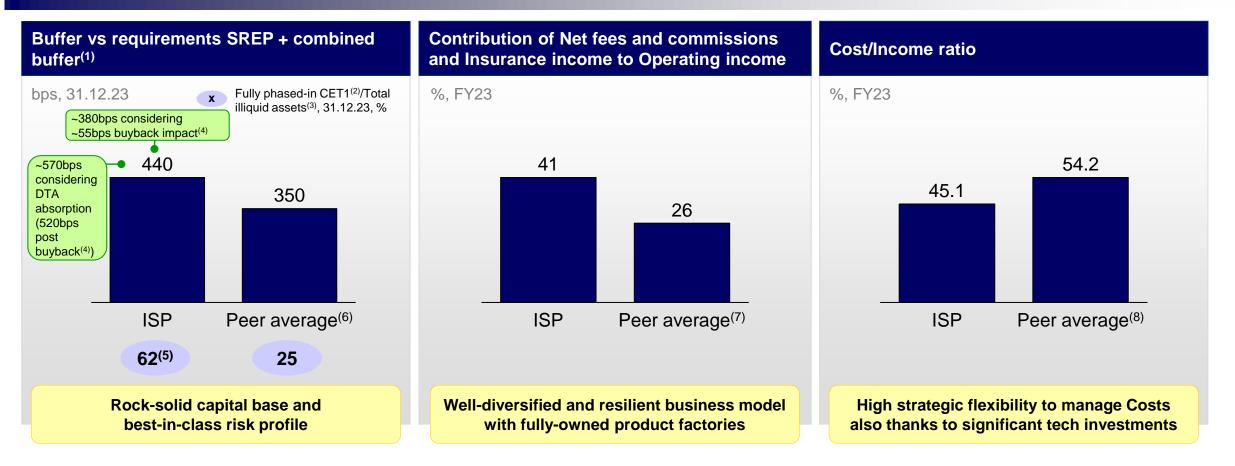
Italy's solid fundamentals support the resilience of the economy

The Italian eco	onomy is resilient thanks to solid fundamentals	Italian GDP YoY evolution	
Households	 Strong Italian household gross wealth at ~€11,500bn, of which >€5,100bn in financial assets, coupled with low household debt and debt-service ratios Household debt to gross disposable income at 59% in 3Q23, far lower than 89% in the Euro area Less vulnerability to mortgage rates growth: 65% of mortgages at fixed rates (vs ~20% before the financial crisis) and 18% of floating-rate mortgages issued in 9M23 had interest-rate caps (>30% in 2022) Outstanding deposits 60% higher than 2008 and almost double the stock of loans 	% 1.1 0.7 0.6 2023 2024 2025	
Corporates	 Very resilient Italian SMEs, quickly recovering after the COVID-19 emergency with historically-low default rates, high and increased liquidity and improved financial leverage Export-oriented companies highly diversified in terms of industry and markets; Italian exports have outperformed Germany's by ~11% over the past 5 years⁽²⁾ Lower dependence on bank credit: from 2011 to 2022, bank debt as a percentage of total financial debt fell from 67% to 52% 	forecast ⁽¹⁾ forecast ⁽¹⁾ Italian corporate liquidity Deposits/Loans to non-financial companies, % 65% Sept	
Italian Government/ EU support	As part of the revised Italian Recovery and Resilience Plan (approved by the EU last November), total EU support rises to €194bn, of which €102bn was already received and partially invested. An acceleration in government spending is expected to gain momentum this year	56 62 20 32 56 62	
Banking system	The banking system is massively capitalised, highly liquid, strongly supporting households and companies, and heavily engaged in the twin transition (digital and green) of the Italian economy	2007-12 2013-19 2020-21 2022-23	
	 Inflation peaked in October-November 2022, at 12.6%, and then declined to 0.5% in December 2023, vs 2 The unemployment rate fell to 7.2% in December 2023, the lowest level of the past fifteen years 	2.9% in the Eurozone	

(1) Source: Bank of Italy (December 2023)

(2) % change exports in goods (in nominal values), November 2023 vs November 2018: Italy +30.1%, Germany +19.2%

ISP is far better equipped than its peers thanks to a best-in-class risk profile, rock-solid capital position and a well-diversified and resilient business model



Note: figures may not add up exactly due to rounding

- (1) Calculated as the difference between the fully phased in CET1 ratio vs requirements SREP + combined buffer considering all announced changes to macroprudential capital buffers and estimating the Countercyclical Capital Buffer
- (2) Fully phased-in CET1. Sample: BBVA, BNP Paribas, Deutsche Bank, ING Group, Nordea, Santander and UniCredit (31.12.23 data); Barclays, Commerzbank, Crédit Agricole S.A., HSBC, Lloyds Banking Group, Société Générale, Standard Chartered and UBS (30.9.23)
- (3) Total illiquid assets include net NPL stock, Level 2 assets and Level 3 assets. Sample: BBVA, BNP Paribas, Deutsche Bank, ING Group, Nordea, Santander and UniCredit (net NPL 31.12.23 data); Barclays, Commerzbank, Crédit Agricole S.A., HSBC, Lloyds Banking Group, Société Générale, Standard Chartered and UBS (net NPL 30.9.23 data). Level 2 and Level 3 assets 30.6.23 data (BNP Paribas and Nordea 31.12.23 data)
- (4) Intended to be launched in June 2024. Subject to ECB and shareholders' approvals
- (5) 60% taking into account ~55bps buyback intended to be launched in June 2024. Subject to ECB and shareholders' approvals
- (6) Sample: BBVA, BNP Paribas, Deutsche Bank, ING Group, Nordea, Santander and UniCredit (31.12.23 data); Commerzbank, Crédit Agricole S.A. and Société Générale (30.9.23 data)
- (7) Sample: BBVA, BNP Paribas, Deutsche Bank, ING Group, Nordea, Santander and UniCredit (31.12.23 data); Commerzbank, HSBC, Standard Chartered and UBS (30.9.23 data); Barclays, Lloyds Banking Group and Société Générale (30.6.23 data)
- (8) Sample: BBVA, BNP Paribas, Deutsche Bank, ING Group, Nordea, Santander and UniCredit (31.12.23 data); Barclays, Commerzbank, Crédit Agricole S.A., HSBC, Lloyds Banking Group, Société Générale, Standard Chartered and UBS (30.9.23 data)



Delivering on our commitments and fully equipped for further success

The best year ever

- €7.7bn Net income in 2023, the best year ever
- €1.6bn Net income in Q4, the best fourth quarter ever, while strengthening the Balance sheet
- Best-ever year for Operating income, Operating margin and Gross income
- Q4 the best quarter ever for Operating income, with further growth in Net interest income
- Lowest-ever Cost/Income ratio (45.1%)
- €102bn increase in Customer financial assets in 2023
- Lowest-ever Cost of risk with increase in NPL coverage ratio and lowest-ever NPL inflow
- Rock-solid and increased capital position with fully phased-in Common Equity ratio up to 13.7%, 13.2% taking into account ~55bps buyback⁽¹⁾
- €5.4bn cash dividends⁽²⁾ for 2023

Fully equipped for further success thanks to a well-diversified and resilient business model

- Resilient profitability, rock-solid capital position (a clear winner of EBA stress test), low leverage and strong liquidity
- Well-diversified and resilient business model: a Wealth Management, Protection & Advisory Leader with fully-owned product factories and €1.3 trillion in Customer financial assets
- Zero-NPL Bank with net NPL ratio at 0.9%⁽³⁾, low Cost of risk and €0.9bn as overlays
- Significant tech investments (€2.8bn already deployed)
- High strategic flexibility in managing Costs
- Low and adequately provisioned Russia exposure
- Long-standing, motivated and cohesive management team

Ready to leverage on our leadership in Wealth Management, Protection & Advisory

(1) Intended to be launched in June 2024. Subject to ECB and shareholders' approvals

(2) Of which €2.6bn paid as an interim dividend on 22.11.23

(3) According to EBA definition

2024 outlook: Net income above €8bn

Revenues	Solid growth in Revenues driven by further increase in Net interest income (also thanks to higher contribution from core deposits hedging) and growth in Commissions and Insurance, leveraging on our leadership in Wealth Management, Protection & Advisory	
Operating costs	Stable Operating costs despite tech investments mainly thanks to lower Personnel expenses (already agreed voluntary exits and non-recurring component in 2023)	 Net income above €8bn 70% cash payout ratio
Cost of risk	Low cost of risk driven by Zero-NPL Bank status and high-quality loan portfolio	 Further growth in DPS and EPS vs 2023
Levies and other charges concerning the banking industry	Lower Levies and other charges concerning the banking industry due to no further contribution to the Resolution Fund	Dividend yield: 11% ⁽¹⁾
	Any additional distribution for 2024 and 2025 to be evaluated year	-by-year

(1) Based on ISP share price and number of shares as at 2.2.24, above €8bn 2024-2025 Net income guidance and 70% cash payout ratio. Subject to shareholders' approval

FY23: the best year ever

ISP is fully equipped for further success

Appendix: 2022-2025 Business Plan proceeding at full speed

2022-2025 Business Plan proceeding at full speed

Structural Cost reduction, **Massive upfront** Growth in Commissions, Significant ESG commitment, de-risking, slashing enabled by technology driven by Wealth Management, with a world-class position in Cost of risk Social Impact and strong focus **Protection & Advisory** on climate Unparalleled support to Dedicated service model for R A new Digital Bank and *k*isybank address social needs Massive NPL stock reduction and Exclusive clients footprint optimisation continuous preemption through a Strong focus on financial Strengthened leadership in (F) modular strategy 000 **Private Banking** inclusion Ĩ Workforce renewal 010 Continuous focus on fully-owned product **Continuous commitment** 5 factories (Asset management and Insurance) to culture A new credit Smart real estate decisioning model management ₹¥ Further growth in **Promoting innovation** payments business **Advanced Analytics-**(**\$**) ÿ **Double-down on Advisory for** Accelerating on commitment empowered Cost management all Corporate clients 000 to Net-Zero **Proactive management** ၀၂၃ of other risks IT efficiency **Growth across International Subsidiary** Supporting clients through Z the ESG/climate transition Banks businesses

Our People are our most important asset

- 100% of initiatives launched with 90% progressing ahead of schedule
- ISP recognised as Top Employer 2024⁽¹⁾ for the third consecutive year and received the Best Talent Acquisition Team prize in the 2023
 LinkedIn Talent Awards



Massive upfront de-risking, slashing Cost of risk

Key highlights

Massive upfront

Cost of risk

de-risking, slashing

	Massive deleveraging with €5.4bn gross NPL stock reduction in 2022-2023, reducing Net NPL ratio to 0.9% ⁽¹⁾ and anticipating Business Plan target
	Focus on modular approach and sectorial forward looking – factoring in the macroeconomic scenario – and on proactive credit management
_	

- Focus on dedicated Banca dei Territori Division action plan, with strong management of underlying Cost of risk, NPL inflow from Performing loans and new solutions for new needs arising in the current scenario
- Enhanced risk management capabilities: comprehensive and robust Risk Appetite Framework encompasses all the key risk dimensions of the Group
- Credit assessment capabilities further strengthened with the introduction of a Sectorial Framework which assesses the forward-looking profile of each economic sector on a quarterly basis across different countries. The sectorial view, approved by a specific management committee, feeds all the credit processes in order to prioritise credit decisions and action plans
- Cybersecurity anti-fraud protection extended to new products and services for retail customers, including the use of Artificial Intelligence; adoption of Open Source Intelligence solutions to empower cyber threat intelligence capability
- Enhanced protection of both the remote access to company applications and the access to corporate workstations enabling multi-factor authentication, and at the same time improving user experiences through frictionless processes
- Enhanced protection from cyber-attacks in terms of detection/recovery and improved internal awareness of cyber-attacks (e.g. phishing)
- Increased customer login protection by leveraging biometric identification, replacing previous codes with non-transferable security codes (i.e. dynamic QR codes), and by improving identification through electronic document verification (Passport, ID Card)
- Further enhanced security levels of digital services (including *i* isybank, our new digital bank) also through the adoption of advanced solutions and technologies for the remote biometric recognition of users, improving the user experience
- Set up of the Anti Financial Crime (AFC) Digital Hub, aimed at becoming a national and international centre open to other financial institutions and intermediaries in the system, with the goal of combating money laundering and terrorism through new technologies and Artificial Intelligence, based on a public-private collaboration model which enables the introduction of innovation (applied research) in business processes
- Set up of the new AFC model based on an international platform and competence centres specialised in Transaction Monitoring and Know Your Customers
- The Active Credit Portfolio Steering (ACPS) unit continued to expand the credit risk hedging schemes to optimise capital absorption. In 4Q23, three new synthetic securitisations were completed: the first on a €3.4bn corporate loan portfolio, and the other two on a €1bn SME loan portfolio and on a €1.6bn residential mortgage portfolio with a high loan-to-value ratio. At the end of 2023, the outstanding volume of synthetic securitisation transactions included in the GARC Program (Active Credit Risk Management) was equal to ~€28bn
- The ACPS unit also strengthened the capital efficiency initiatives in view of Basel 4 and extended the scope of Credit Strategy to ESG criteria, shifting €20bn of new lending in 2022 and ~€18.1bn in 2023 to more sustainable economic sectors with the best risk/return profile
- Winner of the "Innovation of the Year" category in SCI's⁽²⁾ ESG Securitisation Awards for applying proprietary ESG Scoring model to its risk transfer transactions
- Scale up of the Originate-to-share business model, increasing the distribution capabilities to optimise the return on capital

Structural Cost reduction, enabled by technology

Id is underway with new chatbot , hereditary ital solutions for iled @isybank launch

Significant investments in technology already deployed to succeed now and in the future

isytech: ISP cloud-based digital banking platform

New technology backbone already available to mass market retail clients through *(isybank*, to be progressively extended to the entire Group



Digital businesses

New digital channels (*risybank* **)** *HDEURAM*) to attract new customers and better serve ISP customers with a low cost-to-serve model



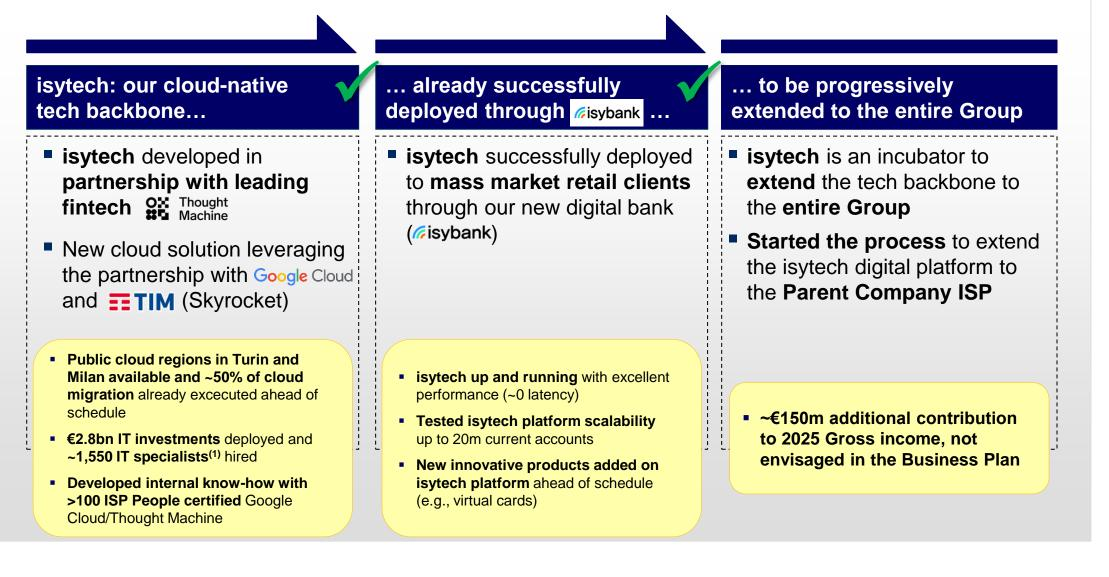
Artificial intelligence

Artificial intelligence to further unlock new business opportunities, increase operational efficiency and further improve the management of risks

~€500m additional contribution⁽¹⁾ to 2025 Gross income, not envisaged in the 2022-2025 Business Plan

(1) Additional contribution to 2025 Gross income from isytech, isybank, Fideuram Direct and AI not envisaged in the Business Plan, offsetting the impact from higher inflation and renewal of the Labour contract

2022-2025 Business Plan proceeding at full speed New technology backbone (isytech) already available to mass market retail clients through *i* isybank; started the progressive extension to the entire Group



isytech: Group cloud-based digital platform



Cloud-native

- Scalable hybrid cloud technology
- Lower and flexible infrastructure costs

- Modular
- API-based architecture
- Faster time-tomarket

Secure

- Enhanced cybersecurity protection
- Resilient by design

Scalable

Across segments

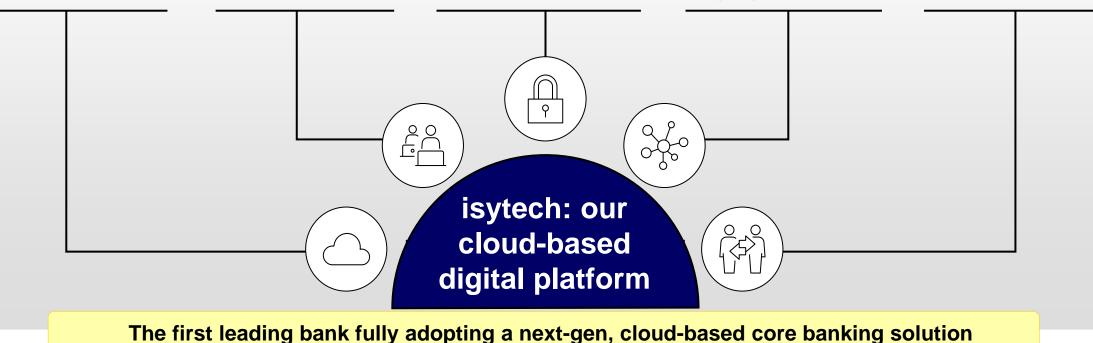
Across products

geographies

Across

Always-on

- 24/7/365
- Real-time
- Instant responses
- Omnichannel



A new digital bank with an innovative customer experience delivered in less than 12 months

>

Unique digital customer experience...

... already appreciated by the market

<3 minutes
average onboarding time</pre>

<30 clicks

required to open an account

Immediately active

accounts and cards for client banking needs



- **Leading digital capabilities:** isybank user interface based on ISP's award-winning app defined by Forrester as "Global Mobile Banking Apps Leader"
- Top-notch customer security thanks to the ISP control framework

Qorus

JS Qorus Banking Innovation Award 2023

CIO+ITALIA CIO+ Italia Award 2023

>40% of total sales to retail ISP Group customers already digital⁽¹⁾ today

~300,000 migrated customers⁽²⁾

~60,000 accounts opened by new customers

~400 new clients/day

~25m transactions completed

~€1.7bn customer deposits



(2) ISP customers already not using branches. Second customer migration planned in mid-March 2024

isybank

⁽¹⁾ Self and remote offering ("offerta a distanza")

2022-2025 Business Plan proceeding at full speed

Product offering broader and more innovative than digital challengers

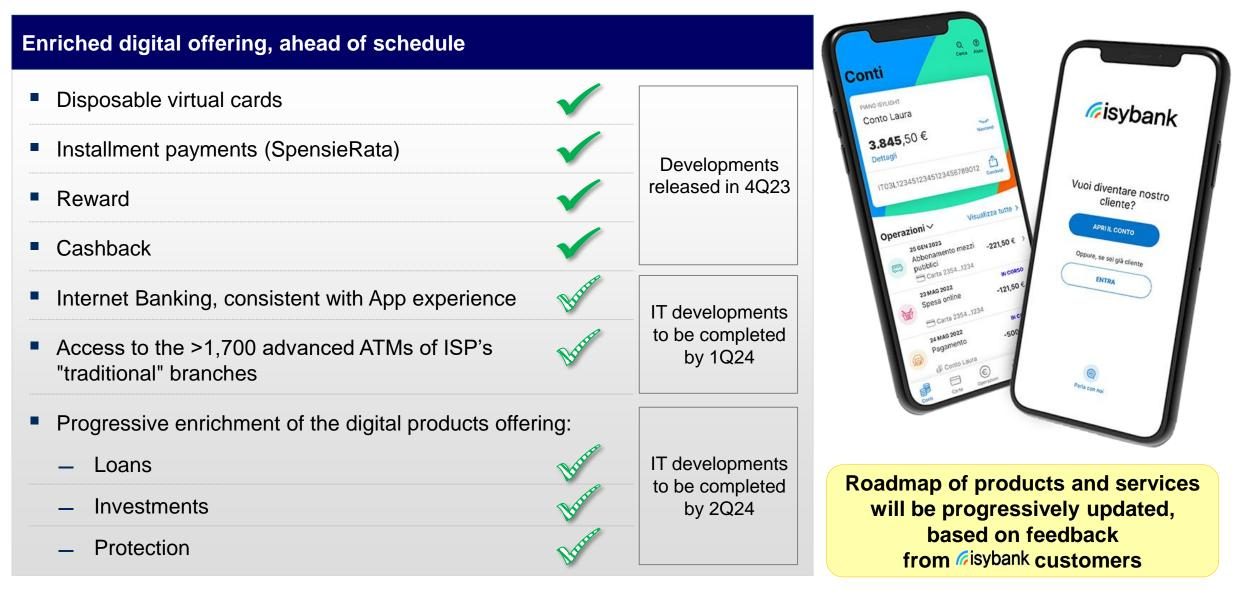
(isybank

Product off	roduct offering broader than digital challengers ⁽¹⁾					
Fully accessibl in continuous e	e product catalogue, evolution ⁽²⁾	<i>is</i> ybank 🧖	Peer 1	Peer 2	Peer 3	Peer 4
	Debit cards	\checkmark	\checkmark	\checkmark	\checkmark	\checkmark
Cards	Cards in eco-sustainable material	\checkmark	×	×	×	×
	EU and extra-EU withdrawals	\checkmark	~	~	~	~
	Transfers	\checkmark	~	~	~	~
_	Tax incentives related transfer	\checkmark	×	×	×	\checkmark
Payments	Payments from account to account	\checkmark	~	~	×	~
so D	Payments to Public Administration	✓ ⁽³⁾	(4)	(4)	(4)	~
	Salary advance	\checkmark	×	\checkmark	\checkmark	\checkmark
Credit	Personal loans	\checkmark	×	×	\checkmark	\checkmark
	Mortgages	\checkmark	×	×	×	×

... delivered through the most innovative tech platform in the market: ready to succeed even against fintechs

- (1) Sample: BBVA Italy, Hype, N26 Italy and Revolut Italy
- (2) E.g., to be complemented with credit cards, prepaid cards, simple protection products
- (3) Including MAV, F24, Pago PA
- (4) Partial functionalities

2022-2025 Business Plan proceeding at full speed Accelerated the development of isytech's innovative digital features, further enriching the *isybank* customer experience



*k*isybank: a unique approach coupling digital with the human touch of ISP's Digital Branch



An innovative digital bank business model with <30% Cost/Income:

- Progressively scalable to the entire Group
- Key enabler to speed-up/increase branch network rationalisation beyond what is already planned

Al program at scale with strong benefits for the Group



Dedicated progra	m to adopt AI at scale…	with strong bene	nts for the Group
	Group-wide adoption of AI through the development of AI use cases favouring:	Al use cases, #	x Dedicated AI special
	 Better commercial effectiveness (examples of use cases underway/live: pricing 	,	
	optimisation through one-to-one pricing based on AI models, marketing propensity		~150
	intelligence to identify cross/up-selling opportunities analysing purchasing behavioural patterns)		
Holistic impact	 Operational efficiency (e.g., conversational platform, with 80% of conversations already 		
	managed end-to-end, chatbot, controls)		
	 Strengthened Risk management (e.g., cyber security, cyber fraud, AML, VaR), 		77
	regulatory analysis (ISP is the first European bank to use AI for regulatory analysis thanks	70	
	to Aptus.AI) and ESG (e.g., Real Estate management)		
	Skills and solutions sourcing with:		
Partnerships	 Third-party agreements (e.g., Google, Microsoft, iGenius) 	35	
and agreements	- Partnerships with Academia (e.g., Normale di Pisa, London City University & Fujitsu		
	Laboratory of Europe, ZHAW Zurich University of Applied Sciences, Bicocca University)		
	 CENTAI, ISP research center for artificial intelligence 	30.6.23 30.9.23	31.12.23 2025
	Ethical principles of responsible adoption through:	50.0.25 50.9.25	31.12.23 2023
Responsible	 Clear responsibility of business owner and guaranteed human presence in the loop 	Υ	
and effective	 Guardrail adoption ensures data quality, fairness and explainability 	~150	~300
adoption	>300 resources involved in AI Project and Cloud Center of Excellence		
	Rationalised solutions/tools to empower ISP People	~€100m additional co	

Completed the activities of the GenAl Laboratory with trials already concluded in several areas (e.g., HR support, regulatory analysis, technical support and coding) and first adoptions planned for 2024

INTESA 🚾 SANPAOLO

Plan, not including potential upside

from the adoption of generative AI solutions

Growth in Commissions, driven by Wealth Management, Protection & Advisory (1/5)

Key highlights

Growth in Commissions, driven by Wealth Management, Protection & Advisory



- Direct Advisory as part of our Direct Provide the advisory of direct bankers operating remotely and supported by BlackRock's Aladdin Robo4Advisory platform. Direct Advisory completes the existing offer which also includes "Advanced Trading" (operating in over 50 cash and derivatives markets), and "In-Self Investments" (to operate independently on a selected set of sustainable funds and wealth management products created by Fideuram Asset Management). Cash Deposits added to the offering to complement wealth management product solutions. Fideuram Direct promoted to customers of the traditional networks, both for Advanced Trading and for Direct Advisory, based on customer preferences and operational characteristics. Launched at the end of 2023 the multimedia campaign to promote Fideuram Direct
- Alpian the first Swiss private digital Bank is operational as a mobile-only platform providing multi-currency, wealth management and financial advisory services with experienced consultants; the offer has been enriched with In-Self configurable mandates and Apple Pay
- New dedicated service model for Exclusive clients fully implemented
- Enhancement of the product offering (new AM/Insurance products) and further growth of the advanced advisory service "Valore Insieme" for Affluent and Exclusive clients: ~58,000 new contracts and €18.4bn in Customer financial asset inflows in 2023, also thanks to a new range of products introduced during 2023
- Launched in March 2023 the first co-badge debit card in Italy (in eco-sustainable material), dedicated to business customers, equipped with a dual circuit (Bancomat®, PagoBancomat® and MasterCard or Visa) and Instant Issuing service that can be activated from the website and App; the Instant Issuing function was extended at the end of June to the sale of cards in branches and through remote offerings
- Intesa Sanpaolo was the first Bank in Italy to offer Nexi SoftPOS in 2023, a solution allowing contactless digital payments from smartphones/tablets without a card payment machine (POS terminal)
- Introduction of new functionalities of Robo4Advisor by BlackRock to generate investment advice on selected products (funds, insurance products and certificates) to support relationship managers
- Adoption of the BlackRock Aladdin Wealth and Aladdin Risk platforms for investment services: Aladdin Wealth module for BdT and Fideuram Aladdin Risk and Aladdin Enterprise module for the Asset Management Division and FAM/FAMI⁽¹⁾
- New features for UHNWI⁽²⁾ client advisory tools, strengthening of service model for family offices. Released the new We Add advanced advisory service for the Intesa Sanpaolo Private Banking network and the new Aladdin Robo4advisory functions for the Fideuram networks. The integration of ESG principles into the current advisory models is progressively evolving. Launched the process to define the new single divisional consultancy model, which will natively envisage the full integration of sustainability principles
- Ongoing enrichment of the alternative funds offering from leading international players through partnerships with specialised platforms

(1) Fideuram Asset Management/Fideuram Asset Management Ireland(2) Ultra High Net Worth Individuals

Growth in Commissions, driven by Wealth Management, Protection & Advisory (2/5)

Key highlights On 1.1.23 completed the merger of the two Private Banks in Luxembourg with the new Intesa Sanpaolo Wealth Management (ISWM) fully operational. Together with the Division's Swiss Hub, ISWM will contribute to the growth of fee income abroad Signed a strategic partnership with Man Group to create innovative investment opportunities for Fideuram-ISPB clients. The partnership will focus on a broad range of alternative and strictly long-term investment strategies using cutting-edge technologies Acquired 100% of Carnegie Fund Services SA, an active player in the distribution of funds, incorporated into Reyl on 1.1.24 Enriched Eurizon offering dedicated to captive and third-party distributors and launched multiple new asset management and insurance products (e.g. **Growth in** dedicated offer for clients with excess liquidity, capital protection, protected mutual funds with predefined amount at maturity, PIR compliant mutual funds, thematic mutual funds, fixed income mutual funds, funds with increasing exposure to the equity component). Eurizon acquired new traditional and private Commissions, market mandates from institutional third parties driven by Wealth Continued enhancement of ESG product offering for asset management and insurance, with a ~74%⁽¹⁾ penetration on total AUM Management, Continued commitment of Eurizon to financial education, ESG training activities (towards distributors and in the academic field) and stewardship (activated **Protection & Advisory** Voting Disclosure Service on Eurizon website) Launched the new IMI C&IB organisational set-up, with a focus on strengthening client advisory activities and Originate-to-Share business Continued focus on origination and distribution activities in Italy and abroad, with acceleration of the Originate-to-Share model, while strengthening the Institutional client franchise Enriched the commercial offer of "Soluzione Domani", dedicated to senior customers (over 65 years old and caregivers) through the launch of the Senior Hub ("SpazioxNoi"). In the first phase, the initiative envisages the opening of a multi-service centre dedicated to active aging, well-being and social aggregation Finalised the purchase of 26.2% of Intesa Sanpaolo RBM Salute shares, anticipating the exercise of the two call options, initially set for 2026 and 2029 Launched a new digital plan focused on telemedicine and online booking of medical services at InSalute Servizi – an Intesa Sanpaolo Insurance Division company. Since 1.1.24, InSalute Servizi has become the TPA (Third Party Administrator) of the ISP Group Health Fund, with nearly 245k people assisted and more than 1m annual reimbursement claims Launched digital platform "IncentNow" for enterprises to provide information to Italian companies and institutions on the opportunities offered by public tenders related to the "Piano Nazionale di Ripresa e Resilienza"⁽²⁾ Launched webinars and workshops with clients aimed at educating and sharing views on key topics (e.g., digital transition)

(1) Eurizon perimeter – funds and AM products pursuant to art.8 and 9 SFDR 2019/2088
 (2) National Recovery and Resilience Plan

Growth in Commissions, driven by Wealth Management, Protection & Advisory (3/5)

Key highlights Developed commercial initiatives to support clients in different sectors (e.g. Energy, TMT, Infrastructure) to optimise the incorporation of European and Italian postpandemic recovery plans Launched the Group's first Private Debt Fund, a partnership between ISP and Eurizon Capital Real Assets (ECRA), to support the development of SMEs through innovative financial solutions supporting the real economy and sustainable transition processes Go live of Cardea, an innovative and digital platform for financial institutions Strengthening the corporate digital platform (Inbiz) in the EU with focus on Cash & Trade, leveraging the partnership approach with Fintechs Growth in Ongoing upgrade of Global Markets IT platforms (e.g. equity), started commercial activities to strengthen the equity business and launched the European Equity Research coverage Commissions. Launched an ESG value proposition initiative for the corporate and SME segments of Group banks in Slovakia, Hungary, Croatia, Serbia and Egypt. Identified driven by Wealth priority sectors for which the definition of a commercial strategy aimed at improving the ESG offer is underway, in markets where the International Subsidiary Banks Management, Division operates. As part of the S-Loan offer, launched a project for the creation of a financing (multi-country) product dedicated to the achievement of green objectives **Protection & Advisory** Ongoing development of synergies - in Global Market, Structured Finance and Investment Banking - between IMI C&IB and Group banks in Slovakia, Czech Republic, Hungary and Croatia with a significant increase in business and pipeline since the start of the Business Plan. Expansion in progress of the IMI C&IB Synergy Project to other markets ESG advisory to corporates to steer the energy transition through a scalable approach, with a focus on energy, infrastructure and the automotive & industrial sectors. also through supply chain agreements with specialised partners and integrating working capital funding solutions Finalised the Master Cooperation Agreement with a leading insurance group to distribute bancassurance products in Slovakia, Croatia, Hungary, Serbia and Slovenia and signed the Local Distribution Agreements Launched "Confirming" factoring product in five additional markets (Slovakia, Serbia, Romania, Slovenia and Albania) and finalised the first deals in each country Launched a project between the International Subsidiary Banks Division (ISBD) and the Banca dei Territori Division to further enhance cross-border business opportunities for mid-corporates operating in markets where foreign subsidiaries are present. In the first phase, the program involves the banks in Slovakia, Hungary, Romania, the Agribusiness Department and some Regional Governance Centres of Banca dei Territori. The extension to other geographies (Albania, Croatia, Slovenia, Serbia) and Regional Governance Centres is underway Launched a project between the International Subsidiary Banks Division (ISBD) and the Private Banking Division for the definition and implementation of a new Service model for High Net Worth Individuals (HNWI) of ISBD, specifically tailored for entrepreneurs with advanced asset management needs In October 2023, signed the contract to acquire 99.98% of First Bank, a Romanian commercial bank focused on SME and retail customers. The acquisition, to be approved by the competent authorities, will strengthen ISP's presence in Romania and offer new opportunities for Italian corporates



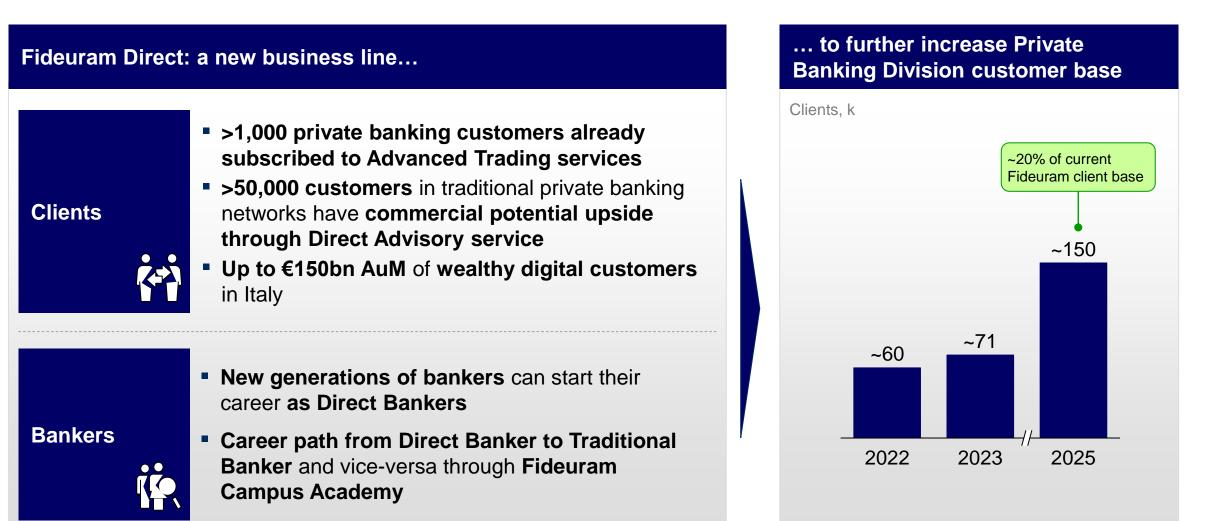
A unique Digital Wealth Platform for customers seeking to invest remotely in listed markets and asset management products enabled by state-of-the-art technology

	Advanced Trading	In-Self Investments	Direct Advisory
Overview	Professional platform for heavy-trader and expert users in >50 cash and derivatives	 Access to ~150 sustainable funds among the best international asset managers 	 Team of financial advisors available anytime - anywhere (by appointment, remotely, via app)
	markets Sophisticated real-time model with contact and execution desks with >15 years of experience	 Online investments in pre-built ESG portfolios managed by Fideuram Asset Management 	 Enhanced advisory tools and features, such as Aladdin's Robo4Advisory platform
Recent developments	Expansion of trading instruments with ~700 securities and ~9,000 derivatives added	 Introduction of Cash Deposit for short- term liquidity management 	 Scale-up of Direct Advisory (advanced advisory services)
	Strengthened the international news service	 New desk for commercial and operative support for Premium clients 	Certificates added to the product offering
Key figures	~8,300 clients operating in trading +16% growth in number of transactions ⁽¹⁾	 ~9,500 clients utilising in In-Self investments 	 ~200 new clients in the first months and ~7,000 clients from the network in view of self/advisory
			3 Direct Banker Teams when fully operational

Significant developments for all D EIRECT services with €2.65bn AuM and ~71k clients as at 31.12.23

FIDEURAM

Growth in Commissions, driven by Wealth Management, Protection & Advisory (5/5)



FIDEURAM

2022-2025 Business Plan proceeding at full speed



Significant ESG commitment, with a world-class position in Social Impact and strong focus on climate (1/4)

- Expanding food and shelter program for people in need to counter poverty by providing concrete aid throughout the Italian territory and abroad supporting the humanitarian emergency in Ukraine. In 2022-2023, >36.8m interventions carried out, providing ~30m meals, ~3.3m dormitory spaces, >3.2m medicine prescriptions and >446,000 articles of clothing
- Employability:
 - "Giovani e Lavoro" program aimed at training and introducing more than 3,000 young people to the Italian labour market in the 2022-2025 Business Plan horizon.
 >6,300 students (aged 18-29) applied for the program in 2023: >2,000 interviewed and ~920 trained/in-training through 37 courses (>3,900 trained/in-training since 2019).
 ~2,400 companies involved since its inception in 2019. The third edition of the "Generation4Universities" program, started in May and ended in December involved 94 students, 36 universities and 22 Italian corporations as partners
 - The first three editions of "Digital Restart" a Private Banking Division program aimed at training and placing in the labour market unemployed people aged 40-50 through the financing of scholarships for the Master in Data Analysis, which trains professionals to analyse and manage data and information to support the decision-making process – were concluded in 1H23, involving 75 participants, of which 49 found new employment

Inequalities and educational inclusion:

- Educational inclusion program: strengthened partnerships with main Italian universities and schools: >1,180 schools and >7,760 students involved in 2023 to
 promote educational inclusion, supporting merit and social mobility (~2,240 schools involved in 2022-2023)
- Launched in April 2023 "Futura", a new program promoted by Save the Children, Forum Disuguaglianze e Diversità and Yolk, with the collaboration of ISP, against female educational poverty, educational failure and early school leaving. The pilot project started and will run for two years in 3 territorial areas with socio-economic disadvantages. It will promote growth and autonomy paths through personalised training courses for 300 girls and young women, including 50 young mothers. ~130 training courses already activated
- In Action Esg NEET: a social impact initiative launched by the Insurance Division in early 2022 and dedicated to the promotion and inclusion of NEET youth and other fragile categories in the world of work. The initiative, in partnership with Dynamo Academy, aims to train young NEETs in professions in the area of caring. To date, the program has seen the launch of 8 classes in Tuscany, Campania and Lazio, involving a total of 112 young people. The success of the initiative is monitored quarterly through the timely survey of the employment status of graduated students; initial data show that 77% of NEETs have found a job and/or have resumed their studies within a few months after the end of the course



- Social housing: enhancement of the Group's ongoing initiatives in terms of promoting housing units, also identifying some new partnerships with leading operators in the sector, to achieve the Business Plan targets (promotion of 6k-8k units of social housing and student bed places)
- Disbursed €5.5bn⁽¹⁾ in social lending and urban regeneration in 2023 (~€14.8bn in 2022-2023, €25bn cumulative flows announced in the Business Plan)
 - Lending to the third sector: in 2023, granted loans supporting non-profit organisations for a total of €252m (€591m in 2022-2023)

Strong focus on financial inclusion

Unparalleled

address social

support to

needs

- Fund for Impact: in 2023, €71m made available to support the needs of people and families to ensure wider and more sustainable access to credit, with dedicated programs such as: per Merito (credit line without guarantees to be repaid in 30 years dedicated to university students, studying in Italy or abroad), mamma@work (loan to discourage new mothers from leaving work and supporting motherhood in the first years of life of the children), per Crescere (funds for the training and education of school-age children dedicated to fragile families), per avere Cura (lending to support families taking care of non self-sufficient people) and other solutions (e.g. Obiettivo Pensione, per Esempio)
- Program for Urban Regeneration: in 2023 committed €639m in new loans to support investments in housing, services and sustainable infrastructure, in addition to the most important urban regeneration initiatives underway in Italy (>€1.2bn in 2022-2023)



Significant ESG commitment, with a world-class position in Social Impact and strong focus on climate (2/4)

- Gallerie d'Italia, the 4 venues of Intesa Sanpaolo's museum, in Milan, Naples, Turin and Vicenza. In 2023:
 - ~680,000 visitors (with free admission up to the age of 18)
 - 11 new exhibition projects, including photography exhibits in Turin commissioned by the Bank on ESG issues (JR-Déplacé.e.s on the great migrations and social fragility; Luca Locatelli. The Circle on the Circular Economy, Cronache d'acqua on climate change with a focus on Italy) and in Milan the Moroni exhibit under the High Patronage of the President of the Republic for Bergamo Brescia Italian Capital of Culture 2023
 - Free educational and inclusive activities: ~3,670 workshops for schools, over 83,000 students; ~520 courses for fragile groups, ~6,620 participants
 - Museums as spaces for the community: ~1,080 tours and activities for adults and families and ~370 cultural events and initiatives attended by 49,850 people
 - Art & People project: initiatives aimed particularly at the people of the Group that enhance art collections regarding the themes of accessibility, gender identity, appreciation of differences
- Advanced training and projects regarding cultural professions: the Executive Courses of Gallerie d'Italia Academy (3rd ed. of Management of Artistic Cultural Heritage and Corporate Collections course; 1st ed. of Florence-Naples: the Art of Exhibition-making course); projects with students from IED-European Institute of Design, IAAD-Institute of Applied Art and Design, Scuola Holden. The Euploos Project continues for the digitisation of the works of the Department of Drawings and Prints of The Uffizi
- Continuous commitment to culture
- Restituzioni: work continues on the organisation of the 20th edition (2025) involving 115 works of art of the national heritage to be restored, 50 protection bodies under the Ministry of Culture, 57 restoration laboratories
- Partnerships, working alongside the country's public and private institutions: Bergamo Brescia Italian Capital of Culture 2023 (11.6m visitors), the exhibition at Palazzo del Quirinale in Rome featuring the bronzes of San Casciano, the modern and contemporary art fairs Artissima in Turin and Miart in Milan, Salone Internazionale del Libro in Turin, Festival Internazionale di Fotografia in Cortona, the exhibition of the City of Milan in Palazzo Marino; cultural, social and training projects shared with Foundations: Fondazione Compagnia di San Paolo, Cariplo, Cariparo, CR Firenze, CR Cuneo, CR Forlì; collaborations with the main national museums, from the Pinacoteca di Brera in Milan to the Palazzo Strozzi in Florence, to the Museo Archeologico Nazionale in Naples; 8 ongoing Art Bonus restoration and redevelopment projects (from the Museo Egizio in Turin to the new GAMeC museum in Bergamo)
- Proprietary art collections: 363 works requested on loan to 73 exhibitions in Italy and abroad; 52 works on free loan; 132 restorations; initiatives to enhance the value of collections linked to communities in cooperation with local institutions (from Pistoia with Fondazione Caript to Arezzo with Fondazione Bruschi)



- Historical Archives: activities continued on traditional, hybrid and native digital archives related to the preservation, restoration, digitisation, cataloguing and release for public use, also using the most advanced technologies available, of both the Bank's Archives and the Publifoto Archive
- Digital enhancement: production of original content on the web and social channels of Gallerie d'Italia and the Group to involve increasingly broad and diversified target audiences
- Innovation projects: 204 innovation projects released in 2023 by Intesa Sanpaolo Innovation Center (ISPIC) for a total of 405 released since 2022 (~800 innovation projects expected in the 2022-2025 Business Plan)
- Initiatives for startup growth and the development of innovation ecosystems:
 - Turin: ISPIC renewed the partnership with Fondazione Compagnia di San Paolo, Fondazione Sviluppo e Crescita CRT and Techstars to continue to support the growth of the innovation ecosystem and strengthen Turin's strategic positioning as an attractive international hub, by signing a new two-year Memorandum of Understanding. Thanks to this partnership, "Techstars Transformative World Torino" was launched, a new acceleration program on trend setting-advanced technologies, which follows the previous programs on smart mobility and smart cities. In December, 12 startups (>300 applications) were selected for the first program to be started in February 2024. Since launch in 2019, 57 accelerated startups, >70 proofs of concept and other contractual collaborations, >€85m capital raised and ~550 new resources hired
- Florence: launched in November the call for the 3rd class, starting in March 2024, of the three-year program "Italian Lifestyle Acceleration Program", managed by Nana Bianca, in partnership with Fondazione CRFI. Since launch in 2021⁽¹⁾, 12 Italian startups accelerated, 50 proofs of concept and other contractual collaborations, ~€4m capital raised and >100 new resources hired after acceleration
- Naples: launched in January 2024 the call for the 3rd class of the three-year acceleration program on Bioeconomy "Terra Next", with Cassa Depositi e Prestiti, Cariplo Factory, local corporate and scientific partners and the patronage of the Ministry of Environment and Energy Security. Since launch in 2022⁽¹⁾, 15 startups accelerated, >110 proofs of concept and other contractual collaborations, ~€0.8m in capital raised
- Venice: in October, ended the 1st class of the three-year program "Argo" (Hospitality and Tourism), sponsored by Banca dei Territori Division and ISPIC, developed by Cassa Depositi e Prestiti, LVenture and with the collaboration of the Ministry of Tourism, with 7 startups accelerated⁽²⁾, 2 proofs of concept and other contractual collaborations, ~€1.3m capital raised. In December 2023, launched the call for the 2nd class
- ISPIC is supporting Banca dei Territori Division in the three-year programs "Next Age" (focused on the Silver Economy, launched the call for the 3rd class in January 2024), and "Faros" (focused on the Blue Economy, the 2nd class will end in February 2024). The programs are promoted by Cassa Depositi e Prestiti and managed by AC75 Startup Accelerator and A|cube, respectively
- Up2Stars: in progress the 2nd edition of the initiative developed by the Banca dei Territori Division with the support of ISPIC, aimed at 40 startups on four vertical pillars (Watertech; Renewable energy and energy efficiency; Artificial intelligence for business transformation; IoT, infrastructure and mobility). In progress the acceleration of the 10 startups on the 2nd pillar "Renewable energy and energy efficiency"; and closed the call on the 3rd pillar "Artificial intelligence for business transformation". A total of ~200 applications received in 2023 for the three calls







Significant ESG commitment, with a world-class position in Social Impact and strong focus on climate (3/4)

	In Action ESG CLIMATE: completed the 2 nd edition of the initiative developed by the Insurance Division with the support of ISPIC, for the development of new solutions to combat climate change and support the green transition through technological innovation and development of new business models. In July, 4 companies (~140 candidates) were awarded with a total amount of ~€600k. In the two editions, 7 companies overall awarded a total amount of €1.1m. Concluded the monitoring process of the 2022 winners that completed the awarded projects within the defined timeframes, also recording significant growth both in revenue and attractiveness to external investors
Promoting innovation (2/2)	 Development of multi-disciplinary applied research projects: 16 projects in progress (8 in the neuroscience field and 8 in the AI and robotics field). Since 2022, 10 industrialisations realised. In particular, in 4Q23 launched 8 projects (12 in 2023 and 19 since 2022), among which 3 research projects on AI with CENTAI and Intesa Sanpaolo Units, 2 projects - in the field of robotics and neuroscience - activating the new PNRR tool "Innovative PhD", and 1 project in the neuroscience field on climate change topics. In addition, 2 patents obtained for industrial inventions in the field of AI (3 since 2022) In 4Q23, completed 3 projects (10 in 2023), among which 1 project based on AI, in collaboration with CENTAI, IMI C&IB Division and a corporate client, aimed at creating and managing a hedging portfolio
	 strategy, and 1 project in the neuroscience field aimed at supporting IMI C&IB Division in implementing intervention strategies to increase cognitive flexibility and logical-strategic reasoning Business transformation: since 2022, 43 corporates involved in open innovation programs, of which 6 involved in projects focused on Circular Economy transformation. In 4Q23 ISPIC, as part of the partnership with TIM, collaborated on the "TIM AI Challenge", open innovation program aimed at identifying innovative solutions in the field of AI, and also contributed to the paper "<i>L'intelligenza Artificiale in Italia</i>" issued by the TIM Research Center. In 2023, completed 3 tech tours for corporates/startups in Tel Aviv (Smart Mobility Tech Tour), San Francisco (in connection with SMAU, at INNOVIT with the collaboration of ITA – Italian Trade Agency) and, in 4Q23, in the Greater Bay Area (Greater Bay Area Roadshow)
	Diffusion of innovation mindset/culture: in 2023, 36 positioning and match making ⁽¹⁾ events held (13 in 4Q23) with >3,000 participants (since 2022, 68 events with >5,200 participants). In 4Q23 ISPIC moderated, with Intesa Sanpaolo, the panel "How to accelerate the transition towards Circular Economy and its impact on Technologies, Finance and Industries" in a side event at COP28 Dubai. In 2023, ISPIC released 9 innovation reports on technologies and trends and 6 other publications on innovation topics (30 since 2022)
- E	• Neva SGR in 2023, ~€31m investments in startups, >€85m since 2022. Presented the new Neva II Global and Neva II Europe funds that will be launched in the second half of 2024
	 Following the Group's adherence to Net-Zero alliances (NZBA, NZAMI, NZAOA and NZIA)⁽²⁾:
	 In February 2022, interim 2030 targets set for 4 high-emitting sectors (Oil & Gas, Power Generation, Automotive and Coal Mining published in the 2022-2025 Business Plan
	 The first annual reporting as at 31.12.22 on the 4 sectors' absolute financed emissions show a decrease of 62% compared to 31.12.21. New reporting on financed emissions to be presented within the 2023 TCFD/Climate Report (March 2024)
	- Target setting exercise continued in 2023 on new sectors, together with the elaboration of data and documentation to be submitted by March 2024 to obtain the SBTi validation
Accelerating	 In October 2022, Eurizon Capital SGR, Fideuram Asset Management SGR, Fideuram Asset Management Ireland and the Intesa Sanpaolo Vita Insurance Group published their first interim targets⁽⁴⁾ In May 2023, Intesa Sanpaolo Vita Insurance Group submitted its annual report on progress to NZAOA. In September 2023, Eurizon Capital SGR, Fideuram Asset Management SGR e Fideuram Asset Management Ireland completed their annual report on progress, submitted on the PRI platform
commitment	 Ongoing active engagement (among others):
to Net-Zero	 Participation in GFANZ⁽³⁾, NZBA, NZAOA, NZIA, IIGCC⁽⁵⁾, PRI workgroups/workstreams, with contribution to relevant publications and dedicated case studies
	 Eurizon Capital SGR, Fideuram Asset Management SGR and Fideuram Asset Management Ireland: the individual and collective engagement process was activated through participation in the Net Zero Engagement Initiative (NZEI), and Climate Action 100+ and Nature Action 100
11	- In June 2022, ISP became an investor signatory of CDP
Ŭ	- During 2023, Eurizon supported CDP's Non Dislosure Campaign and CDP's Science-Based Targets Campaign to promote environmental transparency and the setting of science-based targets by companies
¢	 Launched "Think Forestry", a project for reforestation and the preservation of natural capital aimed at promoting environmental sustainability (planting and preserving 100 million trees through the combined efforts of the Bank and client companies) and transitioning to a zero-emissions economy

- (1) Positioning event: event in which a leading player illustrates innovation topics; match-making event: event which fosters a match between supply and demand of innovation
- (2) In 4Q21 adhesion to Net-Zero Banking Alliance, Net-Zero Asset Managers Initiative, Net-Zero Asset Owner Alliance and Net-Zero Insurance Alliance
- (3) Glasgow Financial Alliance for Net-Zero
- (4) Please refer to https://group.intesasanpaolo.com/content/dam/portalgroup/repository-documenti/sostenibilt%C3%A0/comunicati-stampa/2022/PR_Obiettivi%20Net_Zero_wealth_management_Gruppo_ISP.pdf
- (5) Institutional Investors' Group on Climate Change

2022-2025 Business Plan proceeding at full speed



Significant ESG commitment, with a world-class position in Social Impact and strong focus on climate (4/4)

~€44.9bn disbursed in the period 2021-2023 out of the €76bn in new lending available for the green economy, circular economy and green transition in relation to the "2021-2026 Piano Nazionale di Ripresa e Resilienza"(1) ~€1.7bn of Green Mortgages in 2023 (€4.3bn in 2022-2023) out of the €12bn of new Green lending to individuals throughout the 2022-2025 Business Plan €8bn circular economy credit facility announced in the 2022-2025 Business Plan. In 2023. 366 projects assessed and validated for an amount of ~11.7bn: granted ~€7.2bn for 242 transactions (of which €4.8bn related to green criteria) and €5.6bn disbursed, taking into account previously granted amounts (of which €4.7bn related to green criteria). Overall, since 2022, 786 projects assessed and validated for an amount of >€20.8bn, granted 472 transactions for an amount of >€12bn (of which €7.4bn related to green criteria), with €8.7bn disbursed taking into account projects-previously agreed (of which €6.9bn related to green criteria). In April, updated the criteria for accessing the plafond for the circular framework according to the criteria of the Ellen MacArthur Foundation (EMF), and for the green framework in line with Intesa Sanpaolo's Green, Social & Sustainability Bond Framework. The activities of ISPIC to support the management of Intesa Sanpaolo's partnership with EMF are in progress. In 2023, ISPIC and EMF collaborated with Eurizon Capital SGR in the production of the white paper "Identification of leading companies in the transition to the Circular Economy". ISPIC and Intesa Sanpaolo (IMI C&IB Division) signed a Memorandum of Understanding (MoU) with the Ministry of Economy of the UAE to promote the adoption of circular economy principles and to design and implement, with Cariplo Factory, the country's circular ecosystem Activated 13 ESG Laboratories (in Venice, Padua, Brescia, Bergamo, Cuneo, Bari-Taranto, Rome, Naples-Palermo, Milan, Turin and Florence), physical and virtual meeting points to support SMEs in • approaching sustainability, and evolution of the advisory services offered by partners (e.g. Circularity, Nativa, CE Lab and others) Supporting Continued success of the S-Loan product range dedicated to SMEs to finance projects aimed at improving their sustainability profile (on 6 product lines: S-Loan ESG, S-Loan Diversity, S-Loan Climate clients Change; S-Loan Agribusiness, S-Loan Tourism and S-Loan CER). Disbursed ~€1.7bn in 2023 (~€5.2bn since launch in July 2020) through Digital Loans (D-Loans) aimed at improving the digitalisation of companies: €25m disbursed since launch in October 2021 the Suite Loans aimed at incentivising investments in the redevelopment/improvement of hotel facilities and accommodation services: €12m disbursed since launch in December 2021 **ESG/climate** Completed the implementation of the ESG/Climate evolution of the Non-Financial Corporate credit framework, leveraging on ESG sectoral assessment and ESG sectoral strategy, ESG scoring at counterparty level and new guidelines on sustainable products; defined the methodology of analysis of the transition plan of Oil & Gas, Power Gen and Automotive customers and gradual extension to other transition Net Zero sectors Completed activities to verify the alignment of existing portfolios (mortgages, bonds, non-financial corporate lending) to the EU taxonomy criteria for the first disclosure of the Green Asset Ratio. Defined new • business actions for the purpose of steering the metric ESG advisory to corporates to steer the energy transition through a scalable approach, with a focus on energy, infrastructure and the automotive & industrial sectors Significant development of the ESG value proposition initiative for Corporate, SME and Retail segments in all the banks of the International Subsidiary Banks Division⁽²⁾ Enhancement of ESG investment products for asset management with penetration increasing to ~74% of total AuM⁽³⁾; continued expansion of IBIPs⁽⁴⁾ product catalog of new Art.8 products; increase in • investment options (art. 8 and 9 of SFDR) underlying the insurance products available to customers to ~80.4% (2023) Continuous commitment to Stewardship activities: in 2023, Eurizon Capital SGR took part in 1,413 shareholders' meetings (of which 93% are issuers listed abroad) and 592 engagements (of which 40% on • ESG issues) The "ESG Ambassador" role was established – for the first phase 34 Private Bankers, selected among the approximately 6,000 belonging to the Fideuram and Intesa Sanpaolo Private Banking Networks on the basis of their attention to ESG issues - with the aim of promoting a culture of sustainability in the territories to which they belong, promoting sustainable behavior and representing a listening point for the needs of customers and Private Bankers Reinforced ISP ESG governance, with the Risks Committee becoming the Risks and Sustainability Committee with enhanced ESG responsibilities since April 2022

(1) 2021-2026 National Recovery and Resilience Plan

- (2) Excluding Moldova and Ukraine
- (3) Eurizon perimeter funds and AM products pursuant to art.8 and 9 SFDR 2019/2088
- (4) Insurance Based Investment Products

The only Italian bank included in the Dow Jones Sustainability Indices

Leading ESG position in the main sustainability indexes and rankings

Top ranking⁽¹⁾ for Sustainability

/	_^	
(
	E	,

First bank in Europe and second world-wide in **2024 Corporate Knights** "Global 100 Most Sustainable Corporations in the World Index"

Ranked first among peer group by Sustainalytics (2024 ESG Industry Top rated and 2024 ESG Regional Top rated)

In September 2023, ISP was ranked the first bank in Europe in the **Refinitiv D&I Index**

In the 2023 ranking by **Institutional Investor**, ISP was **confirmed first in Europe** for ESG aspects

	Bloomberg ⁽²⁾		CDP ⁽³⁾		MSCI 🌐			S&P Global	MC	ANNESTAR SUSTAINALYTICS
	74	000	A	nnn		AA	BBVA	84	000	10.9
BBVA	67	🗱 UBS	A	SOCIETE GENERALE		AA	santander	80	💋 UniCredit	14.2
💋 UniCredit	66	Santander	A	BBVA		AA	000	78	Nordea	15.8
8	63	\$	A-	5		AA		73	SOCIETE GENERALE	19.6
HSBC_	63	LLOYDS BANK	A-	ING		AA	🗱 UBS	69	Santander	19.7
Santander	61	Marclays	A-	Same		AA	SOCIETE	69	ING	20.9
💥 UBS	61	SOCIETE GENERALE	В	🗱 UBS		AA	Nordea	66	BBVA	22.3
	60	BBVA	В	Santander		AA	BARCLAYS	60		22.9
BARCLAYS	59	💋 UniCredit	В	LLOYDS BANK		AA	💋 UniCredit	56	BARCLAYS	23.8
	₅ 59		В	HSBC		AA	LLOYDS BANK	55	27	24.6
	58	HSBC	В	BARCLAYS		AA		55	HSBC	24.7
	55	Nordea	В			AA	HSBC_	55		24.9
	53	/	В	Nordea		AA		55		26.0
ING	53		В			AA	\$	50	X	26.5
	53		С	💋 UniCredit		AA		44	🗱 UBS	27.5
Nordea	49	ING	N/S		A		ING	43		27.9

ISP included in all main indexes:



(1) ISP peer group

(2) Bloomberg Disclosure Score

(3) Ranking refers to 2022. 2023 results will be updated in 2024

Source: Bloomberg ESG Disclosure Score (Bloomberg as at 23.1.24), CDP Climate Change Score 2022 (<u>https://www.cdp.net/en/companies/companies/companies/scores</u>); MSCI ESG Score (<u>https://www.msci.com/esg-ratings</u>) data as at 23.1.24; S&P Global ESG Score (<u>https://www.sustainalytics.com/esg-ratings</u> as at 23.1.24); Sustainalytics score (<u>https://www.sustainalytics.com/esg-ratings</u> as at 23.1.24)

Our People are our most important asset

~3,000 professionals hired since 2021 ~3,850 people reskilled since 2022

~26.1m training hours delivered since 2022

Key highlights

important asset

Our People are our most

More than 240 talents have completed their development path as part of the International Talent Program, ongoing for other ~240 resources

- ~470 key people have been selected mostly among Middle Management for dedicated development and training initiatives
- A dedicated platform to foster employee well-being (physical, emotional, mental and social dimensions) with video content, podcasts, articles, tools and apps. Digital and on-site initiatives and events, corporate gyms, and Employee Assistance Program (psychological support service)
- Implemented the new Long-Term Incentive Plan to support the 2022-2025 Business Plan goals and foster individual entrepreneurship
- Completed the creation of the new leading education player in Italy through the combination between ISP Formazione and Digit'Ed, a Nextalia Fund company
- New organisational framework agreed with Trade Unions in May 2023, further improving flexibility in terms of daily work schedule and smart working while introducing the 4-day working week on a voluntary basis with no change in remuneration
- Monitoring of the 2023 Diversity & Inclusion targets for each Division and Governance Area launched; strengthened the collaboration with ISPROUD, the first employee-based community within the Group (currently >1,000 LGBTQ+ People and allies)
- Intesa Sanpaolo is: i) the first Bank in Europe and the only Italian Bank among the 100 most inclusive and diversity-aware workplaces according to the Refinitiv Global Diversity and Inclusion Index 2023, ii) included for the sixth consecutive year in the Bloomberg Gender Equality Index (GEI) 2023, iii) ranked first in the global ESG Corporate Award ranking, in the Best Company for Diversity Equity & Inclusion category, among large cap companies, and iv) the first major Italian banking group to obtain the certification for gender parity "Prassi di Riferimento (PDR) 125:2022" envisaged by the National Recovery and Resilience Plan (NRRP). Two successful audits were performed: a mid-term audit to maintain the Gender Equality European & International Standard (GEEIS) Diversity Certification, achieved in 2021, and an annual audit to reconfirm the National Certification on Gender Equality. Regarding the Parks LGBT+ Diversity Index 2023, ISP received the "Best Improvement" award
- ISP People satisfaction index continues to grow, reaching its highest level of the past 10 years (84% in 2023 vs 79% in 2021 and 66% in 2013)
- ISP recognised as Top Employer 2024⁽¹⁾ for the third consecutive year and received the Best Talent Acquisition Team prize in the 2023
 LinkedIn Talent Awards

(1) By Top Employers Institute



2023 Results

Detailed information

INTESA 🚾 SANPAOLO

Key P&L and Balance sheet figures

m	2023		31.12.23
Operating income	25,138	Loans to customers	429,540
Operating costs	(11,329)	Customer financial assets ⁽¹⁾	1,305,533
Cost/Income ratio	45.1%	of which Direct deposits from banking business	576,136
Operating margin	13,809	of which Direct deposits from insurance business	172,746
Gross income (loss)	12,058	of which Indirect customer deposits	722,194
Net income	7,724	- Assets under management	444,031
		- Assets under administration	278,163
		RWA	302,110
		Total assets	963,570

Contents

Detailed consolidated P&L results

Liquidity, Funding and capital base

Asset quality

Divisional results and other information

2023 vs 2022: €7.7bn Net income, the best year ever

€m

	2022 ⁽¹⁾	2023	Δ%
Net interest income	9,500	14,646	54.2
Net fee and commission income	8,919	8,558	(4.0)
Income from insurance business	1,675	1,666	(0.5)
Profits on financial assets and liabilities at fair value	1,378	298	(78.4)
Other operating income (expenses)	(32)	(30)	(6.3)
Operating income	21,440	25,138	17.2
Personnel expenses	(6,742)	(6,981)	3.5
Other administrative expenses	(2,912)	(3,002)	3.1
Adjustments to property, equipment and intangible assets	(1,280)	(1,346)	5.2
Operating costs	(10,934)	(11,329)	3.6
Operating margin	10,506	13,809	31.4
Net adjustments to loans	(3,113)	(1,529)	(50.9)
Net provisions and net impairment losses on other assets	(270)	(570)	111.1
Other income (expenses)	202	348	72.3
Income (Loss) from discontinued operations	0	0	n.m.
Gross income (loss)	7,325	12,058	64.6
Taxes on income	(2,080)	(3,438)	65.3
Charges (net of tax) for integration and exit incentives	(140)	(222)	58.6
Effect of purchase price allocation (net of tax)	(146)	(161)	10.3
Levies and other charges concerning the banking industry (net of tax)	(576)	(485) ⁽²⁾	(15.8)
Impairment (net of tax) of goodwill and other intangible assets	0	0	n.m.
Minority interests	(4)	(28)	600.0
Net income	4,379	7,724	76.4

Note: figures may not add up exactly due to rounding

(1) Restated for the adoption of IFRS 17 and IFRS 9 by the Group's insurance companies

(2) Including the final contribution to the Resolution Fund: €323m pre-tax (€221m net of tax) and charges for the Deposit Guarantee Scheme: €373m pre-tax (€253m net of tax)

Q4 vs Q3: €1.6bn Net income, the best Q4 ever

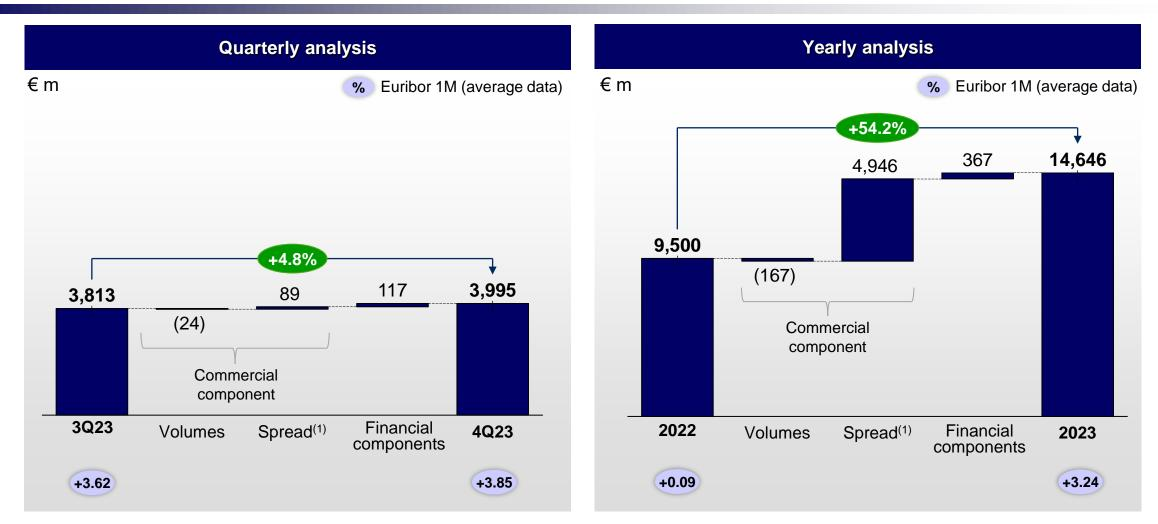
	3Q23	4Q23	Δ%
Net interest income	3,813	3,995	4.8
Net fee and commission income	2,095	2,110	0.7
Income from insurance business	419	391	(6.7)
Profits on financial assets and liabilities at fair value	52	(91)	n.m.
Other operating income (expenses)	(12)	(32)	166.7
Operating income	6,367	6,373	0.1
Personnel expenses	(1,612)	(2,184)	35.5
Other administrative expenses	(710)	(917)	29.2
Adjustments to property, equipment and intangible assets	(328)	(367)	11.9
Operating costs	(2,650)	(3,468)	30.9
Operating margin	3,717	2,905	(21.8)
Net adjustments to loans	(357)	(616)	72.5
Net provisions and net impairment losses on other assets	(47)	(332)	606.4
Other income (expenses)	15	29	93.3
Income (Loss) from discontinued operations	0	0	n.m.
Gross income (loss)	3,328	1,986	(40.3)
Taxes on income	(1,066)	(288)	(73.0)
Charges (net of tax) for integration and exit incentives	(56)	(80)	42.9
Effect of purchase price allocation (net of tax)	(36)	(35)	(2.8)
Levies and other charges concerning the banking industry (net of tax)	(264)	18	n.m.
Impairment (net of tax) of goodwill and other intangible assets	0	0	n.m.
Minority interests	(6)	1	n.m.
Net income	1,900	1,602	(15.7)

Quarterly P&L

€m

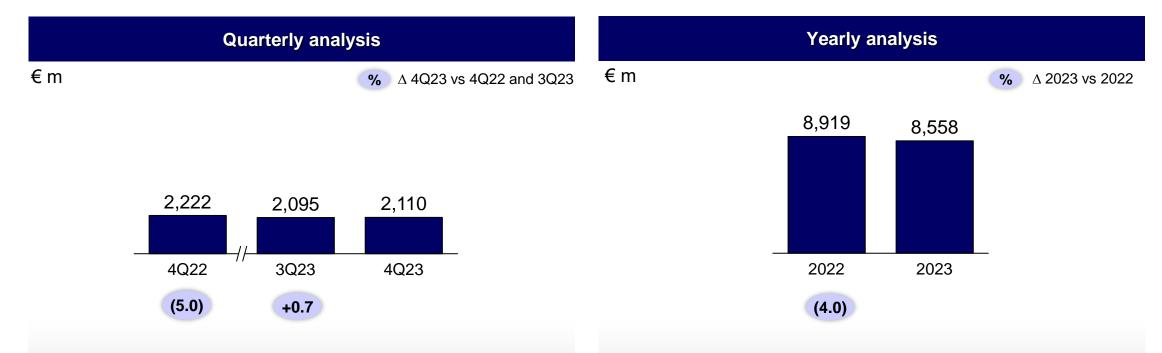
	1Q22 ⁽¹⁾	2Q22 ⁽¹⁾	3Q22 ⁽¹⁾	4Q22 ⁽¹⁾	1Q23	2Q23	3Q23	4Q23
Net interest income	1,957	2,092	2,387	3,064	3,254	3,584	3,813	3,995
Net fee and commission income	2,289	2,255	2,153	2,222	2,137	2,216	2,095	2,110
Income from insurance business	392	449	439	395	397	459	419	391
Profits on financial assets and liabilities at fair value	769	560	51	(2)	262	75	52	(91)
Other operating income (expenses)	4	(12)	(12)	(12)	7	7	(12)	(32)
Operating income	5,411	5,344	5,018	5,667	6,057	6,341	6,367	6,373
Personnel expenses	(1,576)	(1,613)	(1,632)	(1,921)	(1,560)	(1,625)	(1,612)	(2,184)
Other administrative expenses	(634)	(718)	(695)	(865)	(644)	(731)	(710)	(917)
Adjustments to property, equipment and intangible assets	(314)	(309)	(313)	(344)	(332)	(319)	(328)	(367)
Operating costs	(2,524)	(2,640)	(2,640)	(3,130)	(2,536)	(2,675)	(2,650)	(3,468)
Operating margin	2,887	2,704	2,378	2,537	3,521	3,666	3,717	2,905
Net adjustments to loans	(702)	(730)	(496)	(1,185)	(189)	(367)	(357)	(616)
Net provisions and net impairment losses on other assets	(52)	(62)	(42)	(114)	(70)	(121)	(47)	(332)
Other income (expenses)	(4)	147	4	55	101	203	15	29
Income (Loss) from discontinued operations	0	0	0	0	0	0	0	0
Gross income (loss)	2,129	2,059	1,844	1,293	3,363	3,381	3,328	1,986
Taxes on income	(776)	(699)	(560)	(45)	(1,084)	(1,000)	(1,066)	(288)
Charges (net of tax) for integration and exit incentives	(16)	(23)	(23)	(78)	(42)	(44)	(56)	(80)
Effect of purchase price allocation (net of tax)	(34)	(30)	(32)	(50)	(46)	(44)	(36)	(35)
Levies and other charges concerning the banking industry (net of tax)	(266)	(12)	(266)	(32)	(228)	(11)	(264)	18
Impairment (net of tax) of goodwill and other intangible assets	0	0	0	0	0	0	0	0
Minority interests	6	8	(6)	(12)	(7)	(16)	(6)	1
Net income	1,043	1,303	957	1,076	1,956	2,266	1,900	1,602

Net interest income



Note: figures may not add up exactly due to rounding
(1) Including hedging on core deposits (as at 31.12.23: ~€160bn core deposits hedged, 4y duration, ~90bps yield, and ~€2.4bn monthly maturities)

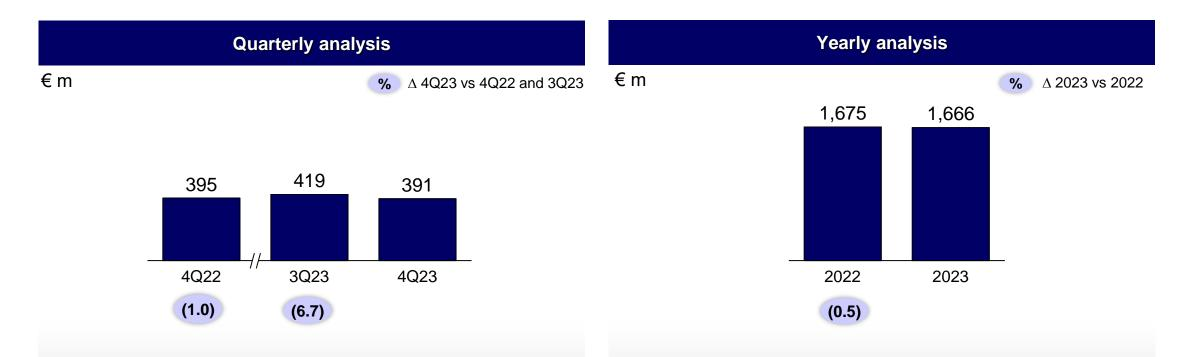
Net fee and commission income



 Increase vs Q3 due to Commissions from Management, dealing and consultancy activities (+2.9%; +€36m) Decline largely due to Commissions from Management, dealing and consultancy activities (-2.8%; -€145m) €m

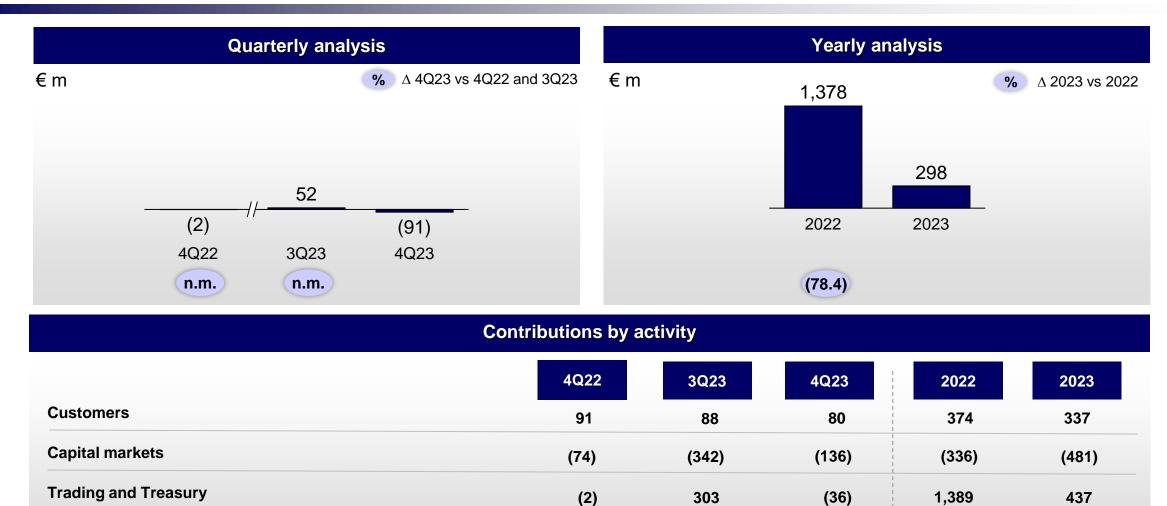
Net fee and commission income												
	1Q22	2Q22	3Q22	4Q22	1Q23	2Q23	3Q23	4Q23	2022	2023		
Guarantees given / received	47	54	86	59	34	41	41	39	246	155		
Collection and payment services	139	164	156	164	156	164	169	180	623	669		
Current accounts	346	348	348	344	341	344	339	336	1,386	1,360		
Credit and debit cards	83	108	114	109	94	107	105	99	414	405		
Commercial banking activities	615	674	704	676	625	656	654	654	2,669	2,589		
Dealing and placement of securities	228	153	134	167	230	193	154	190	682	767		
Currency dealing	2	3	4	0	2	2	3	2	9	9		
Portfolio management	704	676	660	670	614	641	627	627	2,710	2,509		
Distribution of insurance products	403	421	357	406	396	403	368	345	1,587	1,512		
Other	75	56	59	52	57	69	69	93	242	288		
Management, dealing and consultancy activities	1,412	1,309	1,214	1,295	1,299	1,308	1,221	1,257	5,230	5,085		
Other net fee and commission income	262	272	235	251	213	252	220	199	1,020	884		
Net fee and commission income	2,289	2,255	2,153	2,222	2,137	2,216	2,095	2,110	8,919	8,558		

Income from insurance business



- Non-motor P&C revenues⁽¹⁾ up 16% at €145m vs Q3 (+26% vs 4Q22), €164m including credit-linked products
- Non-motor P&C revenues⁽¹⁾ up 18% at €534m, €619m including credit-linked products

Profits on financial assets and liabilities at fair value



Structured credit products

5

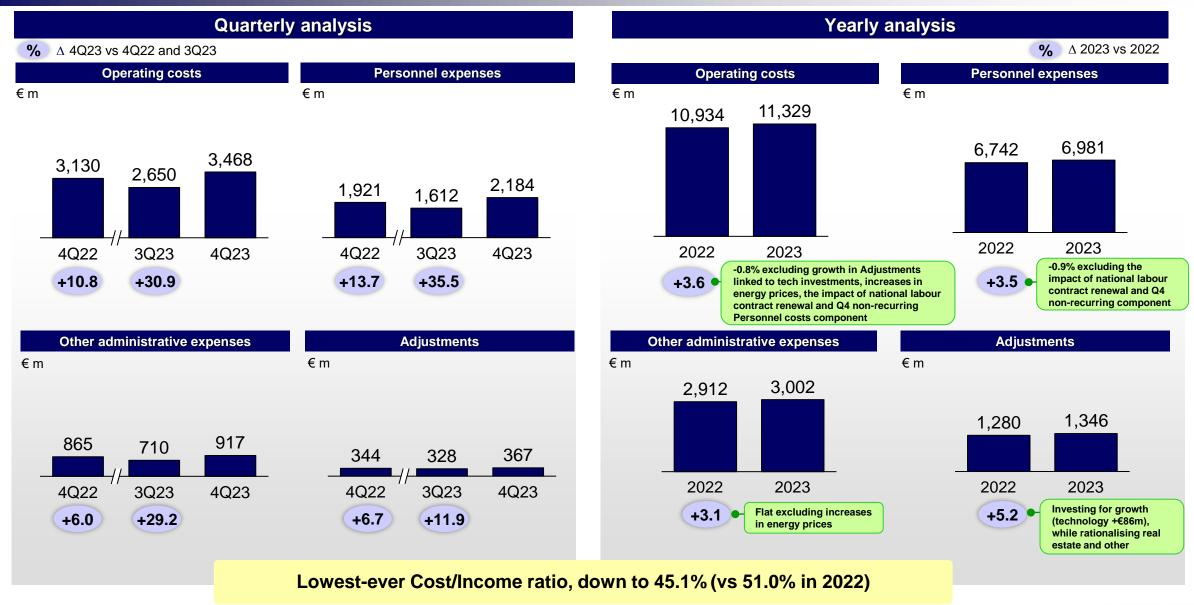
(49)

1

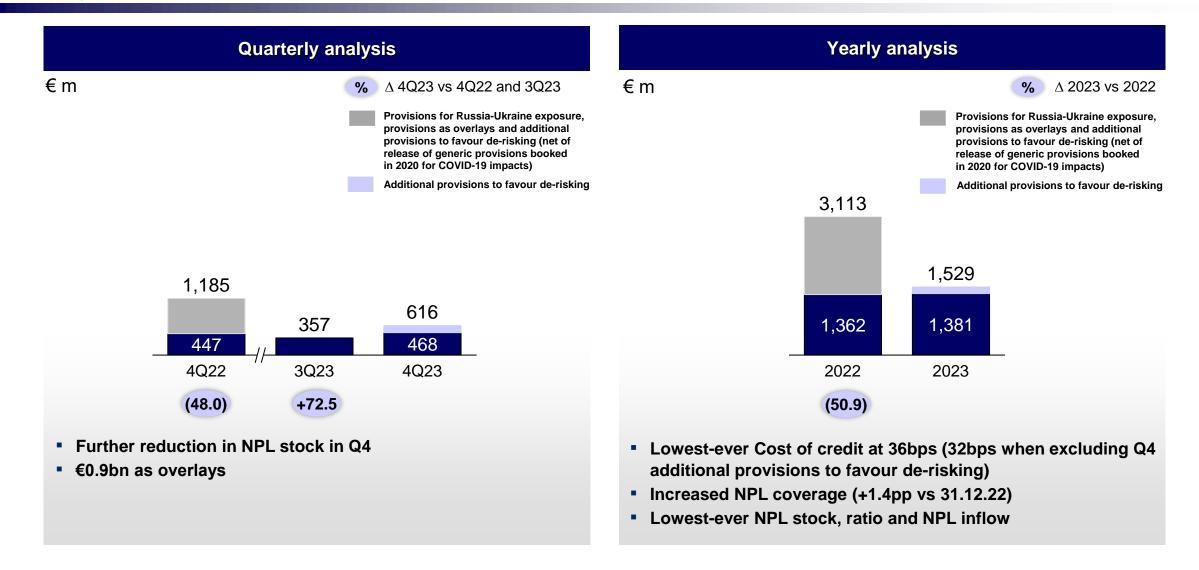
(17)

3

Operating costs



Net adjustments to loans



Detailed consolidated P&L results

Liquidity, Funding and capital base

Asset quality

Divisional results and other information

€1.3 trillion in Customer financial assets

% Δ 31.12.23 vs 31.12.22 and 30.9.23



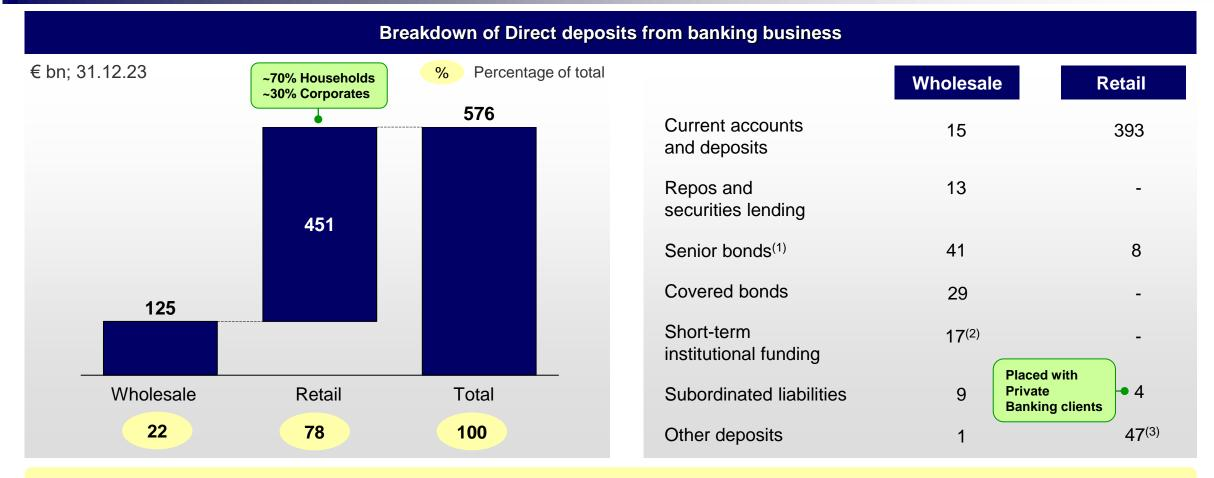
Note: figures may not add up exactly due to rounding

(1) Net of duplications between Direct deposits and Indirect customer deposits

(2) The amount for Indirect customer deposits has been restated, for the Assets under administration and in custody component, as a result of the delisting of shares, which, as they are no longer listed, are included at nominal value



Funding mix



- Retail funding represents 78% of Direct deposits from banking business
- 84% of Household deposits are guaranteed by the Deposit Guarantee Scheme (62% including Corporates)
- Very granular deposit base: average deposits ~€12k for Households (~19m clients) and ~€65k for Corporates (~1.8m clients)

Note: figures may not add up exactly due to rounding

(1) Including Senior non-preferred

(2) Certificates of deposit + Commercial papers

Strong funding capability: broad access to international markets



2024 wholesale funding plan⁽¹⁾ € bn 5 1.5 2.5 Subordinated Senior Covered 2024 funding plan

Only €5bn 2024 funding plan thanks to high pre-funding executed in 2023 (~€11bn)

Note: figures may not add up exactly due to rounding

(1) Funding mix and size could change according to market conditions and asset growth. Not considering any 2025 pre-funding 76

Main wholesale issues

2022

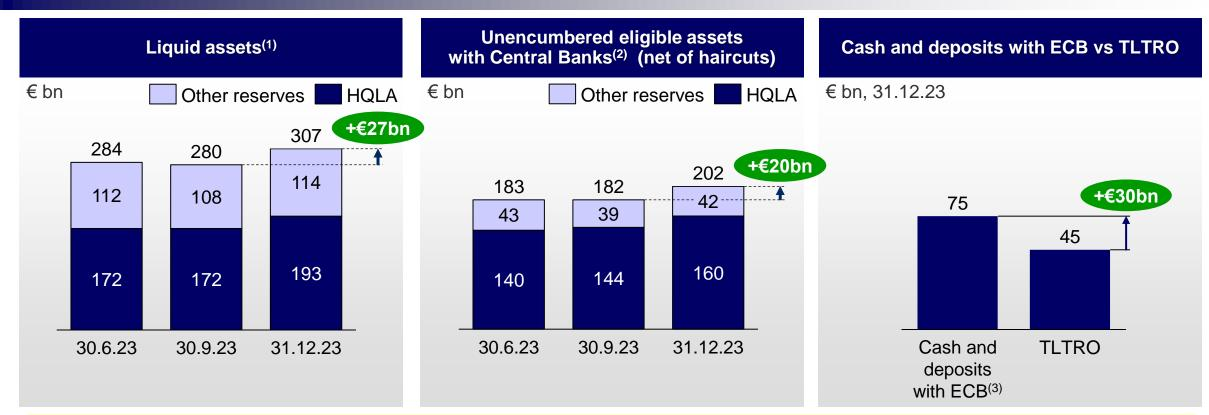
■ €1bn AT1, €1bn green senior non-preferred, £400m Tier 2, €750m social senior preferred and dual tranche for a total of \$2bn senior and senior non-preferred placed. On average 91% demand from foreign investors; orderbooks average oversubscription ~3.2x

2023

- €1bn Tier 2, €2.25bn dual-tranche green senior non-preferred, £600m green senior non-preferred, two floating rate senior preferred totalling €3.25bn, €2.25bn dual-tranche green senior preferred, £750m social senior preferred, \$2.75bn dual-tranche senior and senior non-preferred, €1.25bn covered bond, €2.25bn dual-tranche senior preferred, €1.25bn AT1 and \$3bn dual-tranche senior preferred placed. On average 91% demand from foreign investors; orderbooks average oversubscription ~2.5x
 - □ February: €1bn 11NC6 Tier 2 issue, representing the return to the EUR T2 market after a more than 2-year absence, and €2.25bn dual-tranche green senior non-preferred: €1.5bn 5NC4 and €750m 10y, the largest-ever Italian green SNP transaction placed in the Euro market
 - □ March: inaugural £600m 6NC5 green SNP with the largest orderbook ever for a GBP deal issued by an Italian bank, and €1.5bn 2y FRN senior preferred issue
 - □ May: €2.25bn dual-tranche green senior preferred: €1bn 3y and €1.25bn 7y, which reopened the EUR public market for Italian banks after over 2 months, and £750m 10y social senior preferred, first ever GBP-denominated social bond issued by a non-UK bank
 - □ June: \$2.75bn dual-tranche: \$1.25bn 10y senior preferred and \$1.5bn 31NC30 senior nonpreferred, the largest transaction issued by ISP in over 10 years, and €1.25bn 5y covered bond
 - □ August: €2.25bn dual-tranche senior preferred: €750m 4y and €1.5bn 8y, re-opening the Italian debt capital market in a not easy calendar at the end of summer, and €1.25bn AT1 PerpNC6.5 issued in connection with the tender offer on its €750m AT1 PerpNC24
 - November: €1.75bn 2y FRN senior preferred issue and \$3bn dual-tranche senior preferred: \$1.5bn 10y and \$1.5bn 30y, the largest ISP deal in the last 10 years

INTESA 🚾 SANPAOLO

High liquidity: LCR and NSFR well above regulatory requirements and Business Plan targets

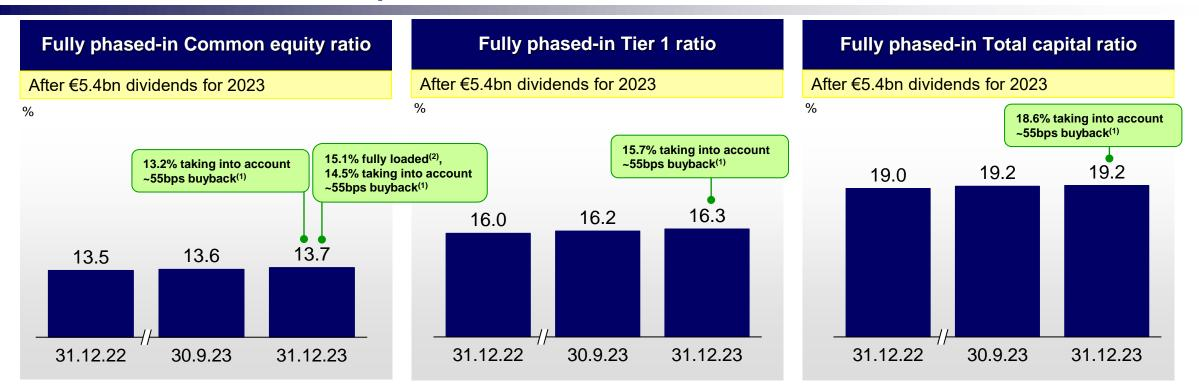


- LCR at 168%⁽⁴⁾ and NSFR at 121% (2025 Business Plan targets: ~125% and ~115% respectively)
- Refinancing operations with the ECB: ~€45bn consisting entirely of TLTRO III (TLTRO tranches: III.7: €36bn maturity 27.3.24; III.8: €9bn - maturity 26.6.24; III.9: €60m - maturity 25.9.24)
- Loan to Deposit ratio⁽⁵⁾ down to 75%

Note: figures may not add up exactly due to rounding

- (1) Stock of own-account eligible assets (including assets used as collateral and excluding eligible assets received as collateral) and cash and deposits with Central Banks
- (2) Eligible assets freely available (excluding assets used as collateral and including eligible assets received as collateral) and cash and deposits with Central Banks
- (3) Excluding the Reserve Requirement
- (4) Last twelve-month average
- (5) Loans to customers/Direct deposits from banking business

Rock-solid and increased capital base



- ~125bps additional benefit from DTA absorption (of which ~25bps in the 2024-2025 period) not included in the fully phased-in CET1 ratio
- All regulatory headwinds absorbed in FY23 (~100bps, of which ~25bps in Q4) on top of a 30bps impact in Q2 from calendar provisioning voluntary deduction from CET1
- No expected further regulatory headwinds, excluding Basel 4 impact (~60bps offset by DTA absorption)
- 5.8%⁽³⁾ leverage ratio

⁽¹⁾ Intended to be launched in June 2024. Subject to ECB and shareholders' approvals

⁽²⁾ Pro-forma fully loaded Basel 3 (31.12.23 financial statements considering the total absorption of DTA related to IFRS 9 FTA (€0.8bn as at 31.12.23), DTA convertible in tax credit related to goodwill realignment (€4.3bn as at 31.12.23) and adjustments to loans (€1.8bn as at 31.12.23), DTA related to non-taxable public cash contribution of €1,285m covering the integration and rationalisation charges relating to the acquisition of operations of the two former Venetian banks (€0.03bn as at 31.12.23), as well as the expected absorption of DTA related to the new agreement with trade unions signed on 16.11.21 (€0.3bn as at 31.12.23) and DTA on losses carried forward (€2.7bn as at 31.12.23), and the expected distribution on FY23 Net income of insurance companies)

⁽³⁾ Including exposures with the ECB

Detailed consolidated P&L results

Liquidity, Funding and capital base

Asset quality

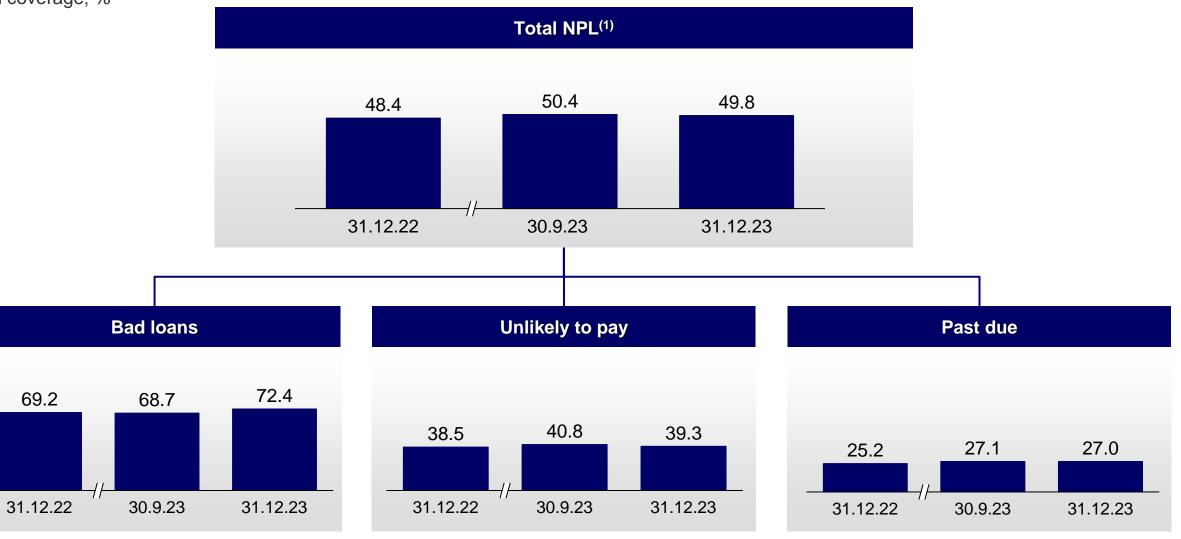
Divisional results and other information

Non-performing loans: lowest-ever NPL stock and ratio

Cross NPL ratio, %					Net NPL ratio, %		Cross and r	net NPL ratio based	on EBA definition, %
		Gross NPL					Net NPL		
€bn	30.9.22	31.12.22	30.9.23	31.12.23	€bn	30.9.22	31.12.22	30.9.23	31.12.23
Bad loans	3.8	3.7	3.9	3.4	Bad loans	1.3	1.1	1.2	0.9
- of which forborne	0.8	0.8	1.0	0.7	- of which forborne	0.3	0.3	0.3	0.2
Unlikely to pay	7.0	6.4	6.0	5.9	Unlikely to pay	4.2	4.0	3.6	3.6
- of which forborne	2.9	2.6	2.6	2.4	- of which forborne	1.9	1.7	1.6	1.6
Past due	0.6	0.6	0.6	0.6	Past due	0.5	0.4	0.4	0.5
- of which forborne	0.1	-	-	0.1	- of which forborne	0.1	-	-	-
Total	11.4	10.6	10.5	9.9	Total	6.0	5.5	5.2	5.0
	2.4	2.3	2.4	2.3		1.3	1.2	1.2	1.2
	1.9	1.9	1.9	1.8		1.0	1.0	1.0	0.9

Non-performing loans: sizeable and increased coverage on a yearly basis

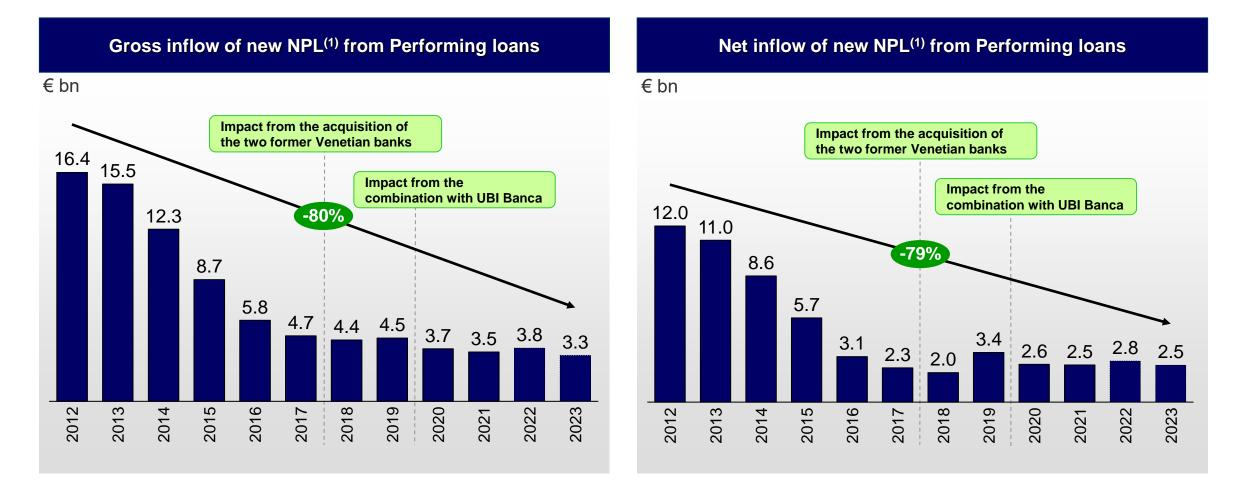
Cash coverage; %



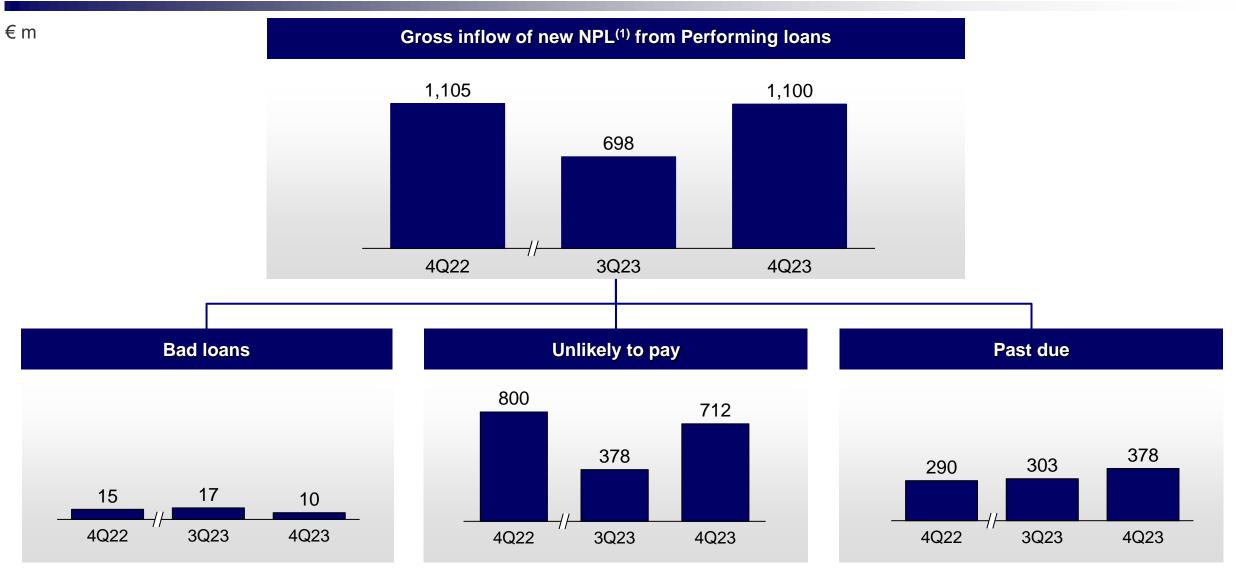
Note: figures may not add up exactly due to rounding

(1) Bad loans (Sofferenze), Unlikely to pay (Inadempienze probabili) and Past due (Scaduti e sconfinanti)

Non-performing loans inflow: at historical low



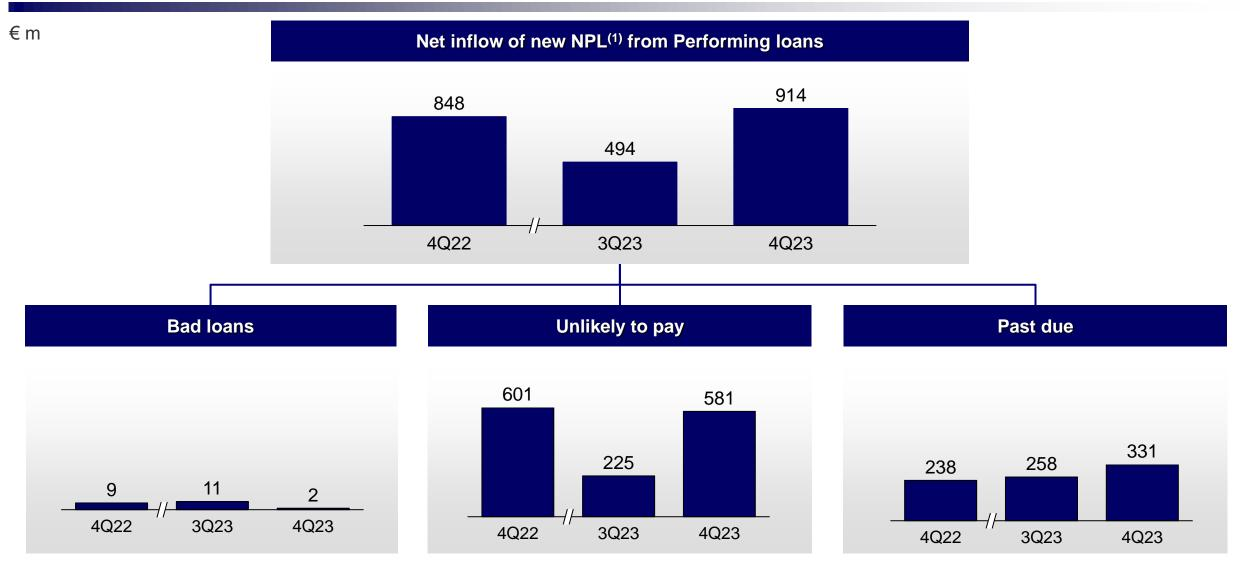
Non-performing loans gross inflow



Note: figures may not add up exactly due to rounding

(1) Bad loans (Sofferenze), Unlikely to pay (Inadempienze probabili) and Past due (Scaduti e sconfinanti)

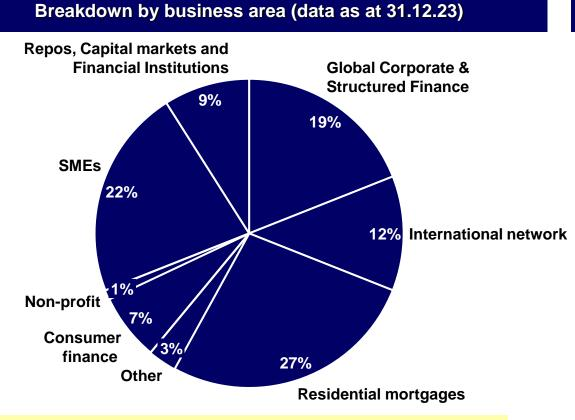
Non-performing loans net inflow



Note: figures may not add up exactly due to rounding

(1) Bad loans (Sofferenze), Unlikely to pay (Inadempienze probabili) and Past due (Scaduti e sconfinanti)

Loans to customers: a well-diversified portfolio



- Low risk profile of residential mortgage portfolio
 - □ Instalment/available income ratio at 31%
 - □ Average Loan-to-Value equal to ~58%
 - □ Original average maturity equal to ~24 years
 - □ Residual average life equal to ~19 years

Non-retail loans of the Italian banks and companies of the Group Breakdown by economic business sector

	31.12.23
Public Administration	5.1%
Financial companies	8.1%
Non-financial companies	42.6%
of which:	
SERVICES	4.7%
UTILITIES	4.3%
DISTRIBUTION	3.1%
REAL ESTATE	3.0%
CONSTRUCTION AND MATERIALS FOR CONSTR.	2.9%
FOOD AND DRINK	2.7%
METALS AND METAL PRODUCTS	2.2%
FASHION	2.1%
INFRASTRUCTURE	2.1%
TRANSPORTATION MEANS	1.9%
ENERGY AND EXTRACTION	1.9%
MECHANICAL	1.8%
AGRICULTURE	1.7%
TOURISM	1.6%
TRANSPORT	1.6%
CHEMICALS, RUBBER AND PLASTICS	1.6%
ELECTRICAL COMPONENTS AND EQUIPMENT	0.9%
PHARMACEUTICAL	0.8%
FURNITURE AND WHITE GOODS	0.7%
MEDIA	0.5%
WOOD AND PAPER	0.4%
OTHER CONSUMPTION GOODS	0.2%

Russia exposure reduced to 0.1% of Group customer loans

€ bn, data as a	t 31.12.23		
		Local presence Russia	Cross-border exposure to Russia ⁽¹⁾
	Loans to customers (net of ECA guarantees and provisions)	0.1 ⁽²⁾	0.5
	ECA ⁽³⁾ guarantees	-	0.7 ⁽⁴⁾
	Due from banks (net of provisions)	0.7	0.01 ⁽⁵⁾
	Bonds (net of writedowns)	0.01	n.m. ⁽⁶⁾
	Derivatives	n.m.	-
	RWA	1.9	2.2
	Total assets	1.6	n.a.
	Intragroup funding	0.3	n.a.

Cross-border exposure to Russia almost entirely performing and classified as Stage 2

- (1) Exposure to Russian counterparties included in the SDN lists of names to which sanctions apply is equal to only €0.2bn
- (2) There is also an off-balance for Russia of €0.04bn (of which €0.01bn undrawn committed lines)
- (3) Export Credit Agencies
- (4) There are also Export Credit Agencies guarantees against an off-balance of €0.3bn (entirely against undrawn committed lines)
- (5) There is also an off-balance of €0.07bn (no undrawn committed lines)
- (6) Including insurance business (concerning policies where the total risk is not retained by the insured)

Detailed consolidated P&L results

Liquidity, Funding and capital base

Asset quality

Divisional results and other information

Divisional financial highlights

Data as at 31.12.23

	Divisions							
	Banca dei Territori ⁽¹⁾	IMI Corporate & Investment Banking	International Subsidiary Banks ⁽²⁾	Private Banking ⁽³⁾	Asset Management ⁽⁴⁾	Insurance ⁽⁵⁾	Corporate Centre / Others ⁽⁶⁾	Total
Operating income (€ m)	11,285	3,910	2,925	3,184	908	1,613	1,313	25,138
Operating margin (€ m)	4,730	2,408	1,728	2,201	663	1,234	845	13,809
Net income (€ m)	1,945	1,478	1,173	1,366	475	876	411	7,724
Cost/Income (%)	58.1	38.4	40.9	30.9	27.0	23.5	n.m.	45.1
RWA (€ bn)	80.5	110.8	36.1	11.9	2.0	0.0	60.8	302.1
Direct deposits from banking business (€ bn)	270.4	113.5	57.9	45.8	0.0	0.0	88.6	576.1
Loans to customers (€ bn)	232.4	127.2	42.1	14.4	0.2	0.0	13.3	429.5

Note: figures may not add up exactly due to rounding

(1) Including isybank

(2) Excluding the Russian subsidiary Banca Intesa which is included in the IMI C&IB Division

(3) Fideuram, Intesa Sanpaolo Private Banking, Intesa Sanpaolo Wealth Management, IW Private Investments, REYL Intesa Sanpaolo, and Siref Fiduciaria

(4) Eurizon

(5) Fideuram Vita, Intesa Sanpaolo Assicura, Intesa Sanpaolo Insurance Agency, Intesa Sanpaolo RBM Salute, and Intesa Sanpaolo Vita

(6) Treasury Department, Central Structures and consolidation adjustments

€m

	2022	2023	Δ%
Net interest income	3,992	6,549	64.1
Net fee and commission income	4,739	4,630	(2.3)
Income from insurance business	0	0	n.m.
Profits on financial assets and liabilities at fair value	120	111	(7.5)
Other operating income (expenses)	(4)	(5)	25.0
Operating income	8,847	11,285	27.6
Personnel expenses	(3,430)	(3,482)	1.5
Other administrative expenses	(2,964)	(3,071)	3.6
Adjustments to property, equipment and intangible assets	(3)	(2)	(33.3)
Operating costs	(6,397)	(6,555)	2.5
Operating margin	2,450	4,730	93.1
Net adjustments to loans	(1,239)	(1,318)	6.4
Net provisions and net impairment losses on other assets	(68)	(114)	67.6
Other income (expenses)	11	17	54.5
Income (Loss) from discontinued operations	0	0	n.m.
Gross income (loss)	1,154	3,315	187.3
Taxes on income	(386)	(1,088)	181.9
Charges (net of tax) for integration and exit incentives	(41)	(70)	70.7
Effect of purchase price allocation (net of tax)	(32)	(24)	(25.0)
Levies and other charges concerning the banking industry (net of tax)	(214)	(188)	(12.1)
Impairment (net of tax) of goodwill and other intangible assets	0	0	n.m.
Minority interests	13	0	(100.0)
Net income	494	1,945	293.7

+76% considering the benefit of actual market rate trends not entirely reflected in the internal fund transfer price applied to the Division

	3Q23	4Q23	Δ%
Net interest income	1,639	1,630	(0.6)
Net fee and commission income	1,122	1,149	2.4
Income from insurance business	0	0	n.m.
Profits on financial assets and liabilities at fair value	25	27	9.3
Other operating income (expenses)	(1)	(2)	58.2
Operating income	2,783	2,803	0.7
Personnel expenses	(806)	(1,035)	28.5
Other administrative expenses	(754)	(883)	17.2
Adjustments to property, equipment and intangible assets	(0)	(0)	14.6
Operating costs	(1,560)	(1,919)	23.0
Operating margin	1,224	884	(27.8)
Net adjustments to loans	(228)	(479)	110.6
Net provisions and net impairment losses on other assets	(17)	(36)	115.4
Other income (expenses)	0	17	n.m.
Income (Loss) from discontinued operations	0	0	n.m.
Gross income (loss)	979	385	(60.7)
Taxes on income	(322)	(124)	(61.5)
Charges (net of tax) for integration and exit incentives	(18)	(28)	61.2
Effect of purchase price allocation (net of tax)	(6)	(5)	(13.1)
Levies and other charges concerning the banking industry (net of tax)	(211)	23	n.m.
Impairment (net of tax) of goodwill and other intangible assets	0	0	n.m.
Minority interests	0	0	n.m.
Net income	423	250	(40.9)

+3% considering the benefit of actual market rate trends not entirely reflected in the internal fund transfer price applied to the Division

IMI Corporate & Investment Banking: 2023 vs 2022

	2022	2023	Δ%	
Net interest income	2,107	2,797	32.7	
Net fee and commission income	1,146	1,112	(3.0)	
Income from insurance business	0	0	n.m.	
Profits on financial assets and liabilities at fair value	1,047	3	(99.7)	
Other operating income (expenses)	(2)	(2)	0.0	
Operating income	4,298	3,910	(9.0)	
Personnel expenses	(528)	(559)	5.9	
Other administrative expenses	(870)	(924)	6.2	
Adjustments to property, equipment and intangible assets	(21)	(19)	(9.5)	
Operating costs	(1,419)	(1,502)	5.8	
Operating margin	2,879	2,408	(16.4)	
Net adjustments to loans	(1,564)	(11)	(99.3)	Inclu Russ
Net provisions and net impairment losses on other assets	(131)	(182)	38.9	Russ
Other income (expenses)	0	0	n.m.	
Income (Loss) from discontinued operations	0	0	n.m.	
Gross income (loss)	1,184	2,215	87.1	
Taxes on income	(508)	(711)	40.0	
Charges (net of tax) for integration and exit incentives	(21)	(26)	23.8	
Effect of purchase price allocation (net of tax)	0	0	n.m.	
Levies and other charges concerning the banking industry (net of tax)	0	0	n.m.	
Impairment (net of tax) of goodwill and other intangible assets	0	0	n.m.	
Minority interests	1	0	(100.0)	
Net income	656	1,478	125.3	

Including €1,079m provisions for Russia-Ukraine exposure in 2022

IMI Corporate & Investment Banking: Q4 vs Q3

	3Q23	4Q23	Δ%
Net interest income	712	777	9.1
Net fee and commission income	260	283	8.9
Income from insurance business	0	0	n.m.
Profits on financial assets and liabilities at fair value	(46)	(37)	(19.7)
Other operating income (expenses)	(0)	(0)	8.8
Operating income	925	1,023	10.5
Personnel expenses	(129)	(175)	35.0
Other administrative expenses	(227)	(257)	12.9
Adjustments to property, equipment and intangible assets	(5)	(5)	(1.0)
Operating costs	(362)	(436)	20.7
Operating margin	564	587	4.0
Net adjustments to loans	(78)	(33)	(58.0)
Net provisions and net impairment losses on other assets	(34)	(43)	26.7
Other income (expenses)	0	0	n.m.
Income (Loss) from discontinued operations	0	0	n.m.
Gross income (loss)	452	511	13.0
Taxes on income	(152)	(166)	9.4
Charges (net of tax) for integration and exit incentives	(7)	(7)	5.2
Effect of purchase price allocation (net of tax)	0	0	n.m.
Levies and other charges concerning the banking industry (net of tax)	0	0	n.m.
Impairment (net of tax) of goodwill and other intangible assets	0	0	n.m.
Minority interests	0	0	n.m.
Net income	293	337	15.1

International Subsidiary Banks: 2023 vs 2022

€m

	2022	2023	Δ%
Net interest income	1,592	2,332	46.5
Net fee and commission income	574	583	1.6
Income from insurance business	0	0	n.m.
Profits on financial assets and liabilities at fair value	129	90	(30.2)
Other operating income (expenses)	(68)	(80)	17.6
Operating income	2,227	2,925	31.3
Personnel expenses	(573)	(619)	8.0
Other administrative expenses	(431)	(461)	7.0
Adjustments to property, equipment and intangible assets	(114)	(117)	2.6
Operating costs	(1,118)	(1,197)	7.1
Operating margin	1,109	1,728	55.8
Net adjustments to loans	(345)	(206)	(40.3)
Net provisions and net impairment losses on other assets	(20)	(54)	170.0
Other income (expenses)	35	123	251.4
Income (Loss) from discontinued operations	0	0	n.m.
Gross income (loss)	779	1,591	104.2
Taxes on income	(191)	(330)	72.8
Charges (net of tax) for integration and exit incentives	(44)	(48)	9.1
Effect of purchase price allocation (net of tax)	0	(6)	n.m.
Levies and other charges concerning the banking industry (net of tax)	(40)	(34)	(15.0)
Impairment (net of tax) of goodwill and other intangible assets	0	0	n.m.
Minority interests	0	0	n.m.
Net income	504	1,173	132.7

ncluding €161m provisions for Russia-Ukraine exposure in 2022

International Subsidiary Banks: Q4 vs Q3

	3Q23	4Q23	Δ%
Net interest income	611	628	2.8
Net fee and commission income	146	147	0.9
Income from insurance business	0	0	n.m.
Profits on financial assets and liabilities at fair value	26	(2)	n.m.
Other operating income (expenses)	(20)	(27)	38.2
Operating income	763	746	(2.2)
Personnel expenses	(149)	(190)	27.4
Other administrative expenses	(110)	(139)	26.8
Adjustments to property, equipment and intangible assets	(30)	(31)	1.8
Operating costs	(289)	(360)	24.5
Operating margin	474	386	(18.5)
Net adjustments to loans	(25)	(135)	430.6
Net provisions and net impairment losses on other assets	(37)	5	n.m.
Other income (expenses)	0	2	368.7
Income (Loss) from discontinued operations	0	0	n.m.
Gross income (loss)	412	258	(37.4)
Taxes on income	(72)	(54)	(24.8)
Charges (net of tax) for integration and exit incentives	(12)	(16)	29.9
Effect of purchase price allocation (net of tax)	(1)	(4)	647.6
Levies and other charges concerning the banking industry (net of tax)	(5)	(13)	151.8
Impairment (net of tax) of goodwill and other intangible assets	0	0	n.m.
Minority interests	0	1	n.m.
Net income	322	172	(46.5)

Note: figures may not add up exactly due to rounding

	2022	2023	Δ%
Net interest income	419	1,267	202.4
Net fee and commission income	1,980	1,858	(6.2)
Income from insurance business	0	0	n.m.
Profits on financial assets and liabilities at fair value	60	54	(10.0)
Other operating income (expenses)	16	5	(68.8)
Operating income	2,475	3,184	28.6
Personnel expenses	(486)	(519)	6.8
Other administrative expenses	(354)	(375)	5.9
Adjustments to property, equipment and intangible assets	(81)	(89)	9.9
Operating costs	(921)	(983)	6.7
Operating margin	1,554	2,201	41.6
Net adjustments to loans	(11)	(37)	236.4
Net provisions and net impairment losses on other assets	12	(73)	n.m.
Other income (expenses)	0	15	n.m.
Income (Loss) from discontinued operations	0	0	n.m.
Gross income (loss)	1,555	2,106	35.4
Taxes on income	(444)	(672)	51.4
Charges (net of tax) for integration and exit incentives	(37)	(25)	(32.4)
Effect of purchase price allocation (net of tax)	(21)	(23)	9.5
Levies and other charges concerning the banking industry (net of tax)	(21)	(18)	(14.3)
Impairment (net of tax) of goodwill and other intangible assets	0	0	n.m.
Minority interests	2	(2)	n.m.
Net income	1,034	1,366	32.1

Private Banking: Q4 vs Q3

	3Q23	4Q23	Δ%
Net interest income	331	334	1.1
Net fee and commission income	454	473	4.3
Income from insurance business	0	0	n.m.
Profits on financial assets and liabilities at fair value	7	13	101.5
Other operating income (expenses)	6	1	(90.5)
Operating income	797	821	3.0
Personnel expenses	(118)	(161)	36.3
Other administrative expenses	(92)	(96)	4.1
Adjustments to property, equipment and intangible assets	(22)	(24)	8.3
Operating costs	(233)	(281)	20.9
Operating margin	564	540	(4.4)
Net adjustments to loans	(18)	(8)	(52.8)
Net provisions and net impairment losses on other assets	2	(58)	n.m.
Other income (expenses)	0	14	n.m.
Income (Loss) from discontinued operations	0	0	n.m.
Gross income (loss)	549	487	(11.2)
Taxes on income	(182)	(148)	(18.8)
Charges (net of tax) for integration and exit incentives	(6)	(8)	42.6
Effect of purchase price allocation (net of tax)	(6)	(5)	(5.5)
Levies and other charges concerning the banking industry (net of tax)	(21)	2	n.m.
Impairment (net of tax) of goodwill and other intangible assets	0	0	n.m.
Minority interests	2	(1)	n.m.
Net income	337	328	(2.8)

Asset Management: 2023 vs 2022

€m

	2022	2023	Δ%
Net interest income	0	18	n.m.
Net fee and commission income	913	816	(10.6)
Income from insurance business	0	0	n.m.
Profits on financial assets and liabilities at fair value	(21)	20	n.m.
Other operating income (expenses)	70	54	(22.9)
Operating income	962	908	(5.6)
Personnel expenses	(109)	(114)	4.6
Other administrative expenses	(106)	(122)	15.1
Adjustments to property, equipment and intangible assets	(7)	(9)	28.6
Operating costs	(222)	(245)	10.4
Operating margin	740	663	(10.4)
Net adjustments to loans	0	0	n.m.
Net provisions and net impairment losses on other assets	0	0	n.m.
Other income (expenses)	0	0	n.m.
Income (Loss) from discontinued operations	0	0	n.m.
Gross income (loss)	740	663	(10.4)
Taxes on income	(184)	(184)	0.0
Charges (net of tax) for integration and exit incentives	(1)	0	(100.0)
Effect of purchase price allocation (net of tax)	(4)	(4)	0.0
Levies and other charges concerning the banking industry (net of tax)	0	0	n.m.
Impairment (net of tax) of goodwill and other intangible assets	0	0	n.m.
Minority interests	(1)	0	(100.0)
Net income	550	475	(13.6)

Asset Management: Q4 vs Q3

	3Q23	4Q23	Δ%
Net interest income	4	12	238.7
Net fee and commission income	201	197	(1.7)
Income from insurance business	0	0	n.m.
Profits on financial assets and liabilities at fair value	6	1	(84.5)
Other operating income (expenses)	13	9	(29.9)
Operating income	223	219	(1.7)
Personnel expenses	(26)	(38)	45.9
Other administrative expenses	(29)	(36)	21.6
Adjustments to property, equipment and intangible assets	(2)	(2)	6.5
Operating costs	(57)	(76)	32.0
Operating margin	166	143	(13.4)
Net adjustments to loans	0	0	n.m.
Net provisions and net impairment losses on other assets	0	(0)	n.m.
Other income (expenses)	0	0	n.m.
Income (Loss) from discontinued operations	0	0	n.m.
Gross income (loss)	166	143	(13.7)
Taxes on income	(52)	(39)	(24.6)
Charges (net of tax) for integration and exit incentives	(0)	(0)	39.2
Effect of purchase price allocation (net of tax)	(1)	(1)	0.0
Levies and other charges concerning the banking industry (net of tax)	0	0	n.m.
Impairment (net of tax) of goodwill and other intangible assets	0	0	n.m.
Minority interests	(0)	0	n.m.
Net income	113	103	(8.6)

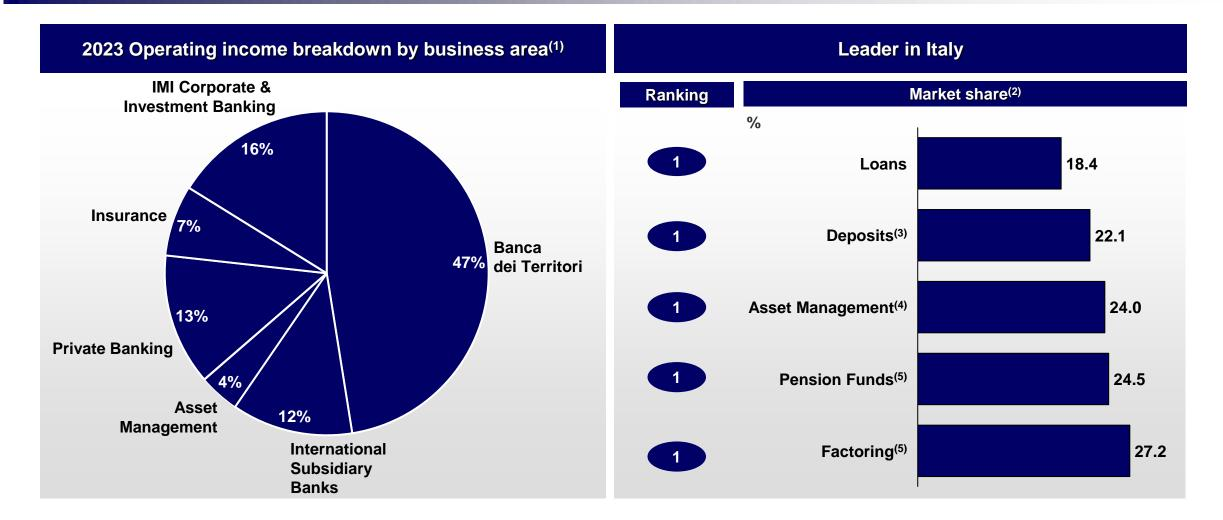
Insurance: 2023 vs 2022

	2022 ⁽¹⁾	2023	Δ %
Net interest income	0	0	n.m.
Net fee and commission income	3	3	0.0
Income from insurance business	1,598	1,625	1.7
Profits on financial assets and liabilities at fair value	0	0	n.m.
Other operating income (expenses)	(12)	(15)	25.0
Operating income	1,589	1,613	1.5
Personnel expenses	(148)	(153)	3.4
Other administrative expenses	(205)	(194)	(5.4)
Adjustments to property, equipment and intangible assets	(32)	(32)	0.0
Operating costs	(385)	(379)	(1.6)
Operating margin	1,204	1,234	2.5
Net adjustments to loans	0	0	n.m.
Net provisions and net impairment losses on other assets	101	61	(39.6)
Other income (expenses)	8	0	(100.0)
Income (Loss) from discontinued operations	0	0	n.m.
Gross income (loss)	1,313	1,295	(1.4)
Taxes on income	(335)	(386)	15.2
Charges (net of tax) for integration and exit incentives	(14)	(21)	50.0
Effect of purchase price allocation (net of tax)	(7)	(10)	42.9
Levies and other charges concerning the banking industry (net of tax)	0	0	n.m.
Impairment (net of tax) of goodwill and other intangible assets	0	0	n.m.
Minority interests	(24)	(2)	(91.7)
Net income	933	876	(6.1)

Insurance: Q4 vs Q3

	3Q23	4Q23	Δ%
Net interest income	0	0	n.m.
Net fee and commission income	1	1	1.1
Income from insurance business	408	383	(6.0)
Profits on financial assets and liabilities at fair value	(0)	0	n.m.
Other operating income (expenses)	(4)	(4)	(15.9)
Operating income	404	381	(5.8)
Personnel expenses	(34)	(48)	41.5
Other administrative expenses	(51)	(59)	15.6
Adjustments to property, equipment and intangible assets	(8)	(8)	6.5
Operating costs	(93)	(115)	24.2
Operating margin	311	265	(14.8)
Net adjustments to loans	0	0	n.m.
Net provisions and net impairment losses on other assets	18	4	(78.4)
Other income (expenses)	0	0	n.m.
Income (Loss) from discontinued operations	0	0	n.m.
Gross income (loss)	330	269	(18.3)
Taxes on income	(90)	(91)	0.5
Charges (net of tax) for integration and exit incentives	(5)	(9)	63.2
Effect of purchase price allocation (net of tax)	(2)	(3)	87.9
Levies and other charges concerning the banking industry (net of tax)	0	0	n.m.
Impairment (net of tax) of goodwill and other intangible assets	0	0	n.m.
Minority interests	0	0	n.m.
Net income	233	167	(28.3)

Market leadership in Italy



Note: figures may not add up exactly due to rounding

- (1) Excluding Corporate centre
- (2) Data as at 31.12.23
- (3) Including bonds
- (4) Mutual funds; data as at 30.9.23
- (5) Data as at 30.9.23

International Subsidiary Banks by country

Data as at 31.12.23

1.12.23		+	8		AXXXXXX				<u> ()</u>		Total	Ŵ	Total	% of the
	Hungary	Slovakia	Slovenia	Croatia	Bosnia	Serbia	Albania	Romania	Moldova	Ukraine ^(*)	CEE	Egypt	TOTAL	Group
Operating income (€ m)	425	688	155	632	49	449	70	50	16	12	2,546	387	2,933	11.7%
Operating costs (€ m)	140	248	53	214	27	140	30	37	12	15	918	120	1,038	9.2%
Net adjustments to loans (€ m)	37	58	7	12	3	64	(1)	2	1	(36)	147	59	206	13.5%
Net income (€ m)	167	264	72	397	14	184	28	7	2	32	1,166	121	1,287	16.7%
Customer deposits (€ bn)	6.2	20.7	3.4	13.1	1.0	6.4	1.6	1.1	0.2	0.2	53.9	3.9	57.8	10.0%
Customer loans (€ bn)	4.1	17.9	2.3	8.8	0.9	5.0	0.5	0.8	0.1	0.0	40.3	1.7	42.0	9.8%
Performing loans (€ bn) of which:	4.1	17.8	2.3	8.6	0.9	4.9	0.5	0.8	0.1	0.0	39.9	1.7	41.6	9.8%
Retail local currency	45%	60%	43%	52%	34%	23%	30%	14%	54%	n.m.	49%	56%	50%	
Retail foreign currency	0%	0%	0%	0%	13%	28%	15%	11%	0%	n.m.	4%	0%	4%	
Corporate local currency	27%	33%	57%	47%	32%	10%	15%	37%	22%	n.m.	34%	26%	34%	
Corporate foreign currency	28%	7%	0%	1%	21%	40%	40%	38%	24%	n.m.	13%	18%	13%	
Non-performing loans (€ m)	39	135	7	140	9	46	6	6	2	0	390	18	408	8.2%
Non-performing loans coverage	52%	60%	77%	59%	67%	69%	60%	78%	60%	100%	64%	84%	66%	
Cost of credit ⁽¹⁾ (bps)	91	33	30	14	34	128	n.m.	23	93	n.m.	36	n.m.	49	

Note: figures may not add up exactly due to rounding

(*) Consolidated on the basis of the countervalue of 30.9.23 figures at the exchange rate as at 31.12.23

(1) Net adjustments to loans/Net customer loans

Total exposure⁽¹⁾ by main countries

€m

		LOANS			
	AC	FVTOCI	FVTPL ⁽²⁾	Total ⁽³⁾	LUANS
EU Countries	45,591	45,145	781	91,517	390,748
Austria	674	1,109	39	1,822	504
Belgium	3,239	3,464	102	6,805	1,402
Bulgaria					10
Croatia	280	545	51	876	8,608
Cyprus			2	2	71
Czech Republic	140	38		178	1,161
Denmark	24	94	5	123	182
Estonia					2
Finland	278	280		558	176
France	7,185	5,901	-262	12,824	6,422
Germany	507	2,473	564	3,544	4,554
Greece	32		61	93	947
Hungary	605	1,498	39	2,142	4,403
Ireland	1,003	1,529	410	2,942	597
Italy	22,634	13,320	-1,482	34,472	328,565
Latvia	ŕ		,	,	16
Lithuania					2
Luxembourg	487	943	151	1,581	6,352
Malta				,	125
The Netherlands	1,047	1,211	199	2,457	2,063
Poland	278	108	6	392	773
Portugal	499	536	-7	1,028	562
Romania	64	353	4	421	896
Slovakia	107	872	11	990	15,181
Slovenia	1	194		195	2,320
Spain	6.464	10,355	877	17,696	4,448
Sweden	43	322	11	376	406
Albania	69	657	1	727	516
Egypt	138	1,087	-	1,225	2,379
Japan	85	2,263	7	2,355	455
Russia	4	10		14	1,399
Serbia	7	515		522	5,147
United Kingdom	602	719	109	1,430	14,820
U.S.A.	4,074	9,719	475	14,268	8,030
Other Countries	6,548	7,181	287	14,016	20,812
Total	57,118	67,296	1,660	126,074	444,306

Note: management accounts. Figures may not add up exactly due to rounding

(1) Exposure to sovereign risks (central and local governments), banks and other customers. Book Value of Debt Securities and Net Loans as at 31.12.23

(2) Taking into account cash short positions

(3) The total of debt securities from Insurance business (excluding securities in which money is collected through insurance policies where the total risk is retained by the insured) amounts to €74,416m (of which €51,490m in Italy)



Exposure to sovereign risks⁽¹⁾ by main countries

€m

		DEBT SEC	URITIES			
		Banking E	Business		LOANS	
	AC	FVTOCI	FVTPL ⁽²⁾	Total ⁽³⁾		
EU Countries	35,748	31,896	-2,279	65,365	10,716	
Austria	616	834	9	1,459		
Belgium	3,225	3,284	87	6,596	391	
Bulgaria						
Croatia	170	545	51	766	1,419	
Cyprus						
Czech Republic						
Denmark						
Estonia						
Finland	254	190		444		
France	6,656	3,145	-577	9,224	2	
Germany	49	1,250	388	1,687		
Greece						
Hungary	384	1,443	39	1,866	216	Banking business government bond
Ireland	335	48	20	403		
						duration: 6y
Italy	16,241	9,068	-2,809	22,500	8,170	Adjusted duration due to hedging: 0.8
Latvia					16	
Lithuania						
Luxembourg	312	540	30	882		
Malta						
The Netherlands	828	79	68	975		
Poland	26	65	6	97		
Portugal	386	361	-29	718	74	
Romania	64	353		417	3	
Slovakia	107	747	11	865	171	
Slovenia	1	187		188	180	
Spain	6,094	9,757	427	16,278	74	
Sweden						
Albania	69	657	1	727		
Egypt	138	1,087		1,225	711	
Japan		1,783		1,783		
Russia	1	10		10		
Serbia	7	515		522	347	
United Kingdom	1	230	-2	228		
U.S.A.	3,332	8,185	330	11,847		
Other Countries	2,477	4,181	194	6,852	4,414	
Total	41,771	48,544	-1,756	88,559	16,188	

Note: management accounts. Figures may not add up exactly due to rounding

(1) Exposure to central and local governments. Book Value of Debt Securities and Net Loans as at 31.12.23

(2) Taking into account cash short positions

(3) The total of debt securities from Insurance business (excluding securities in which money is collected through insurance policies where the total risk is retained by the insured) amounts to €56,451m (of which €48,756m in Italy). The total of FVTOCI reserves (net of tax and allocation to insurance products under management) amounts to -€1,839m (of which -€597m in Italy)



Exposure to banks by main countries⁽¹⁾

€m

		LOANS			
	AC	FVTOCI	FVTPL ⁽²⁾	Total ⁽³⁾	LUANS
EU Countries	1,892	8,078	1,889	11,859	17,041
Austria	48	263	30	341	190
Belgium	4	163	15	182	119
Bulgaria					
Croatia					50
Cyprus			2	2	
Czech Republic		38		38	
Denmark	24	33	2	59	21
Estonia					
Finland	21	49		70	11
France	323	1,797	226	2,346	3,469
Germany	288	647	136	1,071	2,072
Greece			61	61	939
Hungary	157	55		212	413
Ireland	60	10	22	92	221
Italy	684	3,178	820	4,682	7,945
Latvia					
Lithuania					
Luxembourg	92	288	104	484	21
Malta					94
The Netherlands	54	593	34	681	245
Poland		35		35	12
Portugal		138	9	147	450
Romania			4	4	89
Slovakia		125		125	
Slovenia		7		7	12
Spain	119	448	415	982	668
Sweden	18	211	9	238	
Albania			-		
Egypt					48
Japan	45	388		433	45
Russia					38
Serbia					29
United Kingdom	170	293	103	566	633
U.S.A.	150	549	117	816	647
Other Countries	96	2,268	46	2,410	2,319
Total	2,353	11,576	2,155	16,084	20,800

Note: management accounts. Figures may not add up exactly due to rounding

(1) Book Value of Debt Securities and Net Loans as at 31.12.23

(2) Taking into account cash short positions

(3) The total of debt securities from Insurance business (excluding securities in which money is collected through insurance policies where the total risk is retained by the insured) amounts to €10,162m (of which €1,375m in Italy)

Exposure to other customers by main countries⁽¹⁾

€m

		DEBT SE	CURITIES		
		LOANS			
	AC	FVTOCI	FVTPL ⁽²⁾	Total ⁽³⁾	
EU Countries	7,951	5,171	1,171	14,293	362,991
Austria	10	12		22	314
Belgium	10	17		27	892
Bulgaria					10
Croatia	110			110	7,139
Cyprus					71
Czech Republic	140			140	1,161
Denmark		61	3	64	161
Estonia					2
Finland	3	41		44	165
France	206	959	89	1,254	2,951
Germany	170	576	40	786	2,482
Greece	32			32	8
Hungary	64			64	3,774
Ireland	608	1,471	368	2,447	376
Italy	5,709	1,074	507	7,290	312,450
Latvia	,	,		,	,
Lithuania					2
Luxembourg	83	115	17	215	6,331
Malta					31
The Netherlands	165	539	97	801	1,818
Poland	252	8		260	761
Portugal	113	37	13	163	38
Romania					804
Slovakia					15,010
Slovenia					2,128
Spain	251	150	35	436	3,706
Sweden	25	111	2	138	406
Albania	-				516
Egypt					1,620
Japan	40	92	7	139	410
Russia	4			4	1,361
Serbia					4,771
United Kingdom	432	196	8	636	14,187
U.S.A.	592	985	28	1,605	7,383
Other Countries	3,975	732	47	4,754	14,079
Total	12,994	7,176	1,261	21,431	407,318

Note: management accounts. Figures may not add up exactly due to rounding

(1) Book Value of Debt Securities and Net Loans as at 31.12.23

(2) Taking into account cash short positions

(3) The total of debt securities from Insurance business (excluding securities in which money is collected through insurance policies where the total risk is retained by the insurance business (excluding securities in which €1,359m in Italy)



Disclaimer

"The manager responsible for preparing the company's financial reports, Fabrizio Dabbene, declares, pursuant to paragraph 2 of Article 154 bis of the Consolidated Law on Finance, that the accounting information contained in this presentation corresponds to the document results, books and accounting records".

* * *

This presentation includes certain forward looking statements, projections, objectives and estimates reflecting the current views of the management of the Company with respect to future events. Forward looking statements, projections, objectives, estimates and forecasts are generally identifiable by the use of the words "may," "will," "should," "plan," "expect," "anticipate," "estimate," "believe," "intend," "project," "goal" or "target" or the negative of these words or other variations on these words or comparable terminology. These forward-looking statements include, but are not limited to, all statements other than statements of historical facts, including, without limitation, those regarding the Company's future financial position and results of operations, strategy, plans, objectives, goals and targets and future developments in the markets where the Company participates or is seeking to participate.

Due to such uncertainties and risks, readers are cautioned not to place undue reliance on such forward-looking statements as a prediction of actual results. The Group's ability to achieve its projected objectives or results is dependent on many factors which are outside management's control. Actual results may differ materially from (and be more negative than) those projected or implied in the forward-looking statements. Such forward-looking information involves risks and uncertainties that could significantly affect expected results and is based on certain key assumptions.

All forward-looking statements included herein are based on information available to the Company as of the date hereof. The Company undertakes no obligation to update publicly or revise any forward-looking statement, whether as a result of new information, future events or otherwise, except as may be required by applicable law. All subsequent written and oral forward-looking statements attributable to the Company or persons acting on its behalf are expressly qualified in their entirety by these cautionary statements.