INTESA SANPAOLO



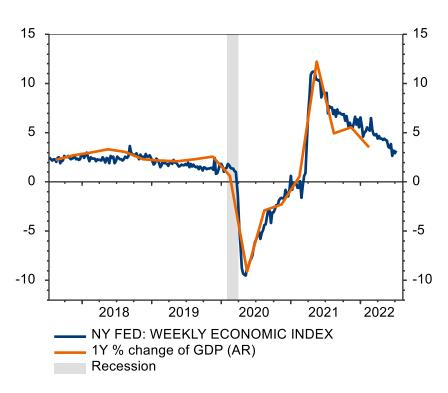
Giovanna Mossetti Intesa Sanpaolo – Research Department

July 2022

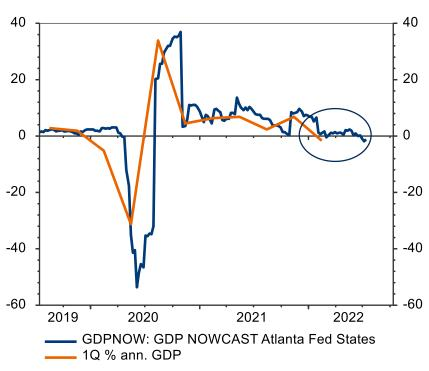


The slowdown is already underway: how deep and long will it be?

Growth is slowing



After a negative 1Q, GDP is flirting with another negative quarter



Source: NY Fed. BEA Source: BEA, ISM



What is a recession?

NBER Business Cycle Dating

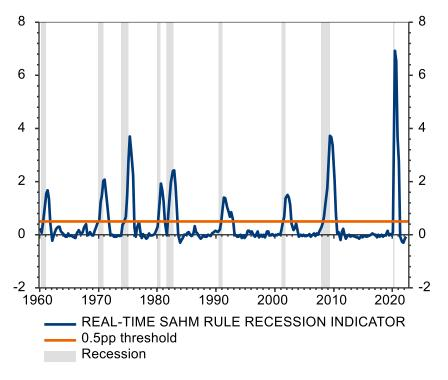
- The NBER's definition emphasizes that a recession involves a significant decline in economic activity that is spread across the economy and lasts more than a few months. In our interpretation of this definition, we treat the three criteria—depth, diffusion, and duration—as somewhat interchangeable. That is, while each criterion needs to be met individually to some degree, extreme conditions revealed by one criterion may partially offset weaker indications from another. For example, in the case of the February 2020 peak in economic activity, the committee concluded that the subsequent drop in activity had been so great and so widely diffused throughout the economy that, even if it proved to be quite brief, the downturn should be classified as a recession.
- Because a recession must influence the economy broadly and not be confined to one sector, the (Business Cycle dating) committee emphasizes economy-wide measures of economic activity. (...) These include real personal income less transfers, nonfarm payroll employment, employment as measured by the household survey, real personal consumption expenditures, wholesale-retail sales adjusted for price changes, and industrial production.
- There is no fixed rule about what measures contribute information to the process or how they are weighted in our decisions. In recent decades, the two measures we have put the most weight on are real personal income less transfers and nonfarm payroll employment.

Note: our bold. Source: NBER



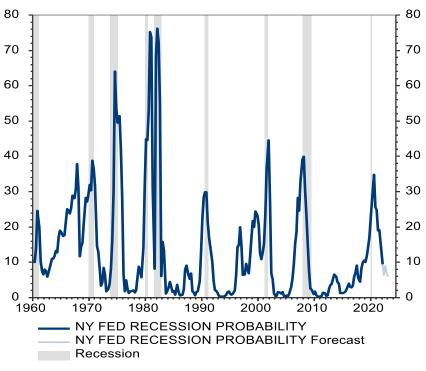
Is this a recession?

This is not (yet) a recession, but it could become one next year



Note: Sahm Recession Indicator signals the start of a recession when the three-month moving average of the national unemployment rate rises by 0.50 percentage points or more relative to its low during the previous 12 months. Source: St. Louis Fed.

It will take a lot more economic pain to push this economy into a recession



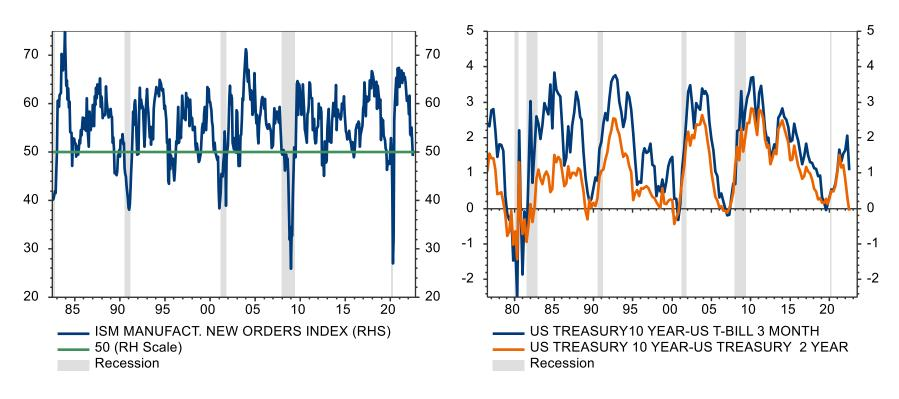
Note: forecast is probability 1 year ahead. Source: NY Fed



Recession indicators are flashing yellow

ISM manufacturing orders <50 are good (not perfect!) recession predictors: June new orders fell to 49.2

Yield curves in dangerous territory

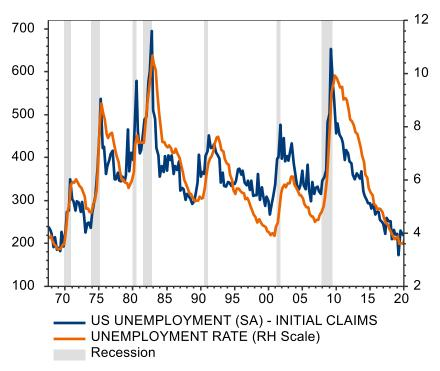


Source: ISM Source: Refinitiv-Datastream

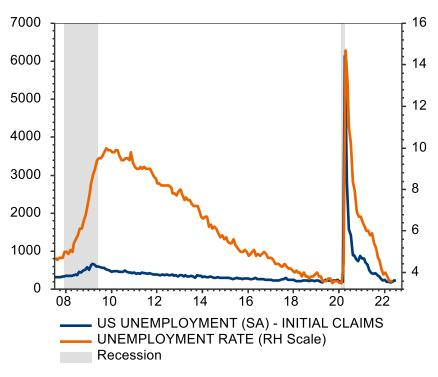


Jobless claims are the undisputed best recession predictors: here the light is still green





Jobless claims and unemployment rate: 2007-2022

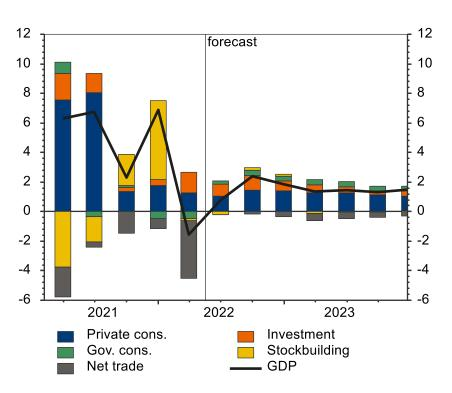


Source: BLS Source: BLS

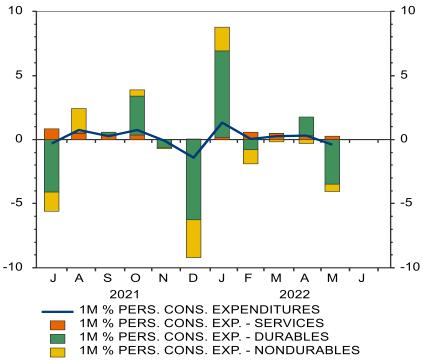


The slowdown is here, but incomes and employment are holding up

Consumption and investment have shifted gears



Consumption: durable goods volatility outweighs the recovery in services, in part due to vehicle shortages, in part due to demand normalization (less durable goods, more services)



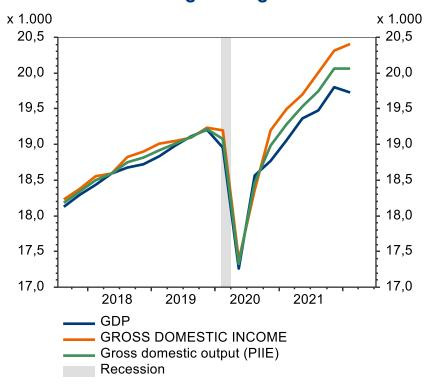
Source: BEA, Intesa Sanpaolo forecasts

Source: BEA



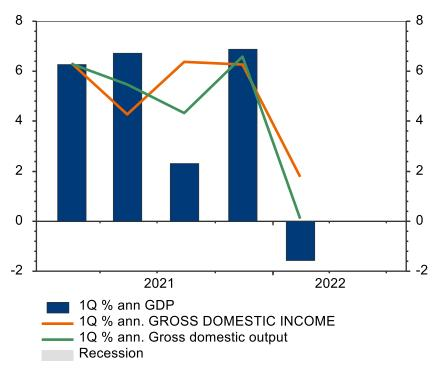
Maybe the current weakness is overstated, but the slowdown in undisputable

GDP has been running below gross domestic income since late 2020: something has to give



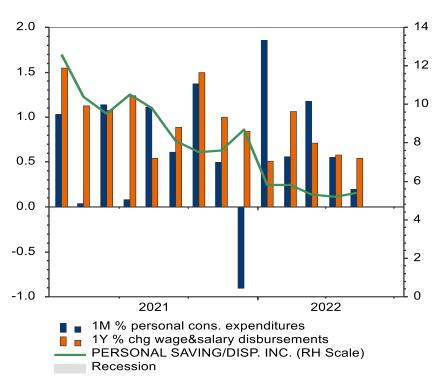
Source: BEA, PIIE Source: BEA, PIIE

If the discrepancy between GDP and GDI closes somewhere in the middle, as has happened in the past, 1Q growth would not be negative



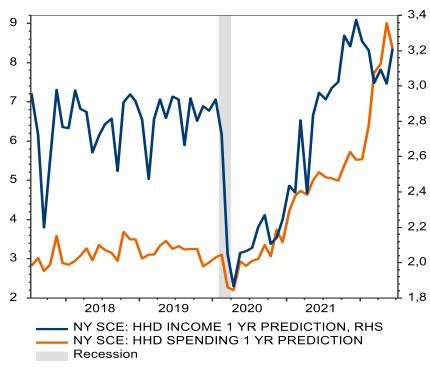
Higher income and pandemic savings have helped consumers cope with inflation...

Household spending financed by labor income and savings



Source: BEA

Survey of Consumer Expectations: households expect strong spending and income growth in the next 12 months

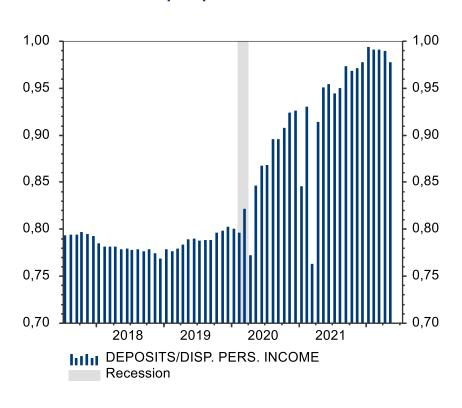


Source: NY Fed, data as of June 2022



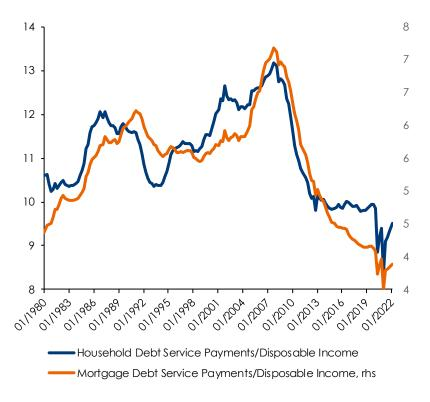
...and household finances are in good shape, at least for another couple of quarters

Households have accumulated deposits in excess of pre-pandemic levels and...



Source: Federal Reserve Board, BEA

...debt service payments as a percent of disposable income are at historic lows

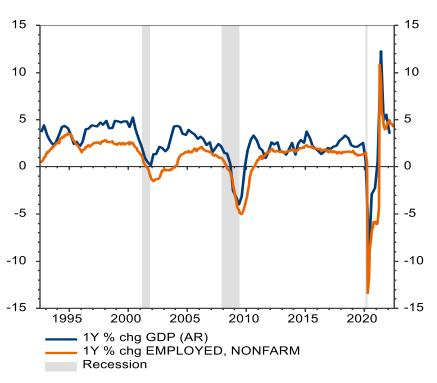


Source: FRED

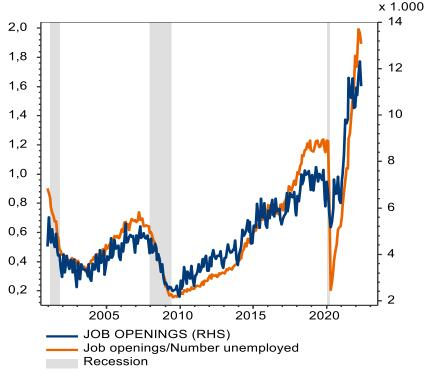


The labor market is still hot: record demand...

Employment still running strong



Excess demand for labor doesn't budge: in May, 11.3 mln job openings and 1.9 job openings/unemployed

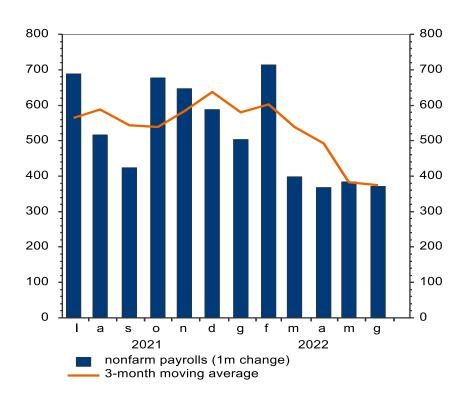


Source: BEA, BLS Source: BLS

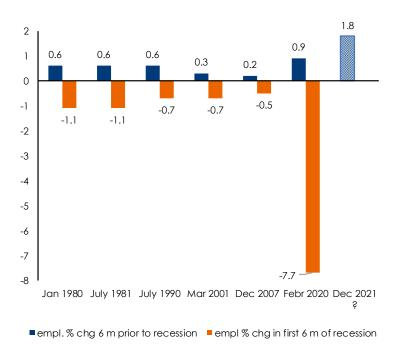


...with employment rolling faster than before any recession of the past 40 years...

Nonfarm payrolls rising at a brisk pace...



...faster than before the past five recessions: but downturns happen fast



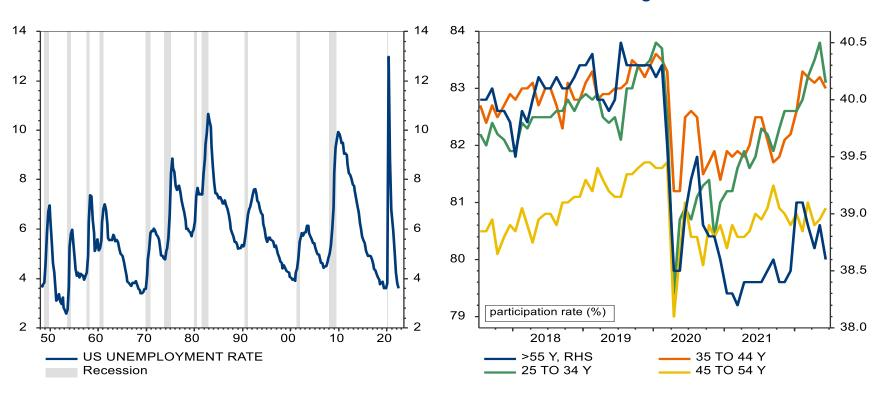
Source: BLS, NBER, PIIE

INTESA M SANPAOLO

...in the face of persistently contrained supply

The unemployment rate is a lagging cyclical indicator, but remains below the longer term level estimated by the Fed at 4%

Participation still 1.2 pp below pre-Covid level: around 10% of non-participating individuals are out of the labor force fearing Covid

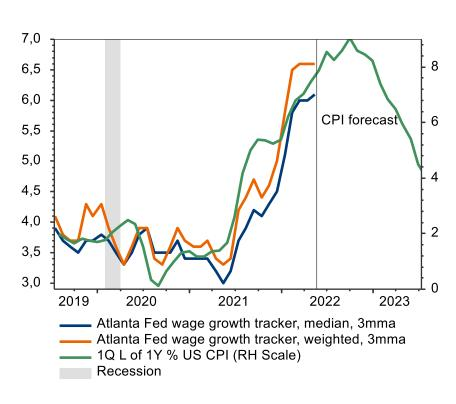


Source: BLS Source: BLS



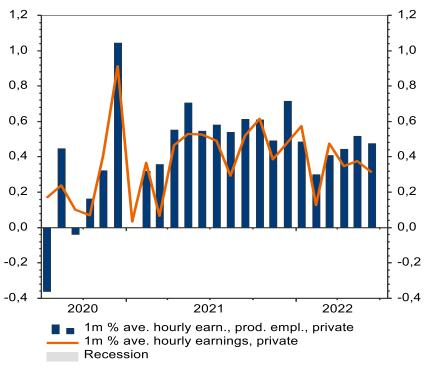
...pushing up wages

Wages are chasing prices



Source: BLS, Atlanta Fed, Intesa Sanpaolo forecasts

Average hourly earnings for lower paid employees are rising fast

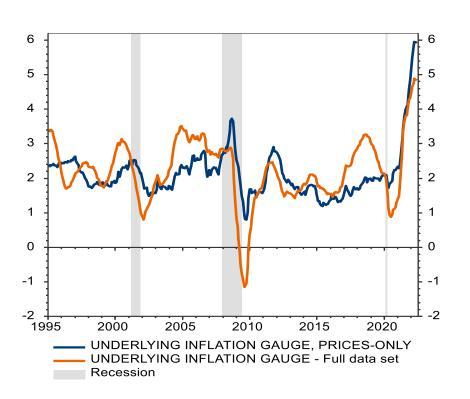


Source: BLS

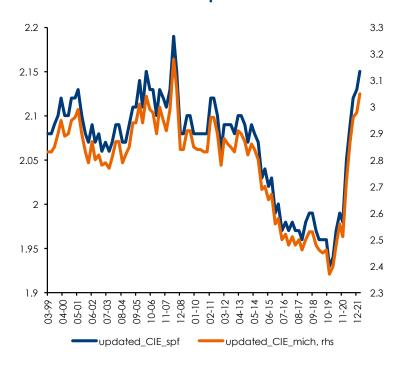


...in a vicious cycle that feeds back to inflation and inflation expectations

Underlying Inflation Gauge



Common inflation expectations index: the Fed is worried by the unanchoring of inflation expectations

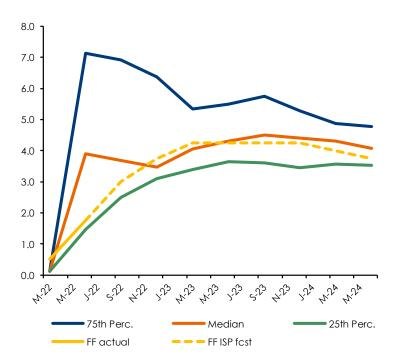


Source: NY Fed Source: Federal Reserve Board



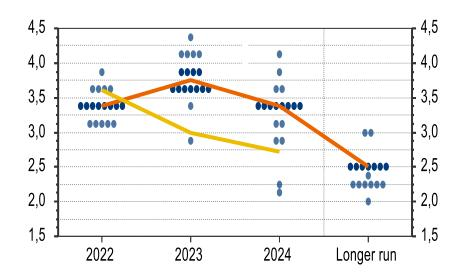
A tug of war between inflation and recession risks: stay tuned!

Everybody at the Fed agrees that monetary policy must enter into restricive territory and slow demand



Note: Chart shows fed funds rates estimated using 7 different monetary policy rules and forecasts for macro variables from 3 different forecasters (CBO, Survey of Professional Forecasters and Cleveland Fed. Source: Cleveland Fed.

The market bets recession risks will dominate soon, even if inflation doesn't have time to slow in a «compelling» way





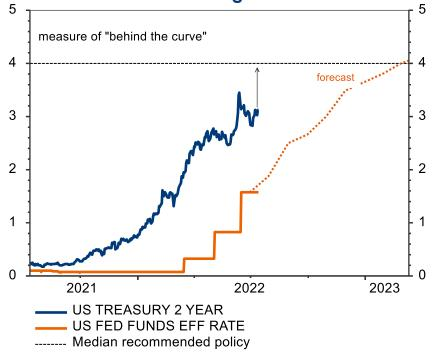
Source: Federal Reserve Board, Refinitiv Datastream



The Fed has chosen: inflation is its only compass now

"What we're looking for is compelling evidence that inflationary pressures are abating and that inflation is moving back down. And we'd like to see that in the form of a series of declining monthly inflation readings. That's what we're looking for. "(J. Powell, 15.06.2022)

The Fed is behind the curve and must run: the data keep driving the Fed's speed, increasing the chances for larger rate hike for longer



Source: Cleveland Fed, Refinitiv Datastream

Credibility and commitment matter for the outcome of monetary tightening

- Inflation is comparable to 1974 and 1983.
- The 1974 FOMC kept the policy rate relatively low in the face of rising inflation. The associated ex-post real interest rate was relatively low. Core PCE inflation was above 5.2% for nearly 10 years and the real economy was also volatile with multiple recessions.
- The 1983 FOMC had a different approach to monetary policy and kept the policy rate relatively high in the face of declining inflation. The associated ex-post real interest rate was relatively high. Core PCE inflation was below 5.2% for the next 10 years and the real economy also stabilized with no recession until 1990-91

Source: J. Bullard, St Louis Fed



Important Information

Analyst Certification and Other Important Disclosures

The analysts drafting this report state that the opinions, forecasts, and estimates contained herein are the result of independent and subjective evaluation of the data and information obtained and no part of their compensation has been, is, or will be directly or indirectly linked to the views expressed.

This research has been prepared by Intesa Sanpaolo S.p.A. and distributed by Intesa Sanpaolo SpA-London Branch (a member of the London Stock Exchange) and Intesa Sanpaolo IMI Securities Corp (a member of the NYSE and FINRA). Intesa Sanpaolo S.p.A. accepts full responsibility for the contents of this report. Please also note that Intesa Sanpaolo S.p.A. reserves the right to issue this document to its own clients. Intesa Sanpaolo S.p.A. is authorised by the Banca d'Italia and is regulated by the Financial Conduct Authority in the conduct of designated investment business in the UK and by the SEC for the conduct of US business.

Opinions and estimates in this research are as at the date of this material and are subject to change without notice to the recipient. Information and opinions have been obtained from sources believed to be reliable, but no representation or warranty is made as to their accuracy or correctness.

This report has been prepared solely for information purposes and is not intended as an offer or solicitation with respect to the purchase or sale of any financial products. It should not be regarded as a substitute for the exercise of the recipient's own judgement.

No Intesa Sanpaolo S.p.A. entity accepts any liability whatsoever for any direct, consequential or indirect loss arising from any use of material contained in this report.

This document may only be reproduced or published with the name of Intesa Sanpaolo S.p.A..

This document has been prepared and issued for, and thereof is intended for use by, Companies which have suitable knowledge of financial markets, which are exposed to the volatility of interest rates, exchange rates and commodity prices and which are capable of evaluating risks independently.

Therefore, such materials may not be suitable for all investors and recipients are urged to seek the advice of their relationship manager/independent financial advisor for any necessary explanation of the contents thereof.

Person and residents in the UK: this document is not for distribution in the United Kingdom to persons who would be defined as private customers under rules of the FCA.

US persons: this document is intended for distribution in the United States only to Major US Institutional Investors as defined in SEC Rule 15a-6. US Customers wishing to effect a transaction should do so only by contacting a representative at Intesa Sanpaolo IMI Securities Corp. in the US (see contact details below).

Intesa Sanpaolo S.p.A. issues and circulates research to Major Institutional Investors in the USA only through Intesa Sanpaolo IMI Securities Corp., 1 William Street, New York, NY 10004, USA, Tel: (1) 212 326 1199.

Inducements in relation to research

Pursuant to the provisions of Delegated Directive (EU) 2017/593, this document can be qualified as an acceptable minor non-monetary benefit as it is:

- macro-economic analysis or Fixed Income, Currencies and Commodities material made openly available to the general public on the Bank's website - Q&A on Investor Protection topics - ESMA 35-43-349, Question 8 & 9.

Method of distribution

This document is for the exclusive use of the recipient with whom it is shared by Intesa Sanpaolo and may not be reproduced, redistributed, directly or indirectly, to third parties or published, in whole or in part, for any reason, without prior consent expressed by Intesa Sanpaolo. The copyright and all other intellectual property rights on the data, information, opinions and assessments referred to in this information document are the exclusive domain of the Intesa Sanpaolo banking group, unless otherwise indicated. Such data, information, opinions and assessments cannot be the subject of further distribution or reproduction in any form and using any technique, even partially, except with express written consent by Intesa Sanpaolo.

Persons who receive this document are obliged to comply with the above indications



Valuation Methodology

Comments on macroeconomic data are prepared based on macroeconomic and market news and data available via information providers such as Bloomberg and Refinitiv-Datastream. Macroeconomic, exchange rates and interest rate forecasts are prepared by the Intesa Sanpaolo Research Department, using dedicated econometric models. Forecasts are obtained using analyses of historical statistical data series made available by the leading data providers and also on the basis of consensus data, taking account of appropriate connections between them.

Disclosure of potential conflicts of interest

Intesa Sanpaolo S.p.A. and the other companies belonging to the Intesa Sanpaolo Banking Group (jointly also the "Intesa Sanpaolo Banking Group") have adopted written guidelines "Organisational, management and control model" pursuant to Legislative Decree 8 June, 2001 no. 231 (available at the Intesa Sanpaolo website, webpage https://group.intesasanpaolo.com/en/governance/leg-decree-231-2001) setting forth practices and procedures, in accordance with applicable regulations by the competent Italian authorities and best international practice, including those known as Information Barriers, to restrict the flow of information, namely inside and/or confidential information, to prevent the misuse of such information and to prevent any conflicts of interest arising from the many activities of the Intesa Sanpaolo Banking Group which may adversely affect the interests of the customer in accordance with current regulations.

In particular, the description of the measures taken to manage interest and conflicts of interest – related to Articles 5 and 6 of the Commission Delegated Regulation (EU) 2016/958 of 9 March 2016 supplementing Regulation (EU) No. 596/2014 of the European Parliament and of the Council with regard to regulatory technical standards for the technical arrangements for objective presentation of investment recommendations or other information recommending or suggesting an investment strategy and for disclosure of particular interests or indications of conflicts of interest as subsequently amended and supplemented, the FINRA Rule 2241, as well as the FCA Conduct of Business Sourcebook rules COBS 12.4 - between the Intesa Sanpaolo Banking Group and issuers of financial instruments, and their group companies, and referred to in research products produced by analysts at Intesa Sanpaolo S.p.A. is available in the "Rules for Research" and in the extract of the "Corporate model on the management of inside information and conflicts of interest" published on the website of Intesa Sanpaolo S.p.A., webpage

https://group.intesasanpaolo.com/en/research/RegulatoryDisclosures. This documentation is available to the recipient of this research upon making a written request to the Compliance Department, Intesa San Paolo S.p.A., Via Hoepli, 10 – 20121 Milan – Italy.

Furthermore, in accordance with the aforesaid regulations, the disclosures of the Intesa Sanpaolo Banking Group's interests and conflicts of interest are available through webpage https://group.intesasanpaolo.com/en/research/RegulatoryDisclosures/archive-of-intesa-sanpaolo-group-s-conflicts-of-interest-. The conflicts of interest published on the internet site are updated to at least the day before the publishing date of this report. We highlight that disclosures are also available to the recipient of this report upon making a written request to Intesa Sanpaolo S.p.A. – Macroeconomic Analysis, Via Romagnosi, 5 - 20121 Milan - Italy.

Intesa Sanpaolo acts as market maker in the wholesale markets for the government securities of the main European countries and also acts as Government Bond Specialist, or in comparable roles, for the government securities issued by the Republic of Italy, by the Federal Republic of

Germany, by the Hellenic Republic, by the European Stability Mechanism and by the European Financial Stability Facility.

Report prepared by:

Giovanna Mossetti, Research Department, Intesa Sanpaolo

